COONAMBLE SHIRE C©UNCIL

ANNEXURES

Ordinary Council Meeting Under Separate Cover Wednesday, 11 December 2024

Table of Contents

10.2	Council Resol	utions/Actions Update	
	Annexure 1	Resolutions Update book	1
10.5	Presentation of June 2024	of Financial Statements and Audit Reports for the year ended 30	
	Annexure 1	2023-2024 Annual Financial Statements	3
10.6	Annual Code	of Conduct Complaints Statistics	
	Annexure 1	Code of Conduct Complaints Statistics Report 2023-24 182	1
10.7	Annual Repor	t	
	Annexure 1	2023-2024 Coonamble Shire Annual Report	5
10.10	Planning Prop	osals to Rezone Council Owned Land	
	Annexure 1	Planning Proposal PP001/2024 Coonamble Artesian Bore Bath Project	7
	Annexure 2	Planning Proposal PP002/2024 Industrial Land	5

MEETING

RESULTING ACTIONS

Meeting Date	ltem Number	Subject	Resolution	Target Date	Responsible Officer.	Comments	Status
13/12/20 23	10.19	Tooraweenah Road Upgrade - Monthly Status Update	RESOLUTION 2023/158	27/12/2023	Kerr, Kylie		
			Moved: Cr Terence Lees Seconded: Deputy Mayor Bill Fisher				
			1. That the report be received and noted.				
			2. That Council write to the Federal Minister for Transport regarding additional funding to complete the Tooraweenah Road project and to discuss issues surrounding the Inland Rail project.				
			<u>In Favour:</u> Crs Tim Horan, Bill Fisher, Pat Cullen, Barbara Deans, Terence Lees and Brian Sommerville				
			Against: Nil CARRIED 6/0				

13/03/20	10.1	Sons of the Soil redevelopment		27/03/2024	Gallagher,	
24	10.1	- disposal of internal assets and	RESOLUTION 2024/36	27/03/2024	Paul	
24		process for			rau	
		development/demolishion	Moved: Cr Pat Cullen			
		development/demonshion	Seconded: Cr Barbara Deans			
			That Council;			
			1. a) Hold a			
			community			
			auction of all the			
			contents with the			
			proceeds being			
			dispersed to			
			community			
			groups via a			
			donation or a			
			community			
			project.			
			o Offer the			
			white goods			
			(fridge and			
			freezers) to			
			sporting			
			groups			
			within the			
			LGA. This			
			may also			
			include the			
			kitchen			
			cutlery,			
			crockery			
			and glasses.			
			o Offer the			
			bed frames,			
			-			
			cupboard,	I		

and dressers to a local charity for disburseme nt to nt to those that may require assistance with furniture. This may also include the plates and cutlery. 2.
2. Receive and note the information on the development process.
3. Receive a further report on the demolition, partial demolition, or retention of the building costs once the RFQ has closed.
4. Council advise the OLG on the progress of the development of the SOTS.
5. That council continues to

Page 3 of 54

			endeavour to keep the façade of the building. In Favour: Crs Tim Horan, Adam Cohen, Bill Fisher, Pat Cullen, Barbara Deans, Terence Lees and Brian Sommerville Against: Nil CARRIED 7/0			
19/06/20 24	10.6	Audit, Risk and Improvement Committee Update	RESOLUTION 2024/123	03/07/2024	Maundrell, Jenni	
			Moved: Cr Terence Lees Seconded: Deputy Mayor Adam Cohen			
			That Council:			
			1. Receive and notes the information contained in the Audit, Risk and Improvement Committee update report.			
			2. Appoints two independent members of the Coonamble Shire Council Audit, Risk and Improvement Committee, being:			

Page 4 of 54

			 (a) Dr Meredith Caelli, and (b) Mr. Sam Helweh 3. Adopts the draft Terms of Reference for the Audit, Risk and Improvement Committee. In Favour: Crs Tim Horan, Adam Cohen, Bill Fisher, Terence Lees and Brian Sommerville Against: Nil 			
			CARRIED 3/0			
19/06/20 24	10.10	Amendments to the Privacy and Personal Information Protection	RESOLUTION 2024/127	03/07/2024	Maundrell, Jenni	
		Act	Moved: Deputy Mayor Adam Cohen Seconded: Cr Terence Lees			
			That:			
			1. Council receives and notes the information contained in the report on amendments to the Privacy and Personal Information Protection Act 1998.			

Page 5 of 54

2. Council places the draft
Privacy Management
Plan and the draft Data
Breach Policy, as
attached to the report,
on public exhibition for
a period of 28 days for
the purpose of inviting
submissions from the
community.
3. Council receives a
further report, together
with all submissions
received at the
conclusion of the
public exhibition
period, for the purpose of further consideration
and adoption of the
draft Privacy
Management Plan and
draft Data Breach
Policy.
4. In the event that no submissions being
received within the
prescribed exhibition
period, Council
formally adopts the
draft Privacy
Management Plan and
the draft Data Breach
Policy without any

Page 6 of 54

		changes as policies of Council.In Favour:Crs Tim Horan, Adam Cohen, Bill Fisher, Terence Lees and Brian SommervilleAgainst:NilCARRIED 5/0			
19/06/20 24	EPA Waste Levy	RESOLUTION 2024/136 Moved: Deputy Mayor Bill Fisher Seconded: Cr Terence Lees That Council: (i) Note the Minister's response. (ii) Provide a copy of the Minister's response to NetWaste. (iii) Maintain opposition to the introduction of an EPA Waste Levy for	03/07/2024	Perram, Phillip	

Page 7 of 54

				Coonamble Shire Council as well along with other NetWaste Councils.			
				In Favour: Crs Tim Horan, Adam Cohen, Bill Fisher, Terence Lees and Brian Sommerville			
				<u>Against:</u> Nil			
				CARRIED 5/0			
19/06/20 24	10.24	Applications for Assistance Under	Financial Council's	RESOLUTION 2024/141	03/07/2024	Tatton, Deborah	
		Donations Policy		Moved: Deputy Mayor Bill Fisher Seconded: Cr Terence Lees			
				1. That Council receives and notes the information contained within this report.			
				2. That Council provides the following financial assistance from the Unallocated Donation vote.			
				a. Gulargambone Tennis Club \$1,350.00			

Page 8 of 54

b. Coonamble Netball Club	
\$3,000.00	
c. Coonamble Junior Rugby Club \$5,500.00	
d. Coonamble District Education Foundation \$1,640.00	
e. Coonamble Royal Far West, (inclusive of the waiving of the Pavilion hire fees)	
\$2,500.00	
f.St Brigid's Catholic School \$ 510.00	
g. DV Collective - Coonamble \$1000.00	
h. Meals on Wheels - Coonamble \$1000.00	
<u>In Favour:</u> Crs Tim Horan, Adam Cohen, Bill Fisher, Terence Lees and Brian Sommerville	

Page 9 of 54

			Against: Nil			
			CARRIED 5/0			
10/07/20 24	9.1	Minutes of the Traffic Committee	RESOLUTION 2024/157	24/07/2024	Kerr, Kylie	
			Moved: Cr Terence Lees Seconded: Cr Barbara Deans			
			That the report of the Local Traffic Committee and the recommendations from the minutes of the Meeting held on 26 June 2024 be adopted.			
			<u>In Favour:</u> Crs Tim Horan, Bill Fisher, Pat Cullen, Barbara Deans, Terence Lees and Brian Sommerville			
			<u>Against:</u> Nil			
			CARRIED 6/0			
10/07/20 24	10.5	INQUIRY INTO THE ABILITY OF LOCAL GOVERNMENT TO FUND INFRASTRUCTURE AND SERVICE	RESOLUTION 2024/162 Moved: Deputy Mayor Bill Fisher Seconded: Cr Pat Cullen That Council receive and note the information.	24/07/2024	Gallagher, Paul	

Page 10 of 54

			In Favour:Crs Tim Horan, Bill Fisher, Pat Cullen, Barbara Deans, Terence Lees and Brian SommervilleAgainst:NilCARRIED 6/0			
10/07/20 24	10.8	Corporate Governance Progress Report	RESOLUTION 2024/165	24/07/2024	Maundrell, Jenni	
			Moved: Cr Barbara Deans Seconded: Cr Terence Lees			
			That Council receive and note the Corporate Governance Progress Report.			
			<u>In Favour:</u> Crs Tim Horan, Bill Fisher, Pat Cullen, Barbara Deans, Terence Lees and Brian Sommerville			
			Against: Nil			
			CARRIED 6/0			
10/07/20 24	10.9	Local Government Elections 2024 Update	RESOLUTION 2024/166	24/07/2024	Maundrell, Jenni	
			Moved: Cr Pat Cullen			

Page 11 of 54

			Seconded:	Cr Barbara Deans			
			informatior	ncil notes the contained in the rnment Elections e report.			
			<u>In Favour:</u>	Crs Tim Horan, Bill Fisher, Pat Cullen, Barbara Deans, Terence Lees and Brian Sommerville			
			<u>Against:</u>	Nil			
				CARRIED 6/0			
10/07/20 24	10.12	Coonamble Waste Report June 2024	RESOLUTIO	ON 2024/169	24/07/2024	Whitehead, Janelle	
			Moved: Seconded: Sommerville				
				onthly report on vities be received			
			<u>In Favour:</u>	Crs Tim Horan, Bill Fisher, Pat Cullen, Barbara Deans, Terence Lees and Brian Sommerville			
			<u>Against:</u>	Nil			
				CARRIED 6/0			

Page 12 of 54

Page 13 of 54

10/07/20	10.15	Tooraweenah Road Upgrade -		24/07/2024	Kerr, Kylie	
24		Monthly Status Update	RESOLUTION 2024/172	, .,,,		
			Moved: Cr Barbara Deans Seconded: Cr Terence Lees			
			That the report be received and noted.			
			<u>In Favour:</u> Crs Tim Horan, Bill Fisher, Pat Cullen, Barbara Deans, Terence Lees and Brian Sommerville			
			<u>Against:</u> Nil			
			CARRIED 6/0			
14/08/20 24	8.1	Mayoral Minute	RESOLUTION 2024/191	28/08/2024	Horan, Tim	
			Moved: Mayor Tim Horan Seconded: Cr Pat Cullen			
			1. That the report be received and noted.			
			2. As the pool table has some value, Council delegate authority to the General Manager to dispose of the table by way of expressions of interest.			
			<u>In Favour:</u> Crs Tim Horan, Adam Cohen, Bill Fisher, Pat			

Page 14 of 54

			Cullen, Terence Lees and Brian Sommerville <u>Against:</u> Nil CARRIED 6/0			
14/08/20 24	10.1	Correspondence	RESOLUTION 2024/192 Moved: Cr Pat Cullen Seconded: Cr Terence Lees That the report be received and noted. In Favour: Crs Tim Horan, Adam Cohen, Bill Fisher, Pat Cullen, Terence Lees and Brian Sommerville Against: Nil CARRIED 6/0	28/08/2024	Colwell, Marina	
14/08/20 24	10.2	Council Resolutions/Actions Update	RESOLUTION 2024/193 Moved: Cr Terence Lees Seconded: Deputy Mayor Bill Fisher That Council notes the Council Resolution status (Annexure 1).	28/08/2024	Colwell, Marina	

Page 15 of 54

			In Favour:Crs Tim Horan, Adam Cohen, Bill Fisher,Fisher,Pat Cullen, Terence Lees and Brian SommervilleAgainst:NilCARRIED 6/0		
14/08/20 24	10.4	Corporate Governance Progress Report	RESOLUTION 2024/195Moved:Deputy Mayor BillFisherSeconded: Deputy MayorAdam CohenThat Council receive andThat Council receive andnote the CorporateGovernanceProgressReport.In Favour:In Favour:Crs Tim Horan,Adam Cohen, BillFisher,PatePate	Maundrell, Jenni	
			Cullen, Terence Lees and Brian Sommerville <u>Against:</u> Nil CARRIED 6/0		

Page 16 of 54

14/08/20 24	10.5	Privacy Management Plan for adoption	Fisher Seconded: Ci That Council	N 2024/196 eputy Mayor Bill r Terence Lees adopts the draft agement Plan.	28/08/2024	Maundrell, Jenni	
			/ F (Crs Tim Horan, Adam Cohen, Bill Fisher, Pat Cullen, Terence Lees and Brian Sommerville			
			<u>Against:</u> N	Nil			
				CARRIED 6/0			
4.4./00./00	40.40				20/00/2024		
14/08/20 24	10.12	Waste Operations Report July 2024	RESOLUTION	N 2024/203	28/08/2024	Whitehead, Janelle	
			Fisher	eputy Mayor Bill r Terence Lees			
				nthly report on ties be received			
			/ F (Crs Tim Horan, Adam Cohen, Bill Fisher, Pat Cullen, Terence Lees and Brian Sommerville			

Page 17 of 54

			<u>Against:</u> Nil				
			CARRIED 6/0				
14/08/20 24	10.13	Gulargambone Sewage Treatment Plant Laboratory Building - Request for Budget transfer	RESOLUTION 2024/204 Moved: Cr Terence Lees Seconded: Deputy Mayor Bill Fisher That Council approve the transfer of \$90,000.00 from the Gulargambone Sewer Mains Relining budget of \$300,000.00 to create a budget for the installation of a Laboratory Building and a dual tank pressure pump system at the Gulargambone sewage treatment plant to meet EPA licence and legislative requirements for sewage treatment. In Favour: Crs Tim Horan, Adam Cohen, Bill Fisher, Pat Cullen, Terence Lees and Brian Sommerville	28/08/2024	Wark, Tim	27 Nov 2024 4:06pm Wark, Tim Budget allocation has been created and works commenced.	
			Against: Nil CARRIED 6/0				

Page 18 of 54

11/09/20	8.1	Mayoral Minute		25/09/2024	Horan, Tim	
24		,	RESOLUTION 2024/214		,	
			Moved: Mayor Tim Horan Seconded: Cr Barbara Deans			
			That the report be received and noted.			
			In Favour: Crs Tim Horan, Bill Fisher, Pat Cullen, Barbara Deans, Terence Lees and Brian Sommerville			
			<u>Against:</u> Nil			
			CARRIED 6/0			
11/09/20	10.3	October 2024 Extraordinary		25/09/2024	Colwell,	
24	10.5	Meeting	RESOLUTION 2024/216	25/09/2024	Marina	
			Moved: Deputy Mayor Bill Fisher Seconded: Cr Barbara Deans			
			1. That Council notes the information contained in the report.			
			2. That Council hold an Extraordinary Council Meeting on Thursday 3 October 2024 at 3.00pm for the election of Mayor, Deputy Mayor, Committee delegates			

Page 19 of 54

			and the setting of the 2024/2025 meeting dates.			
			<u>In Favour:</u> Crs Tim Horan, Bill Fisher, Pat Cullen, Barbara Deans, Terence Lees and Brian Sommerville			
			<u>Against:</u> Nil			
			CARRIED 6/0			
9/10/202 4	10.1	Oath or Affirmation of Office by Councillors	RESOLUTION 2024/219	23/10/2024	Colwell, Marina	
			Moved: Cr Margaret Garnsey Seconded: Cr Paul Fisher			
			1. That each Councillor takes an oath or makes an affirmation of office in the prescribed format commensurate with the provisions of Section 233A of the Local Government Act 1993 (as amended) as the first item of business.			
			2. That each Councillor reads out loud the prescribed wording of the oath or affirmation of office in front of the General Manager and			

Page 20 of 54

signs a statement containing this oath or affirmation of office for Council's records.	
Cr Paul Wheelhouse read and signed the Oath of Office in front Council and the General Manager.	
Cr Steven Butler read and signed the Oath of Office in front Council and the General Manager.	
Cr Karen Churchill read and signed the Oath of Office in front Council and the General Manager.	
Cr Paul Fisher read and signed the Oath of Office in front Council and the General Manager.	
Cr Margaret Garnsey read and signed the Oath of Office in front Council and the General Manager.	
Cr Ahmad Karanouh read and signed the Affirmation of Office in front Council and the General Manager.	
Cr Phillipa Goldsmith read and signed the Affirmation of Office in front Council and the General Manager.	

Page 21 of 54

			Cr Daniel Keady read and signed the Oath of Office in front Council and the General Manager. Cr Adam Cohen read and signed the Oath of Office in front Council and the			
			General Manager.In Favour:CrsSteven Butler, Churchill, Adam Cohen, Paul Fisher, Margaret Garnsey, Ahmad Karanouh, Daniel Keady, Phillipa Goldsmith and Paul WheelhouseAgainst:NilCARRIED 9/0			
9/10/202 4	10.2	Election of Mayor and Deputy Mayor (Method of Voting)	 RESOLUTION 2024/220 Moved: Cr Phillipa Goldsmith Seconded: Cr Daniel Keady 1. That Council notes the contents of the report. 2. That Council appoints the General Manager as 	23/10/2024	Colwell, Marina	

Page 22 of 54

	Returning Officer to oversee the election of the Mayor and Deputy Mayor.	
3	3. That Council resolve the method of voting for Mayor and Deputy Mayor to be by secret ballot.	
4	4. That Council resolve the method of voting for Mayor and Deputy Mayor to be by ordinary ballot - by placing an "X" on the paper.	
5	5. That the General Manager and Director Corporate Services conducts the election of the Mayor and Deputy Mayor.	
6	6. That Council resolves to appoint Cr. Daniel Keady as Mayor.	
7	7. That Council resolves to appoint Cr. Steven Butler as Deputy Mayor.	
<u>Ir</u>	In Favour: Crs Steven Butler, Karen Churchill, Adam Cohen, Paul	

Page 23 of 54

		Fisher, Margaret Garnsey, Ahmad Karanouh, Daniel Keady, Phillipa Goldsmith and Paul Wheelhouse <u>Against:</u> Nil CARRIED 9/0			
9/10/202 10.3 4	Election of Mayor for the Mayoral Term Ending September 2026	 RESOLUTION 2024/223 Moved: Cr Karen Churchill Seconded: Cr Adam Cohen 1. That Council elects a Mayor for the Mayoral Term, noting that this term will end in September 2026. 2. That the General Manager advises Local Government NSW and the NSW Office of Local Government of the results of the Mayoral election. In Favour: Crs Steven Butler, Karen Churchill, Adam Cohen, Paul Fisher, Margaret Garnsey, Ahmad 	23/10/2024	Colwell, Marina	

Page 24 of 54

		Karanouh, Daniel Keady, Phillipa Goldsmith and Paul Wheelhouse <u>Against:</u> Nil CARRIED 9/0			
9/10/202 10.4 4	Election of a Deputy Mayor	RESOLUTION 2024/224Moved:Cr MargaretGarnseySeconded:Seconded:Cr Karen ChurchillThat Council elects a DeputyMayor for a one-year termnoting that this term will endin September 2025.In Favour:CrsCrsStevenButler,KarenChurchill,AdamCohen,PaulFisher,MargaretGarnsey,AhmadKaranouh,DanielKeady,PhillipaGoldsmithandPaulWheelhouse	23/10/2024	Colwell, Marina	

Page 25 of 54

9/10/202 4	10.5	Using Countbacks to fill Casual Vacancies	RESOLUTION 2024/225 Moved: Cr Karen Churchill	23/10/2024	Colwell, Marina	
			Seconded: Cr Steven Butler 1. That Council receive and			
			note the report to fill casual vacancies .			
			2. That Council resolves to exercise the option of using a countback to fill casual vacancies occurring in the first 18 months following the ordinary election.			
			3. That Council resolves to comply with the requirements of the NSW Electoral Office, being:			
			"That pursuant to section 291A(1)(b) of the <i>Local</i> <i>Government Act 1993</i> (the Act) Coonamble Shire Council declares			
			that casual vacancies occurring in the office of a councillor within 18 months after the last			
			ordinary election of councillors for the Council on 14 September 2024 are to be filled by a countback of votes cast			

Page 26 of 54

			at the election for the office in accordance with section 291A of the Act and directs the General Manager to notify the NSW Electoral Commissioner of the Council's decision within seven (7) days of the decision. In Favour: Crs Steven Butler, Karen Churchill, Adam Cohen, Paul Fisher, Margaret Garnsey, Ahmad Karanouh, Daniel Keady, Phillipa Goldsmith and Paul Wheelhouse Against: Nil CARRIED 9/0			
9/10/202 4	10.6	Fixing of Dates for Council Meetings for the 2024/2025	RESOLUTION 2024/226	23/10/2024	Colwell, Marina	
		Mayoral Term	Moved: Cr Karen Churchill Seconded: Cr Ahmad Karanouh			
			1. That Council resolve to fix the dates and times for the 2024 / 2025			

Page 27 of 54

Ordinary Meetings as
follows:
Date Location
Time
13/11/2024 Council
Chamber –
Admin Building 9.00 am.
11/12/2024 Council
Chamber – Admin
Building 9.00
am.
12/02/2025 Council
Chamber – Admin Building 9.00
am.
12/03/2025
Gulargambone
Memorial Hall
9.00 am. 09/04/2025 Council
09/04/2025 Council Chamber – Admin
Building 9.00
am.
15/05/2025 Council
Chamber – Admin
Building 9.00
am. 18/06/2025 Council
Chamber – Admin
Building 9.00
am.

Page 28 of 54

	09/07/2025 Council Chamber – Admin Building 9.00 am. 13/08/2025 Quambone Community Hall 9.00 am. 10/09/2025 Council Chamber – Admin Building 9.00 am.		
	2. That the General Manager communicates the dates and venues of Council Meetings for the November 2024 to September 2025 period to staff and arranges for the times, dates and venues of future meetings, as listed in paragraph one (1) above, to be advertised on Council's website and in Council's column in the Coonamble Times in accordance with Section 9 of the Local Government Act 1993.		
	<u>In Favour:</u> Crs Paul Fisher, Margaret Garnsey, Ahmad		

Page 29 of 54

			Karanouh, Daniel Keady, Phillipa Goldsmith and Paul Wheelhouse <u>Against:</u> Crs Steven Butler, Karen Churchill and Adam Cohen CARRIED 6/3			
9/10/202 4	10.7	Delegates to Committees	RESOLUTION 2024/227 Moved: Cr Ahmad Karanouh Seconded: Cr Phillipa Goldsmith 1. That Council receives and notes this report.	23/10/2024	Colwell, Marina	
			2. That Council nominates the following Councillors and staff as delegates to various committees for the term of this Council as follows: COMMITTEE General Manager's Recruitme and Selection Committee (As required)	-		

Page 30 of 54

General Manager's Performance Management Committee (Annually)	All Councillors	General Manager
Donations Committee	All Councillors	Director Corporate Services
Saleyards Management Committee (Twice per Year)	Cr Fisher / Cr Wheelhouse	Director Infrastructure/ Director Community, Planning, Development & Environment, Staff as required (Rangers)
Significant Development Proposals Committee (As required)	Mayor, Deputy Mayor, Cr Karanouh / Cr Goldsmith	General Manager, Director Infrastructure, Manager Economic Development & Growth
Youth Council	Mayor / Cr Cohen / Cr Churchill	Director Community, Planning, Development & Environment
Local Traffic Committee (Quarterly)	Local members representative. TfNSW representative NSW Police	General Manager/Director Infrastructure, Manager Roads
Bush Fire Management	Mayor / Cr Butler	Director Corporate Services
Local Emergency Management	Mayor (Observer only)	Director Infrastructure
Outback Arts	Mayor / Cr Goldsmith	Director Community, Planning, Development & Environment Manager Economic Development & Growth
Coonamble Together Partnership Group (Interagency)	Mayor / Cr Karanouh	Director Community, Planning, Development & Environment

					North Western Library Cooperative Castlereagh Macquarie Weeds County Council Chamber of Commerce		Cr Churcl	r / Garnsey nill (alternate)	Director Community, Planning, Developme & Environment Nil General Manager and Director Community, Planning, Developme & Environment,	l/or
									Manager Economic Development & Grow	rth
					Quambon	e Resources	Cr Garnse	у	Nil	
					In Favour:	Crs Steven Butler, Karen Churchill, Adam Cohen, Paul Fisher, Margaret Garnsey, Ahmad Karanouh, Daniel Keady, Phillipa Goldsmith and Paul Wheelhouse				
					<u>Against:</u>	Nil				
						CARRIED 9/0				
9/10/202 4	10.8	Returns Interest	Disclosing	Pecuniary	RESOLUTI	ON 2024/228	23/10/2024	Colwell, Marina		
					Moved: Goldsmith	Cr Phillipa				

Page 32 of 54

			Seconded: Cr Ahmad Karanouh That all newly elected Councillors provide completed primary disclosure of interest forms to the General Manager by the end of December 2024, for these returns to be publicly tabled at the February 2025 Council meeting. In Favour: Crs Steven Butler, Karen Churchill, Adam Cohen, Paul Fisher, Margaret Garnsey, Ahmad Karanouh, Daniel Keady, Phillipa Goldsmith and Paul Wheelhouse Against: Nil CARRIED 9/0			
9/10/202 4	10.10	Proposed Closure of Office - Christmas/New Year	RESOLUTION 2024/230	23/10/2024	Colwell, Marina	
			Moved: Cr Phillipa Goldsmith			
			Seconded: Cr Paul Fisher			

Page 33 of 54

1.That Council administrativ libraries, Set agency, th Information Exhibition Council de quarry from business on December 20 open on I January 2025	re office, rvice NSW e Visitor & Centre, pots and close of Friday 20 024 and re- Monday 6 5.	
annual festi closedown o covered b holiday	of leave for the ve period n days not y public provisions, anday 23, Friday 27, Tuesday 31 and	
Coher Fisher Garns	hill, Adam n, Paul r, Margaret sey, Ahmad ouh, Daniel /, Phillipa	

Page 34 of 54

			Paul Wheelhouse <u>Against:</u> Nil CARRIED 9/0			
9/10/202 4	10.11	Status of Investments - September 2024	RESOLUTION 2024/231 Moved: Cr Ahmad Karanouh Seconded: Cr Paul Fisher	23/10/2024	Tatton, Deborah	
			That Council receives and notes the list of investments from 1 September 2024 to 27 September 2024 and that these investments comply with section 625(2) of the <i>Local Government Act 1993</i> , Clause 212 of the Local Government (General) Regulation 2005 and Council's Investment Policy.			
			<u>In Favour:</u> Crs Steven Butler, Karen Churchill, Adam Cohen, Paul Fisher, Margaret Garnsey, Ahmad Karanouh, Daniel Keady, Phillipa Goldsmith and Paul Wheelhouse			

Page 35 of 54

		Against: Nil				
		CARRIED 9/0				
9/10/202 10.13 4	Applications for Financial Assistance Under Council's Donations Policy	RESOLUTION 2024/233 Moved: Cr Phillipa Goldsmith Seconded: Cr Adam Cohen 1. That Council receives and notes the information contained within applications for financial assistance report. 2. That Council provides the following financial assistance: (a) Coonamble/Cas tlereagh Landcare / Coonamble Neighbourhood Centre \$1,000.00 (b) Coonamble Amateur Theatre Society \$2,000.00 (c) Gulargambone Working Dogs	23/10/2024	Quarmby, Bruce	19 Nov 2024 4:57pm Quarmby, Bruce Donations provided, letters to be written to unsuccessful organisations	

Page 36 of 54

r	
	\$1,000.00
	(d) Coonamble Meals on Wheels
	\$2,500.00
	(e) Gulargambone Showground Trust
	\$1,500.00
	(f) Coonamble Cottage Industries
	\$2,000.00
	(g) Coonamble Golf Club \$1,000.00
	(h) Gulargambone Bowling Club \$1,000.00
	3. That Council resolves to request the Director Corporate Services to write to the unsuccessful applicants and advise them of the outcome of their requests.
	4. That the Applications for Financial Donation Policy be reviewed and

Page 37 of 54

			a report brought back to Council. <u>In Favour:</u> Crs Steven Butler, Karen Churchill, Adam Cohen, Paul Fisher, Margaret Garnsey, Ahmad Karanouh, Daniel Keady, Phillipa Goldsmith and Paul Wheelhouse <u>Against:</u> Nil CARRIED 9/0			
9/10/202 4	10.14	Coonamble Annual Show - Application for Public Holiday	 RESOLUTION 2024/234 Moved: Cr Ahmad Karanouh Seconded: Cr Steven Butler 1. That Council receives and notes the contents of this report. 2. That Council authorises the General Manager to make application to the Department of Premier & Cabinet for a full day public holiday for the whole Coonamble Shire Local Government Area 	23/10/2024	Colwell, Marina	

Page 38 of 54

			to be declared for the second day of the Coonamble Show in 2025, being Wednesday, 14 May 2025.			
			In Favour: Crs Steven Butler, Karen Churchill, Adam Cohen, Paul Fisher, Margaret Garnsey, Ahmad Karanouh, Daniel Keady, Phillipa Goldsmith and Paul Wheelhouse			
			<u>Against:</u> Nil			
			CARRIED 9/0			
9/10/202 4	10.17	Waste Operations Rep September 2024	RESOLUTION 2024/237	23/10/2024	Whitehead, Janelle	
			Moved: Cr Phillipa Goldsmith Seconded: Cr Paul Fisher			
			That the monthly report on waste activities be received and noted.			
			In Favour: Crs Steven Butler, Karen Churchill, Adam Cohen, Paul			

Page 39 of 54

			Fisher, Margaret Garnsey, Ahmad Karanouh, Daniel Keady, Phillipa Goldsmith and Paul Wheelhouse <u>Against:</u> Nil CARRIED 9/0			
9/10/202 4	10.19	Tooraweenah Road Upgrade - Monthly Status Update	RESOLUTION 2024/239 Moved: Cr Ahmad Karanouh	23/10/2024	Kerr, Kylie	
			Seconded: Cr Paul Fisher			
			1. That the report be received and noted on the progress of the Tooraweenah Road Upgrade Project.			
			That the General Manager write to the Federal Member Mark Coulton MP to request his support to gain further funding to complete the project.			
			<u>In Favour:</u> Crs Steven Butler, Karen Churchill, Adam Cohen, Paul Fisher, Margaret Garnsey, Ahmad Karanouh, Daniel			

Page 40 of 54

			Keady, Phillipa Goldsmith and Paul Wheelhouse <u>Against:</u> Nil CARRIED 9/0			
13/11/20 24	8.1	Mayoral Minute	RESOLUTION 2024/248 Moved: Mayor Daniel Keady Seconded: Cr Ahmad Seconded: Cr Ahmad Karanouh That the report be received and noted. In Favour: Crs Daniel Keady, Steven Butler, Karen Churchill, Adam Cohen, Paul Fisher, Margaret Goldsmith and Ahmad Karanouh Against: Nil CARRIED 8/0	27/11/2024	Keady, Daniel	

Page 41 of 54

13/11/20	10.1	Correspondence		27/11/2024	Colwell,
24			RESOLUTION 2024/249		Marina
			Moved: Deputy Mayor Steven Butler Seconded: Cr Paul Fisher		
			That the report be received and noted.		
			In Favour:CrsDanielKeady,StevenButler,KarenChurchill,AdamCohen,PaulFisher,MargaretGarnsey,PhillipaGoldsmithandAhmad KaranouhAgainst:NilCARRIED 8/0		
13/11/20	10.3	Minutes of Audit, Risk and		27/11/2024	Maundrell,
24		Improvement Committee Meeting - 2 October 2024	RESOLUTION 2024/251 Moved: Cr Ahmad Karanouh		Jenni
			Seconded: Cr Paul Fisher		
			That Council receives and notes the minutes of the Audit, Risk and Improvement Committee meeting held on Wednesday 2 October 2024.		
			In Favour: Crs Daniel Keady, Steven		

Page 42 of 54

			Butler, Karen Churchill, Adam Cohen, Paul Fisher, Margaret Garnsey, Phillipa Goldsmith and Ahmad Karanouh <u>Against:</u> Nil CARRIED 8/0			
13/11/20 24	10.4	Appointment to the Audit, Risk and Improvement Committee	RESOLUTION 2024/252 Moved: Cr Phillipa Goldsmith Seconded: Deputy Mayor Steven Butler	27/11/2024	Maundrell, Jenni	
			 That Council: Receives and notes the information contained in the 'Appointment to the Audit, Risk and Improvement Committee' report. Appoints Cr Goldsmith as a non-voting member of the Coonamble Shire Council Audit, Risk and Improvement Committee until the next ordinary election 			

Page 43 of 54

		of the council due in September 2028. In Favour: Crs Daniel Keady, Steven Butler, Karen Churchill, Adam Cohen, Paul Fisher, Margaret Garnsey, Phillipa Goldsmith and Ahmad Karanouh Against: Nil CARRIED 8/0			
13/11/20 10 24	Councillor Conduct and Meeting Practices Discussion Paper	RESOLUTION 2024/253 Moved: Cr Ahmad Karanouh Seconded: Seconded: Cr Margaret Garnsey That Council endorses the draft submission on the Office of Local Government Councillor Councillor Conduct and Meeting Practices discussion paper. In Favour: In Favour: Crs Daniel Keady, Steven Butler, Karen Churchill, Adam Cohen, Paul Fisher, Margaret	27/11/2024	Maundrell, Jenni	

Page 44 of 54

			Garnsey, Phillipa Goldsmith and Ahmad Karanouh <u>Against:</u> Nil CARRIED 8/0			
13/11/20 24	10.6	Code of Meeting Practice	RESOLUTION 2024/255	27/11/2024	Maundrell, Jenni	
			Moved: Deputy Mayor Steven Butler Seconded: Cr Phillipa Goldsmith			
			That members of the public wishing to speak at an ordinary council meeting must complete and submit a request form at least 24 hours in advance. The public forum will be held from 8:30 am to 9:00 am before the meeting, with each person allocated five (5) minutes to speak.			
			In Favour: Crs Daniel Keady, Steven Butler, Karen Churchill, Adam Cohen, Paul Fisher, Margaret Garnsey, Phillipa Goldsmith and Ahmad Karanouh			

Page 45 of 54

				Against: Nil			
				CARRIED 8/0			
13/11/20 24	10.7	Draft Councillor Interaction Policy	and Staff	RESOLUTION 2024/256	27/11/2024	Maundrell, Jenni	
				Moved: Cr Phillipa Goldsmith Seconded: Cr Paul Fisher			
				That Council:			
				1. Note the report on the draft Councillor and Staff Interaction Policy.			
				2. Endorses the draft Councillor and Staff Interaction Policy to go on public exhibition for at least a period of 28 days and provide members of the community at least 42 days in which to comment on the draft policy.			
				3. At the end of the public submission period:			
				(a) Receive a further report following the exhibition period including any submissions made on the draft			

Page 46 of 54

			Councillorand StaffPolicy, or(b)If no submissions arearereceived, formally adopt the CouncillorCouncillorand StaffInteraction Policy without any changes, noting that the new policy will supersede the Councillor Access to StaffIn Favour:CrsDaniel Keady, Duter, Butler, Garnsey, Phillipa GoldsmithAgainst:NilAgainst:Nil			
13/11/20 24	10.8	Councillors Expenses and Facilities Policy	RESOLUTION 2024/257 Moved: Cr Paul Fisher Seconded: Deputy Mayor Steven Butler	27/11/2024	Maundrell, Jenni	

Page 47 of 54

Th	nat Council:		
1.	. Receive and note the report on the Councillor Expenses and Facilities Policy.		
2.	Endorses the reviewed Councillor Expenses and Facilities Policy to go on public exhibition for a period of at least 28 days and provide members of the community at least 42 days in which to comment on the draft policy.		
3.	. Following the exhibition period:		
	a. Receive a further report including any submissions made on the Councillor Expenses and Facilities Policy, or		
	b. In the event that no submissions are received within the prescribed 42 days, Council formally adopts the Councillor Expenses and Facilities Policy		

Page 48 of 54

			without changes as a policy of Council.			
			<u>In Favour:</u> Crs Daniel Keady, Steven Butler, Karen Churchill, Adam Cohen, Paul Fisher, Margaret Garnsey, Phillipa Goldsmith and Ahmad Karanouh <u>Against:</u> Nil			
			CARRIED 8/0			
13/11/20	10.9	Rates and Charges Collections -		27/11/2024	Tatton,	
24		October 2024	RESOLUTION 2024/258		Deborah	
			Moved: Cr Ahmad Karanouh Seconded: Cr Margaret Garnsey			
			That Council receives and notes the information provided in the rates and charges collections report.			
			<u>In Favour:</u> Crs Daniel Keady, Steven Butler, Karen Churchill, Adam Cohen, Paul Fisher, Margaret Garnsey, Phillipa			

Page 49 of 54

			Goldsmith and Ahmad Karanouh <u>Against:</u> Nil CARRIED 8/0			
13/11/20 24	10.11	Status of Investments - October 2024	RESOLUTION 2024/260 Moved: Cr Paul Fisher Seconded: Cr Ahmad Karanouh	27/11/2024	Pawley, Imogen	
			That Council receives and notes the list of investments from 1 October 2024 to 29 October 2024 and that these investments comply with section 625(2) of the <i>Local</i> <i>Government</i> Act 1993, Clause 212 of the Local Government (General) Regulation 2005 and Council's Investment Policy.			
			In Favour: Crs Daniel Keady, Steven Butler, Karen Churchill, Adam Cohen, Paul Fisher, Margaret Garnsey, Phillipa Goldsmith and Ahmad Karanouh			
			<u>Against:</u> Nil			

Page 50 of 54

			CARRIED 8/0			
			CARRIED 0/0			
13/11/20 24	10.12	Waste Operations Report October 2024	RESOLUTION 2024/261	27/11/2024	Whitehead, Janelle	
			Moved: Cr Ahmad Karanouh Seconded: Cr Paul Fisher			
			That the monthly report on waste activities be received and noted.			
			In Favour: Crs Daniel Keady, Steven Butler, Karen Churchill, Adam Cohen, Paul Fisher, Margaret Garnsey, Phillipa Goldsmith and Ahmad Karanouh			
			<u>Against:</u> Nil			
			CARRIED 8/0			
13/11/20 24	10.13	Quarterly Budget Review - September 2024	RESOLUTION 2024/262	27/11/2024	Quarmby, Bruce	
			Moved: Cr Ahmad Karanouh Seconded: Deputy Mayor Steven Butler			
			1. That Council approves the variations to votes			

Page 51 of 54

 as listed in the budget review documents distributed under separate cover. 2. That Council notes, in the opinion of the Responsible Accounting Officer based on the information as presented in the September Budget review; that Council will be in a satisfactory financial position as at 30 June 2025. 3. That Council notes the classification and position of Council's estimated restricted (reserve) funds as at 30 September 2024.
In Favour: Crs Daniel Keady, Steven Butler, Karen Churchill, Adam Cohen, Paul Fisher, Margaret Garnsey, Phillipa Goldsmith and Ahmad Karanouh
Against: Nil CARRIED 8/0

Page 52 of 54

13/11/20 24 11.3	Notice of Motion - Heritage Study 2008-2010 (Cr Churchill)	 RESOLUTION 2024/268 Moved: Cr Karen Churchill Seconded: Cr Margaret Garnsey That: Engages a suitably qualified consultant in line with Council's procurement processes to review the Coonamble Shire Community Based Heritage Study 2008-2010 with the aim of amending the Local Environmental Plan to reflect the recommendations of a contemporary Heritage Study. Writes to the property owners regarding the recommended heritage status of their property based on the findings of the revised Heritage Study. Notes that owners of historic buildings of State significance have an option to register their property with the State. 	05/11/2025	Broe, Barry	28 Nov 2024 9:08am Broe, Barry - Target Date Revision Target date changed by Broe, Barry from 27 November 2024 to 05 November 2025 - This is subject to funding being allocated in the 25/26 budget	

	<u>In Favour:</u> Against:	Crs Daniel Keady, Steven Butler, Karen Churchill, Adam Cohen, Paul Fisher, Margaret Garnsey, Phillipa Goldsmith and Ahmad Karanouh Nil		
		CARRIED 8/0		

Page 54 of 54

ANNUAL FINANCIAL STATEMENTS for the year ended 30 June 2024



GENERAL PURPOSE FINANCIAL STATEMENTS for the year ended 30 June 2024



General Purpose Financial Statements for the year ended 30 June 2024

Contents	Page
1. Understanding Council's Financial Statements	3
2. Statement by Councillors and Management	4
3. Primary Financial Statements:	
Income Statement	5
Statement of Comprehensive Income	6
Statement of Financial Position	7
Statement of Changes in Equity	8
Statement of Cash Flows	9
4. Contents for the notes to the Financial Statements	10
5. Independent Auditor's Reports:	
On the Financial Statements (Sect 417 [2])	88
On the Financial Statements (Sect 417 [3])	91

Coonamble Shire Council | Page 2 of 96

General Purpose Financial Statements for the year ended 30 June 2024

Understanding Council's Financial Statements

Introduction

Each year NSW local governments are required to present audited financial statements to their council and community.

What you will find in the Statements

The financial statements set out the financial performance, financial position and cash flows of Council for the financial year ended 30 June 2024.

The format of the financial statements is standard across all NSW Councils and complies with both the accounting and reporting requirements of Australian Accounting Standards and requirements as set down by the Office of Local Government.

About the Councillor/Management Statement

The financial statements must be certified by senior staff as 'presenting fairly' the Council's financial results for the year and are required to be adopted by Council – ensuring both responsibility for and ownership of the financial statements.

About the Primary Financial Statements

The financial statements incorporate five "primary" financial statements:

1. The Income Statement

Summarises Council's financial performance for the year, listing all income and expenses. This statement also displays Council's original adopted budget to provide a comparison between what was projected and what actually occurred.

2. The Statement of Comprehensive Income

Primarily records changes in the fair value of Council's Infrastructure, property, plant and equipment.

3. The Statement of Financial Position

A 30 June snapshot of Council's financial position indicating its assets, liabilities and "net wealth".

4. The Statement of Changes in Equity

The overall change for the year (in dollars) of Council's "net wealth".

5. The Statement of Cash Flows

Indicates where Council's cash came from and where it was spent. This statement also displays Council's original adopted budget to provide a comparison between what was projected and what actually occurred.

About the Notes to the Financial Statements

The Notes to the Financial Statements provide greater detail and additional information on the five primary financial statements.

About the Auditor's Reports

Council's financial statements are required to be audited by the NSW Audit Office.

In NSW the auditor provides 2 audit reports:

- 1. an opinion on whether the financial statements present fairly the Council's financial performance and position, and
- 2. their observations on the conduct of the audit, including commentary on the Council's financial performance and financial position.

Who uses the Financial Statements?

The financial statements are publicly available documents and must be presented at a Council meeting between seven days and five weeks after the date of the audit report.

The public can make submissions to Council up to seven days subsequent to the public presentation of the financial statements.

Council is required to forward an audited set of financial statements to the Office of Local Government.

Coonamble Shire Council | Page 3 of 96

General Purpose Financial Statements for the year ended 30 June 2024

Statement by Councillors and Management

Statement by Councillors and Management made pursuant to Section 413 (2c) of the Local Government Act 1993 (NSW)

The attached general purpose financial statements have been prepared in accordance with:

- the Local Government Act 1993 and the regulations made thereunder,
- the Australian Accounting Standards and other pronouncements of the Australian Accounting Standards Board
- the Local Government Code of Accounting Practice and Financial Reporting.

To the best of our knowledge and belief, these statements:

- · present fairly the Council's operating result and financial position for the year
- accord with Council's accounting and other records.

We are not aware of any matter that would render these statements false or misleading in any way.

Signed in accordance with a resolution of Council made on 11 September 2024.

tember 2024

Paul Gallagher General/Manager 11 September 2024

Hacker

Bill Fisher Councillor 11 September 2024

Bruce Quarmby Responsible Accounting Officer 11 September 2024

Coonamble Shire Council | Page 1 of 1

Coonamble Shire Council | Page 4 of 96

Coonamble Shire Council | Income Statement | for the year ended 30 June 2024

Coonamble Shire Council

Income Statement

for the year ended 30 June 2024

Original unaudited budget 2024 \$ '000		Notes	Actual 2024 \$ '000	Actua 2023 \$ '000
 000		110100	÷ 000	φ σσα
	Income from continuing operations			
7,709	Rates and annual charges	B2-1	7,518	7,076
9,452	User charges and fees	B2-2	7,319	8,082
975	Other revenues	B2-3	1,097	998
13,888	Grants and contributions provided for operating purposes	B2-4	13,459	13,740
5,121	Grants and contributions provided for capital purposes	B2-4	8,904	3,242
1,329	Interest and investment income	B2-5	1,795	1,166
67	Other income	B2-6	82	83
_	Net gain from the disposal of assets	B4-1	835	133
38,541	Total income from continuing operations		41,009	34,520
	Expenses from continuing operations			
10.053	Employee benefits and on-costs	B3-1	9.528	8,144
14.248	Materials and services	B3-2	11,669	10,866
24	Borrowing costs	B3-3	25	28
	Depreciation, amortisation and impairment of non-financial			_
6,937	assets	B3-4	7,669	6,760
1,081	Other expenses	B3-5	1,029	1,038
32,343	Total expenses from continuing operations		29,920	26,836
6,198	Operating result from continuing operations		11,089	7,684
6,198	Net operating result for the year attributable to Co	ouncil	11,089	7,684

	Net operating result for the year before grants and contributions		
1,077	provided for capital purposes	2,185	4,442

The above Income Statement should be read in conjunction with the accompanying notes.

Coonamble Shire Council | Page 5 of 96

Coonamble Shire Council | Statement of Comprehensive Income | for the year ended 30 June 2024

Coonamble Shire Council

Statement of Comprehensive Income

for the year ended 30 June 2024

		2024	2023
	Notes	\$ '000	\$ '000
Net operating result for the year – from Income Statement		11,089	7,684
Other comprehensive income: Amounts which will not be reclassified subsequently to the operating result			
Gain (loss) on revaluation of infrastructure, property, plant and equipment Total items which will not be reclassified subsequently to the operating	C1-6	63,957	23,940
result		63,957	23,940
Total other comprehensive income for the year	_	63,957	23,940
Total comprehensive income for the year attributable to Council		75,046	31,624

The above Statement of Comprehensive Income should be read in conjunction with the accompanying notes.

Coonamble Shire Council | Page 6 of 96

Coonamble Shire Council | Statement of Financial Position | as at 30 June 2024

Coonamble Shire Council

Statement of Financial Position

as at 30 June 2024

	Notes	2024 \$ '000	2023 \$ '000
ASSETS			
Current assets			
Cash and cash equivalents	C1-1	9,713	6,538
Investments	C1-1 C1-2	19,750	31,250
Receivables	C1-4	14,458	11,477
Inventories	C1-5	1,809	1,529
Other	010	361	227
Total current assets		46,091	51,021
Non-current assets			
Receivables	C1-4	504	405
Infrastructure, property, plant and equipment (IPPE)		501	465
Right of use assets	C1-6 C2-1	424,308 27	342,707 64
Investments accounted for using the equity method	D2-2	102	88
Total non-current assets	D2-2		
Total non-current assets		424,938	343,324
Total assets		471,029	394,345
LIABILITIES			
Current liabilities			
Pavables	C3-1	3,568	2,787
Income received in advance	C3-1	359	397
Contract liabilities	C3-2	8,404	8,081
Lease liabilities	C2-1	29	37
Borrowings	C3-3	49	46
Employee benefit provisions	C3-4	1,911	1,514
Total current liabilities		14,320	12,862
Non-current liabilities			
Lease liabilities	C2-1	_	29
Borrowings	C3-3	354	403
Employee benefit provisions	C3-4	105	77
Provisions	C3-5	779	549
Total non-current liabilities		1,238	1,058
Total liabilities		15,558	13,920
Net assets		455,471	380,425
EQUITY			
Accumulated surplus		207 007	106 000
IPPE revaluation reserve	04.4	207,927	196,838
	C4-1	247,544	183,587
Council equity interest		455,471	380,425
Total equity		455,471	380,425

The above Statement of Financial Position should be read in conjunction with the accompanying notes.

Coonamble Shire Council | Page 7 of 96

Coonamble Shire Council | Statement of Changes in Equity | for the year ended 30 June 2024

Coonamble Shire Council

Statement of Changes in Equity for the year ended 30 June 2024

			2024			2023	
			IPPE			IPPE	
	Notes	Accumulated surplus \$ '000	revaluation reserve \$ '000	Total equity \$ '000	Accumulated surplus \$ '000	revaluation reserve \$ '000	Total equity \$ '000
Opening balance at 1 July		196,838	183,587	380,425	189,154	159,647	348,801
Net operating result for the year		11,089	-	11,089	7,684	-	7,684
Other comprehensive income							
Gain (loss) on revaluation of infrastructure, property, plant and equipment	C1-6	-	63,957	63,957		23,940	23,940
Other comprehensive income		-	63,957	63,957	-	23,940	23,940
Total comprehensive income		11,089	63,957	75,046	7,684	23,940	31,624
Closing balance at 30 June		207,927	247,544	455,471	196,838	183,587	380,425

The above Statement of Changes in Equity should be read in conjunction with the accompanying notes.

Coonamble Shire Council | Page 8 of 96

Coonamble Shire Council | Statement of Cash Flows | for the year ended 30 June 2024

Coonamble Shire Council

Statement of Cash Flows

for the year ended 30 June 2024

Original unaudited budget		Actual	Actual
2024 \$ '000	Notes	2024 \$ '000	2023 \$ '000
	10003	\$ 000	φ 000
Cash flows from operating activities			
Receipts:			
7,607 Rates and annual charges		7,263	7,060
9,420 User charges and fees 1,267 Interest received		8,854	6,874
20,202 Grants and contributions		1,824 18,438	1,143 18,985
 Bonds, deposits and retentions received 		93	32
2,151 Other		4,407	2,505
Payments:		4,407	2,000
(9,601) Payments to employees		(9,023)	(8,259)
(12,967) Payments for materials and services		(15,298)	(13,205
(25) Borrowing costs		(25)	(10,200)
 Bonds, deposits and retentions refunded 		(100)	(30
(884) Other		(1,164)	(1,064
17,170 Net cash flows from operating activities	G1-1	15,269	14,013
Cash flows from investing activities Receipts: 30,000 Sale of investments		29,500	51,250
50 Sale of real estate assets		48	
 Proceeds from sale of IPPE 		1,101	414
Payments:		1,101	
(30,000) Purchase of investments		(18,000)	(54,250
(15,045) Payments for IPPE		(24,659)	(10,226
(14,995) Net cash flows from investing activities		(12,010)	(12,812
Cash flows from financing activities			
(46) Repayment of borrowings		(40)	(40
(46) Repayment of borrowings(38) Principal component of lease payments		(46) (38)	(43 (37
(84) Net cash flows from financing activities		(84)	(80
2,091 Net change in cash and cash equivalents		3,175	1,121
2,299 Cash and cash equivalents at beginning of year		6,538	5,417
4,390 Cash and cash equivalents at end of year	C1-1	9,713	6,538
26 502 - plus: Invoctments on hand at and of vest	01.0	40 750	04.05
26,583 plus: Investments on hand at end of year	C1-2	19,750	31,250
30,973 Total cash, cash equivalents and investments		29,463	37,788

The above Statement of Cash Flows should be read in conjunction with the accompanying notes.

Coonamble Shire Council | Page 9 of 96

Coonamble Shire Council | Notes to the Financial Statements 30 June 2024

Contents for the notes to the Financial Statements for the year ended 30 June 2024 12 A About Council and these financial statements 12 A1-1 Basis of preparation **B** Financial Performance 14 14 **B1** Functions or activities B1-1 Functions or activities - income, expenses and assets 14 B1-2 Components of functions or activities 15 **B2 Sources of income** 16 16 B2-1 Rates and annual charges B2-2 User charges and fees 17 18 **B2-3** Other revenues B2-4 Grants and contributions 19 21 B2-5 Interest and investment income B2-6 Other income 21 22 **B3 Costs of providing services** B3-1 Employee benefits and on-costs 22 23 **B3-2** Materials and services **B3-3** Borrowing costs 23 B3-4 Depreciation, amortisation and impairment of non-financial assets 24 25 **B3-5** Other expenses **B4 Gains or losses** 26 26 B4-1 Gain or loss from the disposal, replacement and de-recognition of assets 27 **B5** Performance against budget B5-1 Material budget variations 27 30 **C** Financial position 30 C1 Assets we manage 30 C1-1 Cash and cash equivalents 30 C1-2 Financial investments 31 C1-3 Restricted and allocated cash, cash equivalents and investments 33 C1-4 Receivables C1-5 Inventories 35 37 C1-6 Infrastructure, property, plant and equipment 41 **C2** Leasing activities C2-1 Council as a lessee 41 C2-2 Council as a lessor 44 C3 Liabilities of Council 47 47 C3-1 Payables C3-2 Contract Liabilities 49 49 C3-3 Borrowings 52 C3-4 Employee benefit provisions 53 C3-5 Provisions

Coonamble Shire Council | Page 10 of 96

Coonamble Shire Council | Notes to the Financial Statements 30 June 2024

Coonamble Shire Council

Contents for the notes to the Financial Statements for the year ended 30 June 2024

C4 Reserves	55
C4-1 Nature and purpose of reserves	55
D Council structure	56
D1 Results by fund	56
D1-1 Income Statement by fund	56
D1-2 Statement of Financial Position by fund	57
D2 Interests in other entities	58
D2-1 Subsidiaries	58
D2-2 Interests in joint arrangements	58
D2-3 Interests in associates	59
D2-4 Unconsolidated structured entities	59
E Risks and accounting uncertainties	60
E1-1 Risks relating to financial instruments held	60
E2-1 Fair value measurement	64
E3-1 Contingencies	71
F People and relationships	74
F1 Related party disclosures	74
F1-1 Key management personnel (KMP)	74
F1-2 Councillor and Mayoral fees and associated expenses	76
F1-3 Other related parties	77
F2 Other relationships	78
F2-1 Audit fees	78
G Other matters	79
G1-1 Statement of Cash Flows information	79
G2-1 Commitments	80
G3-1 Events occurring after the reporting date	81
G4 Statement of performance measures	82
G4-1 Statement of performance measures – consolidated results	82
G4-2 Statement of performance measures by fund	83
H Additional Council disclosures (unaudited)	85
H1-1 Statement of performance measures – consolidated results (graphs)	85
H1-2 Council information and contact details	87

Coonamble Shire Council | Page 11 of 96

Coonamble Shire Council | Notes to the Financial Statements 30 June 2024

A About Council and these financial statements

A1-1 Basis of preparation

These financial statements were authorised for issue by Council on 11 September 2024. Council has the power to amend and reissue these financial statements in cases where critical information is received from public submissions or where the OLG directs Council to amend the financial statements.

The material accounting policy information related to these consolidated financial statements are set out below.

These policies have been consistently applied to all the years presented, unless otherwise stated.

These general purpose financial statements have been prepared in accordance with Australian Accounting Standards and Australian Accounting Interpretations, the *Local Government Act 1993* (Act) and *Local Government (General) Regulation 2021* (Regulation), and the Local Government Code of Accounting Practice and Financial Reporting. Council is a not for-profit entity. The financial statements are presented in Australian dollars and are rounded to the nearest thousand dollars.

Historical cost convention

These financial statements have been prepared under the historical cost convention, as modified by the revaluation of certain financial assets and liabilities and certain classes of infrastructure, property, plant and equipment and investment property.

Significant accounting estimates and judgements

The preparation of financial statements requires the use of certain critical accounting estimates. It also requires management to exercise its judgement in the process of applying the Council's accounting policies. Estimates and judgements are continually evaluated and are based on historical experience and other factors, including expectations of future events that may have a financial impact on the Council and that are believed to be reasonable under the circumstances.

Critical accounting estimates and assumptions

Council makes estimates and assumptions concerning the future.

The resulting accounting estimates will, by definition, seldom equal the related actual results.

The estimates and assumptions that have a significant risk of causing a material adjustment to the carrying amounts of assets and liabilities within the next financial year include:

(i) estimated fair values of infrastructure, property, plant and equipment – refer Note C1-6.

(ii) employee benefit provisions – refer Note C3-4.

(iii) asset remediation/restoration - refer Note C3-5.

Significant judgements in applying the Council's accounting policies

(i) Impairment of receivables

Council has made a significant judgement about the impairment of a number of its receivables - refer Note C1-4.

Monies and other assets received by Council

The Consolidated Fund

In accordance with the provisions of Section 409(1) of the Local Government Act 1993 (NSW), all money and property received by Council is held in the Council's Consolidated Fund unless it is required to be held in the Council's Trust Fund.

Cash and other assets of the following entities have been included as part of the Consolidated Fund:

- General purpose operations
- Water service
- Sewerage service

Volunteer services

Council has no material reliance on volunteer services and there is no financial impact on the financial statements as presented.

New accounting standards and interpretations issued but not yet effective

continued on next page ...

Coonamble Shire Council | Page 12 of 96

Coonamble Shire Council | Notes to the Financial Statements 30 June 2024

A1-1 Basis of preparation (continued)

New accounting standards and interpretations issued but not yet effective

Certain new accounting standards and interpretations have been published that are not mandatory for the 30 June 2024 reporting period. Council has not applied any pronouncements before its operative date in the annual reporting period beginning 1 July 2023.

As at the date of authorisation of these financial statements Council does not consider that any of these new (and still to be applied) standards and interpretations are likely to have a material impact on the Council's future financial statements, financial position, financial performance or cash flows.

New accounting standards adopted during the year

During the year Council adopted all accounting standards and interpretations (as issued by the Australian Accounting Standards Board) which were mandatorily effective from the first time at 30 June 2024.

The following new standard is effective for the first time at 30 June 2024:

- AASB 2021-2 Amendments to Australian Accounting Standards Disclosure of Accounting Policies and Definition of Accounting Estimates
- Equivalent standard for JO's is AASB 2021-6 Disclosure of Accounting Policies: Tier 2 and Other Australian Accounting Standards

The most significant change introduced by this standard is to remove the requirement to disclose significant accounting policies and instead require disclosure of material accounting policy information.

"Accounting policy information is material if, when considered together with other information included in an entity's financial statements, it can reasonably be expected to influence decisions that the primary users of general purpose financial statements make on the basis of those financial statements."

In applying the new requirements, Council has after taking into account the various specific facts and circumstances applied professional judgement to ensure it discloses only material accounting policies as opposed to significant accounting policies throughout these financial statements.

B Financial Performance

B1 Functions or activities

B1-1 Functions or activities - income, expenses and assets

Income, expenses and assets have been directly attributed to the following functions or activities. Details of those functions or activities are provided in Note B1-2.

	Income		Expenses		Operating result		Grants and contributions		Carrying amount of assets	
	2024	2023	2024	2023	2024	2023	2024	2023	2024	2023
	\$ '000	\$ '000	\$ '000	\$ '000	\$ '000	\$ '000	\$ '000	\$ '000	\$ '000	\$ '000
Functions or activities										
Administration	15,555	13,907	5,197	5,091	10,358	8,816	7,833	4,692	51,057	59,699
Public order and safety	598	945	1,087	970	(489)	(25)	50	400	5,765	4,486
Health	17	7	448	287	(431)	(280)	4	-	-	23
Environment	673	476	2,080	1,383	(1,407)	(907)	16	-	18,633	17,760
Community service and education	673	45	782	140	(109)	(95)	673	40	443	437
Housing and community amenities	257	247	698	563	(441)	(316)	40	40	10,259	8,680
Water supplies	2,057	1,715	1,658	1,782	399	(67)	105	57	24,478	23,664
Sewerage supplies	1,421	1,248	1,231	886	190	362	7	56	19,687	23,415
Recreation and culture	841	488	2,362	2,061	(1,521)	(1,573)	769	426	17,480	11,007
Mining, manufacturing and construction	2,672	2,716	4,529	3,066	(1,857)	(350)	-	-	9,153	9,846
Transport and Communication	15,609	12,078	8,641	9,426	6,968	2,652	12,678	11,248	309,056	230,826
Economic Affairs	636	648	1,207	1,181	(571)	(533)	188	23	4,582	4,502
Other	-	_	_	_	_	_	-	_	436	_
Total functions and activities	41,009	34,520	29,920	26,836	11,089	7,684	22,363	16,982	471,029	394,345

Coonamble Shire Council | Page 14 of 96

B1-2 Components of functions or activities

Details relating to the Council's functions or activities as reported in B1-1 are as follows:

Administration

Includes Council's Governance function, Corporate support and other support services, Engineering works and any Council policy compliance.

Public order and safety

Includes Council's Fire and Emergency Services Levy, Fire protection, Emergency services, Animal control and other public order and safety.

Health

Includes administration and inspection costs for Health services.

Environment

Includes Noxious plants and insect/vermin control: other Environmental protection: Solid waste management, including domestic waste; other waste management; other sanitation; and garbage, street cleaning, drainage, and stormwater management.

Community service and education

Includes Administration and education; Aged and disabled services; Youth services and programs; other community services.

Housing and community amenities

Includes Public Cemeteries; Public conveniences; Street lighting; Town planning; other community amenities, including housing development and accommodation.

Water supplies

Includes all Council Water services.

Sewerage supplies

Includes all Council Sewer services.

Recreation and culture

Includes Public Libraries; Museums; Community centres; Public halls and performing arts venues; Sporting grounds and venues; Swimming pools; Parks and gardens; and other sporting, recreational and cultural services.

Mining, manufacturing and construction

Includes Building control; Quarries and pits and mineral resources.

Transport and Communication

Includes Sealed and Unsealed roads, Bridges, Footpaths, Parking areas, and Aerodromes under Council control.

Economic Affairs

Includes Camping areas and Caravan parks; Tourism and area promotion; Industrial development promotion; Saleyards and markets; Real estate development and other business undertakings.

Coonamble Shire Council | Page 15 of 96

B2 Sources of income

B2-1 Rates and annual charges

	2024	2023
	\$ '000	\$ '000
Ordinary rates		
Residential	812	759
Farmland	4,324	4,158
Business	180	167
Less: pensioner rebates (mandatory)	(40)	(44)
Rates levied to ratepayers	5,276	5,040
Pensioner rate subsidies received	22	24
Total ordinary rates	5,298	5,064
Annual charges (pursuant to s496, 496A, 496B, 501 & 611)		
Domestic waste management services	494	396
Water supply services	808	767
Sewerage services	948	874
Less: pensioner rebates (mandatory)	(64)	(61)
Annual charges levied	2,186	1,976
Pensioner annual charges subsidies received:		
– Water	11	13
– Sewerage	10	11
 Domestic waste management 	13	12
Total annual charges	2,220	2,012
Total rates and annual charges	7,518	7,076

Council has used 2022 year valuations provided by the NSW Valuer General in calculating its rates.

Material accounting policy information

Rates and annual charges are recognised as revenue at the beginning of the rating period to which they relate. Prepaid rates are recognised as a financial liability until the beginning of the rating period.

Pensioner rebates relate to reductions in rates and certain annual charges for eligible pensioners' place of residence in the local government council area.

Pensioner rate subsidies are received from the NSW Government to provide a contribution towards the pensioner rebates and are recognised within the underlying revenue item based on their substance.

B2-2 User charges and fees

	2024 \$ '000	2023 \$ '000
Specific user charges (per s502 - specific 'actual use' charges)		
Water supply services	0.25	760
Sewerage services	835	763
Waste management services (non-domestic)	137	147
Total specific user charges	<u> </u>	78 988
	.,	
Other user charges and fees		
i) Fees and charges – statutory and regulatory functions (per s608)		
Building regulation	43	2
Building services – other	4	
Planning and building regulation	1	-
Regulatory/ statutory fees	13	ć
Registration fees	11	(
Section 10.7 certificates (EP&A Act)	23	19
Section 603 certificates	14	11
Town planning	64	34
Other	4	
Total fees and charges – statutory/regulatory	177	108
ii) Fees and charges – other (incl. general user charges (per s608))		
Caravan park	30	26
Cemeteries	100	134
Park rents	1	
Quarry revenues	2,629	2,688
Fransport for NSW works (state roads not controlled by Council)	2,924	3,603
Saleyards	64	120
Sundry sales	8	:
Swimming centres	11	10
Naste disposal tipping fees	49	-
Nater connection fees	3	(
Private works	149	33
Recreational grounds fees	45	3
Other	57	28
Γotal fees and charges – other	6,070	6,98
Total other user charges and fees	6,247	7,094
Total user charges and fees	7,319	8,082
Total user charges and fees	7,319	8,082

Material accounting policy information

Revenue arising from user charges and fees is recognised when or as the performance obligation is completed and the customer receives the benefit of the goods / services being provided.

The performance obligation relates to the specific services which are provided to the customers and generally the payment terms are within 30 days of the provision of the service or in some cases such as caravan parks, the customer is required to pay on arrival or a deposit in advance. There is no material obligation for Council in relation to refunds or returns.

Where an upfront fee is charged such as joining fees for the leisure centre the fee is recognised on a straight-line basis over the expected life of the membership.

Licences granted by Council are all either short-term or low value and all revenue from licences is recognised at the time that the licence is granted rather than over the term of the licence.

B2-3 Other revenues

		2024	2023
	Timing	\$ '000	\$ '000
Legal fees recovery – rates and charges (extra charges)	1	51	62
Commissions and agency fees	2	109	104
Diesel rebate	1	88	112
Insurance claims recoveries	1	80	58
Recycling income (non-domestic)	2	5	_
Sales – general	2	43	40
Reimbursement – bushfire	2	536	536
Other	1	185	86
Total other revenue		1,097	998
Timing of revenue recognition for other revenue			
Other revenue recognised over time (1)		408	318
Other revenue recognised at a point in time (2)		689	680
Total other revenue		1,097	998

Material accounting policy information for other revenue

Where the revenue is earned for the provision of specified goods / services under an enforceable contract, revenue is recognised when or as the obligations are satisfied.

Statutory fees and fines are recognised as revenue when the service has been provided, the payment is received or when the penalty has been applied, whichever occurs first.

Other revenue is recorded when the payment is due, the value of the payment is notified, or the payment is received, whichever occurs first.

Coonamble Shire Council | Page 18 of 96

B2-4 Grants and contributions

	Operating 2024 \$ '000	Operating 2023 \$ '000	Capital 2024 \$ '000	Capital 2023 \$ '000
		<i> </i>	÷ • • • •	<u> </u>
General purpose grants and non-developer contributions (untied)				
General purpose (untied)				
Current year allocation				
Financial assistance	550	1,466	-	_
Payment in advance - future year allocation				
Financial assistance	5,241	5,446	-	_
Amount recognised as income during current year	5,791	6,912	-	_
Special purpose grants and non-developer contributions (tied)				
Cash contributions				
Water supplies	50	_	55	57
Sewerage services	_	_	7	56
Bushfire and emergency services	_	_	50	400
Employment and training programs	15	28	_	_
Community care	108	58	_	_
Community centres	1	_	_	_
Economic development	2	15	_	_
Environmental programs	16	_	_	_
Library – per capita	72	74	_	_
Recreation and culture	_	_	714	304
Street lighting	40	40	_	_
Storm/flood damage	3,267	647	53	_
Transport (other roads and bridges funding)	73	4,484	5,586	1,910
Community Drought Program	100	49	_	
Other specific grants	_	_	2,012	515
Transport (roads to recovery)	1,859	_	_,	_
Community services	584	7	_	_
Paving	25	-	360	_
Recreation and culture	39	_	67	_
Transport for NSW contributions (regional roads, block grant)	1,417	1,426	-	_
Total special purpose grants and non-developer				
contributions – cash	7,668	6,828	8,904	3,242
Total special purpose grants and non-developer				
contributions (tied)	7,668	6,828	8,904	3,242
Total grants and non-developer contributions	13,459	13,740	8,904	3,242
Comprising:				
– Commonwealth funding	11,050	6,961	2,293	515
– State funding	2,409	6,779	6,611	2,727
5	13,459	13,740	8,904	3,242

continued on next page ...

Coonamble Shire Council | Page 19 of 96

B2-4 Grants and contributions (continued)

Unspent grants and contributions

Certain grants and contributions are obtained by Council on the condition they be spent in a specified manner or in a future period but which are not yet spent in accordance with those conditions are as follows:

	Onerating	Operating	Conital	Conital
	Operating	Operating	Capital	Capital
	2024	2023	2024	2023
	\$ '000	\$ '000	\$ '000	\$ '000
Unspent grants and contributions				
Unspent funds at 1 July	5,996	1,325	3,820	3,349
Add: Funds received and recognised as				
revenue in the current year	880	5,795	5,594	2,164
Less: Funds recognised as revenue in previous years that have been spent during the	(4 = 4 =)	(4,440)		(00)
reporting year	(1,513)	(1,110)	-	(23)
Less: Funds received in prior year but revenue recognised and funds spent in current				
year	(740)	(14)	(3,432)	(1,670)
Unspent funds at 30 June	4,623	5,996	5,982	3,820

Material accounting policy information

Grants and contributions - enforceable agreement with sufficiently specific performance obligations

Grant and contribution revenue from an agreement which is enforceable and contains sufficiently specific performance obligations is recognised as or when control of each performance obligations is transferred.

The performance obligations vary according to the agreement but include achievement of specified levels of service, delivery of specific goods or services.or the completion of agreed asset development. Payment terms vary depending on the terms of the grant, cash is received upfront for some grants and on the achievement of certain payment milestones for others.

Performance obligations may be satisfied either at a point in time or over time and this is reflected in the revenue recognition pattern. Point in time recognition occurs when the beneficiary obtains control of the goods / services at a single time (e.g. completion of the project when a report / outcome is provided), whereas over time recognition is where the control of the services is ongoing throughout the project (e.g. provision of community health services through the year).

Where control is transferred over time, generally the input methods being either costs or time incurred are deemed to be the most appropriate methods to reflect the transfer of benefit.

Capital grants

Capital grants received by Council under an enforceable contract for the acquisition or construction of infrastructure, property, plant and equipment to identified specifications which will be under Council's control on completion are recognised as revenue as and when the obligation to construct or purchase is completed.

For construction projects, this is generally as the construction progresses in accordance with costs incurred since this is deemed to be the most appropriate measure of the completeness of the construction project.

For acquisitions of assets, the revenue is recognised when the asset is acquired and controlled by the Council.

Other grants and contributions

Assets, including cash, received from other grants and contributions are recognised at fair value when the asset is received. Council considers whether there are any related liability or equity items associated with the asset which are recognised in accordance with the relevant accounting standard.

Once the assets and liabilities have been recognised then income is recognised for any remaining asset value at the time that the asset is received.

Coonamble Shire Council | Page 20 of 96

B2-5 Interest and investment income

	2024	2023
	\$ '000	\$ '000
Interest on financial assets measured at amortised cost		
 Overdue rates and annual charges (incl. special purpose rates) 	124	62
 Cash and investments 	1,671	1,104
Total interest and investment income (losses)	1,795	1,166
Interest and investment income is attributable to:		
Unrestricted investments/financial assets:		
Overdue rates and annual charges (general fund)	46	24
General Council cash and investments	1,181	853
Restricted investments/funds – external:		
Water fund operations	233	118
Sewerage fund operations	322	164
Domestic waste management operations	13	7
Total interest and investment income	1,795	1,166

B2-6 Other income

	2024	2023
Notes	\$ '000	\$ '000
Rental income		
Other lease income		
Residential Premises	24	22
Leaseback fees - council vehicles	14	21
Council Land - NEI	27	19
Aerodrome Lease Fees	3	8
Total rental income C2-2	68	70
Net share of interests in joint ventures and associates using the equity method		
Joint ventures	14	13
Total other income	82	83

Coonamble Shire Council | Page 21 of 96

B3 Costs of providing services

B3-1 Employee benefits and on-costs

	2024	2023
	\$ '000	\$ '000
Salaries and wages	7,637	6,067
Employee leave entitlements (ELE)	941	1,107
Superannuation	805	599
Workers' compensation insurance	312	320
Fringe benefit tax (FBT)	72	24
Other	385	331
Total employee costs	10,152	8,448
Less: capitalised costs	(624)	(304)
Total employee costs expensed	9,528	8,144
Number of 'full-time equivalent' employees (FTE) at year end	91	82

Material accounting policy information

Retirement benefit obligations

All employees of the Council are entitled to benefits on retirement, disability or death. Council contributes to various defined benefit plans and defined contribution plans on behalf of its employees.

Superannuation plans

Contributions to defined contribution plans are recognised as an expense as they become payable. Prepaid contributions are recognised as an asset to the extent that a cash refund or a reduction in the future payments is available.

Council participates in a defined benefit plan under the Local Government Superannuation Scheme, however, sufficient information to account for the plan as a defined benefit is not available and therefore Council accounts for its obligations to defined benefit plans on the same basis as its obligations to defined contribution plans, i.e. as an expense when it becomes payable – refer to Note E3-1 for more information.

B3-2 Materials and services

		2024	2023
	Notes	\$ '000	\$ '000
Raw materials and consumables		3,897	4,897
Contractor and consultancy costs		,	
– Administration		204	102
– Building, electrical, plumbing		156	143
– External plant hire		294	772
– Planning		20	31
– Quarry		2,302	1,262
- Water Supply		4	80
– Recreation		178	_
– Waste management		991	491
– Aerodrome Grounds Maintenance		55	46
Contractor and consultancy costs – other		138	318
Audit Fees	F2-1	101	73
Advertising		91	73
Bank charges		26	20
Computer software charges		204	125
Councillor and Mayoral fees and associated expenses	F1-2	195	199
Electricity and heating		372	372
Insurance		616	541
Office expenses (including computer expenses)		74	75
Postage		26	18
Printing and stationery		33	22
Royalties		137	109
Street Cleaning		307	294
Street lighting		144	124
Subscriptions and publications		117	92
Telephone and communications		64	41
Training costs (other than salaries and wages)		355	160
Travel expenses		231	110
Valuation fees		25	23
Other expenses		97	79
Legal expenses:			
 Legal expenses: planning and development 		4	5
– Legal expenses: other		158	169
Other		53	_
Total materials and services		11,669	10,866

B3-3 Borrowing costs

(i) Interest bearing liability costsInterest on leases1Interest on leases242426Total borrowing costs expensed2528

Coonamble Shire Council | Page 23 of 96

B3-4 Depreciation, amortisation and impairment of non-financial assets

		2024	2023
	Notes	\$ '000	\$ '000
Depreciation and amortisation			
Plant and equipment		1,333	937
Office equipment		59	102
Land improvements (depreciable)		21	19
Infrastructure:	C1-6		
 Buildings – non-specialised 		134	134
 Buildings – specialised 		592	504
- Other structures		552	460
– Roads		3,659	3,425
– Bridges		167	159
– Footpaths		33	31
- Stormwater drainage		180	160
 Water supply network 		462	421
 Sewerage network 		400	370
Right of use assets	C2-1	38	38
Reinstatement, rehabilitation and restoration assets:			
– Quarry assets	C3-5,C1-6	39	_
Total depreciation, amortisation and impairment for			
non-financial assets		7,669	6,760

Material accounting policy information

Depreciation and amortisation

Depreciation and amortisation are calculated using the straight line method to allocate their cost over their estimated useful lives. Useful lives are included in Note C1-6 for IPPE assets and Note C2-1 for right of use assets.

Impairment of non-financial assets

Council assets held at fair value that are not held primarily for their ability to generate net cash flow, and that are deemed to be specialised, are no longer required to be tested for impairment under AASB 136. This is because these assets are assessed on an annual basis to ensure that the carrying amount is not materially different from fair value and therefore an impairment loss would be captured during this assessment.

Other assets that do not meet the criteria above are tested for impairment whenever events or changes in circumstances indicate that the carrying amount may not be recoverable. An impairment loss is recognised for the amount by which the asset's carrying amount exceeds its recoverable amount. The recoverable amount is the higher of an asset's fair value less costs to sell and value in use.

For the purposes of assessing impairment, assets are grouped at the lowest levels for which there are separately identifiable cash inflows that are largely independent of the cash inflows from other assets or groups of assets (cash-generating units). Non-financial assets that suffered an impairment are reviewed for possible reversal of the impairment at each reporting date.

Impairment losses for revalued assets are firstly offset against the amount in the revaluation surplus for the class of asset, with only the excess to be recognised in the Income Statement.

B3-5 Other expenses

		2024	2023
	Notes	\$ '000	\$ '000
Impairment of receivables			
Other		-	23
Total impairment of receivables	C1-4	-	23
Other			
Contributions/levies to other levels of government		69	64
 Emergency services levy (includes FRNSW, SES, and RFS levies) 		751	739
 Other contributions/levies 		133	128
Donations, contributions and assistance to other organisations (Section 356)		76	84
Total other		1,029	1,015
Total other expenses		1,029	1,038

Coonamble Shire Council | Page 25 of 96

B4 Gains or losses

B4-1 Gain or loss from the disposal, replacement and de-recognition of assets

	Notes	2024 \$ '000	2023 \$ '000
Gain (or loss) on disposal of plant and equipment	C1-6		
Proceeds from disposal – plant and equipment		1,101	407
Less: carrying amount of plant and equipment assets sold/written off		(268)	(281)
Gain (or loss) on disposal		833	126
Gain (or loss) on disposal of infrastructure	C1-6		
Proceeds from disposal – infrastructure			7
Gain (or loss) on disposal			7
Gain (or loss) on disposal of real estate assets held for sale	C1-5		
Proceeds from disposal – real estate assets		48	-
Less: carrying amount of real estate assets sold/written off		(46)	_
Gain (or loss) on disposal		2	
Gain (or loss) on disposal of investments	C1-2		
Proceeds from disposal/redemptions/maturities – investments		29,500	51,250
Less: carrying amount of investments sold/redeemed/matured		(29,500)	(51,250)
Gain (or loss) on disposal			
Net gain (or loss) from disposal of assets		835	133

Coonamble Shire Council | Page 26 of 96

B5 Performance against budget

B5-1 Material budget variations

Council's original budget was adopted by the Council on 14 June 2023 and is not required to be audited. The original projections on which the budget was based have been affected by a number of factors. These include state and federal government decisions, including new grant programs, changing economic activity, environmental factors, and by decisions made by Council.

While these General Purpose Financial Statements include the original budget adopted by Council, the Act requires Council to review its financial budget on a quarterly basis, so it is able to manage the variation between actuals and budget that invariably occur during the year.

Material variations of more than 10% between original budget and actual results or where the variance is considered material by nature are explained below.

Variation Key: F = Favourable budget variation, U = Unfavourable budget variation.

	2024	2024	202	4	
\$ '000	Budget	Actual	Variar	1Ce	
Revenues					
Rates and annual charges	7,709	7,518	(191)	(2)%	U
User charges and fees Council's ability to generate income from User Char These events and conditions include a reduction in experienced at Council owned quarry, coupled with	the value of state high	way ordered wor	ks, production dif		U /ear
Other revenues Council adopted a conservative approach for estima 2023-2024 financial year.	975 ating the level of other	1,097 revenue that wa	122 s expected to be	13% received in th	F ne
Operating grants and contributions	13,888	13,459	(429)	(3)%	U
Capital grants and contributions Council adopted a conservative approach in estima 2023/2024. During the 2023/2024 financial year Coi and as such recognise the associated income from	uncil was able to comp				
Interest and investment revenue Both short and long term factors have combined to 2023/2024 operational budget was prepared and ac		1,795 her than anticipa	466 ted to be recieve	35% d at the time	F the
Net gains from disposal of assets In the setting of the 2023/2024 Operational Budget gains from the disposal of assets. Additional revenu 2022/2023 financial year.					
Other income Council adopted a conservative approach for estima 2023/2024 financial year.	67 ating the level of other	82 income that was	15 expected to be r	22% ecieved in the	F e
Expenses					
Employee benefits and on-costs	10,053	9,528	525	5%	F
Materials and services The delivery of Council's planned 2023/2024 operations which resulted in a reduction of the planned service of t			2,579 pacted by a numl	18% ber of operati	F iona
constraints when resulted in a reduction of the plan					

continued on next page ...

Coonamble Shire Council | Page 27 of 96

B5-1 Material budget variations (continued)

	2024	2024	202	24	
\$ '000	Budget	Actual	Varia	nce	
Depreciation, amortisation and impairment of non-financial assets	6,937	7,669	(732)	(11)%	U
At the time of preparing the2023/2024 Operational Bu Council's Building and other structures plus the indexa The additional depreciation incurred throughout the year	tion of Council's oth	ner assets was u	nknown.	the revaluati	on of

Other expenses	1,081	1,029	52	5%	F

continued on next page ...

Coonamble Shire Council | Page 28 of 96

B5-1 Material budget variations (continued)

	2024	2024	202	4	
\$ '000	Budget	Actual	Varia	nce	
Statement of cash flows					
Cash flows from operating activities Throughout the 2023/2024 financial year, prevailing of it's planned operational program.	17,170 economic and climati	15,269 c conditions adv	(1,901) ersely impacted C	(11)% Council's deli	
Cash flows from investing activities The variation is due to a combination of additional pathe the acquisiton of term deposits as Council changed					
Cash flows from financing activities	(84)	(84)	_	0%	F

Coonamble Shire Council | Page 29 of 96

C Financial position

C1 Assets we manage

C1-1 Cash and cash equivalents

	2024	2023
	\$ '000	\$ '000
Cash assets		
Cash on hand and at bank	5,713	6,538
Cash equivalent assets		
– Deposits at call	4,000	_
Total cash and cash equivalents	9,713	6,538
Reconciliation of cash and cash equivalents		
Total cash and cash equivalents per Statement of Financial Position	9,713	6,538
Balance as per the Statement of Cash Flows	9,713	6,538
		- / -

C1-2 Financial investments

	2024	2024	2023	2023
	Current	Non-current	Current	Non-current
	\$ '000	\$ '000	\$ '000	\$ '000
Debt securities at amortised cost				
Long term deposits	19,750	-	31,250	_
Total financial investments	19,750	-	31,250	_
Total cash assets, cash equivalents and				
investments	29,463		37,788	

Coonamble Shire Council | Page 30 of 96

C1-3 Restricted and allocated cash, cash equivalents and investments

		2024 \$ '000	2023 \$ '000
(a)	Externally restricted cash, cash equivalents and investments		
Total	cash, cash equivalents and investments	29,463	37,788
Less: E	Externally restricted cash, cash equivalents and investments	(19,775)	(18,701)
	cash equivalents and investments not subject to external ctions	9,688	19,087
Exteri	nal restrictions nal restrictions – included in liabilities al restrictions included in cash, cash equivalents and investments above compris	se:	
Specifi	c purpose unexpended grants – general fund	8,270	6,630
Specifi	c purpose unexpended grants – water fund	-	55
Exter	nal restrictions – included in liabilities	8,270	6,685
	nal restrictions – other al restrictions included in cash, cash equivalents and investments above se:		
Specifi	c purpose unexpended grants (recognised as revenue) – general fund	2,233	3,023
Specifi	c purpose unexpended grants (recognised as revenue) – water fund	102	52
Specifi	c purpose unexpended grants (recognised as revenue) – sewer fund	-	56
Water	fund	3,654	3,088
Sewer	fund	5,150	4,955
Domes	stic waste management	366	842
Exteri	nal restrictions – other	11,505	12,016
T	external restrictions	19,775	18,701

Cash, cash equivalents and investments subject to external restrictions are those which are only available for specific use by Council due to a restriction placed by legislation or third-party contractual agreement.

2024	2023
\$ '000	\$ '000

(b) Internal allocations

9,688	19,087
(9,190)	(19,042)
	-,

continued on next page ...

Coonamble Shire Council | Page 31 of 96

C1-3 Restricted and allocated cash, cash equivalents and investments (continued)

	2024	2023
	\$ '000	\$ '000
Internal allocations		
At 30 June, Council has internally allocated funds to the following:		
Building and Premises	571	1,361
Community	156	126
Corporate	1,839	2,214
General	1,583	6,041
Housing	100	117
Mines	1,642	1,661
Public	43	43
Recreation	111	256
Transportation	3,041	6,431
Governance	104	792
Total internal allocations	9,190	19,042

Cash, cash equivalents and investments not subject to external restrictions may be internally allocated by resolution or policy of the elected Council.

		2024 \$ '000	2023 \$ '000
(c)	Unrestricted and unallocated		
Unres	tricted and unallocated cash, cash equivalents and investments	498	45

Coonamble Shire Council | Page 32 of 96

C1-4 Receivables

	2024	2024	2023	2023
	Current	Non-current	Current	Non-curren
	\$ '000	\$ '000	\$ '000	\$ '000
Rates and annual charges	736	451	574	358
Interest and extra charges	58	62	72	77
Jser charges and fees	4,188	123	5,164	16
Accrued revenues				
 Other income accruals 	21	-	86	-
Government grants and subsidies	9,723	-	5,475	-
Net GST receivable			374	-
Total	14,726	636	11,745	600
Less: provision for impairment				
Rates and annual charges	(195)	(100)	(195)	(100)
User charges and fees	(73)	(35)	(73)	(35
Total provision for impairment –				
receivables	(268)	(135)	(268)	(135
Total net receivables	14,458	501	11,477	465
Externally restricted receivables Water supply – Rates and availability charges	229		162	
- Other	450	129	636	- 134
Sewerage services	450	129	030	134
- Rates and availability charges	284	_	264	_
– Other	88	_	103	-
Total external restrictions	1,051	129	1,165	134
Unrestricted receivables	13,407	372	10,312	331
Total net receivables	14,458	501	11,477	465
			2024	2023
			\$ '000	\$ '000
Movement in provision for impairment of				
	of receivables			
Balance at the beginning of the year	of receivables		403	403

Balance at the end of the year

Material accounting policy information

Receivables are included in current assets, except for those with maturities greater than 12 months after the reporting date which are classified as non-current assets.

Receivables are recognised initially at fair value and subsequently measured at amortised cost using the effective interest method, less provision for impairment. Receivables are generally due for settlement within 30 days.

Cash flows relating to short-term receivables are not discounted if the effect of discounting is immaterial.

Impairment

Impairment of financial assets measured at amortised cost is recognised on an expected credit loss (ECL) basis.

When determining whether the credit risk of a financial asset has increased significantly since initial recognition, and when estimating ECL, the Council considers reasonable and supportable information that is relevant and available without undue cost or effort. This includes both quantitative and qualitative information and analysis based on Council's historical experience and informed credit assessment, and including forward-looking information.

continued on next page ...

Coonamble Shire Council | Page 33 of 96

403

403

C1-4 Receivables (continued)

When considering the ECL for rates debtors, Council takes into account that unpaid rates represent a charge against the rateable property that will be recovered when the property is next sold. For non-rates debtors, Council uses the presumption that an asset which is more than 30 days past due has seen a significant increase in credit risk.

The Council uses the presumption that a financial asset is in default when:

- the other party is unlikely to pay its credit obligations to the Council in full, without recourse by the Council to actions such as realising security (if any is held) or
- · the financial assets (for non-rates debtors) are more than 90 days past due.

Credit losses are measured as the present value of the difference between the cash flows due to the entity in accordance with the contract, and the cash flows expected to be received. This is applied using a probability weighted approach.

On initial recognition of the asset, an estimate of the expected credit losses for the next 12 months is recognised. Where the asset has experienced significant increase in credit risk then the lifetime losses are estimated and recognised.

Council uses the simplified approach for trade receivables where the expected lifetime credit losses are recognised on day 1.

There has been no change in the estimation techniques or significant assumptions made during the current reporting period.

The Council writes off a trade receivable when there is information indicating that the debtor is in severe financial difficulty and there is no realistic prospect of recovery, e.g. when the debtor has been placed under liquidation or has entered into bankruptcy proceedings, or when the receivables are over 1 year past due, whichever occurs first.

None of the receivables that have been written off are subject to enforcement activity.

Where the Council renegotiates the terms of receivables due from certain customers, the new expected cash flows are discounted at the original effective interest rate and any resulting difference to the carrying value is recognised in profit or loss.

Rates and annual charges outstanding are secured against the property.

Coonamble Shire Council | Page 34 of 96

C1-5 Inventories

2024	2024	2023	2023
Current	Non-current	Current	Non-current
\$ '000	\$ '000	\$ '000	\$ '000
94	-	140	_
243	-	273	_
1,472	-	1,116	_
1,809	-	1,529	_
1,809		1,529	
	Current \$ '000 94 243 1,472 1,809	Current \$ '000 Non-current \$ '000 94 - 243 - 1,472 - 1,809 -	Current \$ '000 Non-current \$ '000 Current \$ '000 94 - 140 243 - 273 1,472 - 1,116 1,809 - 1,529

(ii) Other disclosures

		2024 Current	2024 Non-current	2023 Current	2023 Non-current
	Notes	\$ '000	\$ '000	\$ '000	\$ '000
(a) Details for real estate development					
Industrial/commercial		94	_	140	_
Total real estate for resale	_	94		140	_
(Valued at the lower of cost and net realisable value) Represented by:					
Acquisition costs		94	-	140	_
Total costs		94		140	_
Total real estate for resale	_	94		140	
Movements:					
Real estate assets at beginning of the year		140	-	140	-
 WDV of sales (expense) 	B4-1	(46)			
Total real estate for resale	_	94		140	

(b) Current inventories not anticipated to be settled within the next 12 months

The following inventories and other assets, even though classified as current are not expected to be recovered in the next 12 months;

	2024 \$ '000	2023 \$ '000
Real estate for resale	_	54
		54

continued on next page ...

Coonamble Shire Council | Page 35 of 96

C1-5 Inventories (continued)

Material accounting policy information

Raw materials and stores, work in progress and finished goods Costs are assigned to individual items of inventory on the basis of weighted average costs.

Land held for resale

Cost is assigned by specific identification and includes the cost of acquisition, and development and borrowing costs during development.

Coonamble Shire Council | Page 36 of 96

Net

36

Coonamble Shire Council | Notes to the Financial Statements 30 June 2024

At 1 July 2023 Asset movements during the reporting period At 30 June 2024 Accumulated Net Revaluation Revaluation Accumulated Gross carrving carrying amount Additions Additions new Carrying value Depreciation Adjustments and Decapitalisation decrements to increments to Gross carrving depreciation carrying amount depreciation and impairment renewals of disposals WIP transfers transfers of WIP equity (ARR) equity (ARR) amount assets expense amoun and impairment By aggregated \$ '000 \$ '000 \$ '000 \$ '000 \$ '000 \$ '000 \$ '000 \$ '000 \$ '000 \$ '000 \$ '000 \$ '000 \$ '000 \$ '000 \$ '000 asset class Capital work in progress 6,394 6,394 2,918 5,567 (3,397) (208) 11,274 11,274 572 42 11 _ (59) (277) Office equipment 3.333 (2.761)1.138 (849)289 Plant and equipment 12,336 (8,077) 4,259 5,199 743 (268) (1,333) 277 674 16,237 (6,686) 9,551 Land: - Crown land 1,181 1,181 1,181 1,181 - Operational land 3,148 3,148 362 68 3,578 3,578 - Community land 742 742 742 _ 742 36 36 36 Land improvements - non-depreciable 871 1,166 980 Land improvements - depreciable 1,036 (165) 130 (21) (186) Infrastructure: - Buildings - non-specialised 6.180 (1, 214)4,966 315 408 (134) 65 (610) (297) 4,985 (272) 4,713 _ _ -36,655 (14,916) 811 (592) - Buildings - specialised 21,739 826 610 256 40,770 (17, 120)23,650 -- Other structures 29,354 (10,456) 18,898 934 248 (552) 528 30,995 (10,939) 20,056 200 475 5 984 (3,659) 2 351 55,278 - Roads 276.121 (75.646) 294 397 (33.968) 260 429 _ - Bridges 27,903 (4,568) 23,335 14 (167) 33 4,292 32,123 (4,616) 27,507 _ ---- Footpaths 1,950 (602) 1,348 80 351 _ (33) 331 _ 2,381 5,100 (642) 4,458 - Bulk earthworks (non-depreciable) 9,269 9,269 9,269 9,269 - Stormwater drainage 13,564 (5,508) 8.056 (180) (130) 13,136 (5,355) 7.781 35 _ _ - Water supply network 29,406 (10,339) 19,067 443 67 (462) 466 90 31,294 (11,623) 19,671 -63 817 Sewerage network 30,180 (12,378) 17,802 (400) 151 32,208 (13,775) 18,433 Reinstatement, rehabilitation and restoration assets (refer Note C3-5): - Quarry assets 549 549 (39) 200 749 (39) 710 _ Total infrastructure, property, plant (7,631) 64,384 and equipment 489,337 (146,630) 342,707 16,803 8,748 (268) 200 (208) (427) 530,378 (106,070) 424,308

C1-6 Infrastructure, property, plant and equipment

(1) Renewals are defined as the replacement of existing assets (as opposed to the acquisition of new assets)

continued on next page ...

Coonamble Shire Council | Page 37 of 96

Net

carrying

amount

\$ '000

6,394

4,259

3,148

1,181

36

871

4.966

21,739

18,898

200,475

23,335

1,348

9,269

8,056

19.067

17,802

549

342.707

742

572

Coonamble Shire Council | Notes to the Financial Statements 30 June 2024

At 1 July 2022 Asset movements during the reporting period At 30 June 2023 Accumulated Net Revaluation Accumulated Gross carrying depreciation Additions Additions new Carrying value Depreciation Adjustments increments to Gross carrying depreciation carrying renewals WIP transfers equity (ARR) amount and impairment assets of disposals expense and transfers and impairment amount amount By aggregated \$ '000 \$ '000 \$ '000 \$ '000 \$ '000 \$ '000 \$ '000 \$ '000 \$ '000 \$ '000 \$ '000 \$ '000 asset class Capital work in progress 3,266 _ 3,266 3,484 1,442 _ _ (1,797)_ 6,394 _ Plant and equipment 11,646 3,758 1,688 31 (281) (937) 12,336 (7,888)(8,077) Office equipment 3,256 (2,658)598 77 (102) 3,333 (2,761) _ Land: - Operational land 2,498 2,498 29 621 3,148 _ - Community land 633 633 109 742 _ _ _ _ _ - Crown land 860 _ 860 321 1,181 Land improvements non-depreciable 36 36 36 _ Land improvements - depreciable 964 (146) 818 72 (19) 1,036 (165) _ _ _ _ Infrastructure: - Buildings - non-specialised 5.393 118 (134) 50 489 (1,031) 4.362 81 6.180 (1, 214)_ _ - Buildings - specialised 34,421 (13,669) 20,752 119 56 (504) 105 1,260 36,655 (14,916) (50) - Other structures 23,231 (7,721) 15,510 63 (460) 576 3,208 29,354 (10,456) _ _ - Roads 255,738 1,103 828 (3,425) 851 (67, 597)188,141 _ 12,978 276,121 (75,646) _ Bridges 26,466 (4,177) 22,289 (159) _ 1,205 27,903 (4,568) _ _ _ _ - Footpaths 1,841 (544) 1,297 _ _ (31) 19 63 1,950 (602) - Bulk earthworks (non-depreciable) 8,503 8,503 765 9,269 _ _ _ _ _ -_ - Stormwater drainage 12,228 (4,833) 7,395 41 (160) 781 13,564 (5,508) _ _ _ - Water supply network 26.607 (9,139) 17.468 485 44 (421) 58 1.433 29.406 (10, 339)- Sewerage network 43 (370) 107 28,534 (11, 228)17,306 8 707 30,180 (12, 378)Reinstatement, rehabilitation and restoration assets (refer Note C3-5): - Quarry assets 549 549 Total infrastructure, property, plant and equipment 446.121 (130,631) 315.490 7.252 2.479 (281) (6,722) 549 23.940 489.337 (146,630)

C1-6 Infrastructure, property, plant and equipment (continued)

(1) Renewals are defined as the replacement of existing assets (as opposed to the acquisition of new assets).

continued on next page ...

Coonamble Shire Council | Page 38 of 96

C1-6 Infrastructure, property, plant and equipment (continued)

Material accounting policy information

Infrastructure, property, plant and equipment are held at fair value. Independent comprehensive valuations are performed at least every five years, however, the carrying amount of assets is assessed by Council at each reporting date to confirm that it is not materially different from current fair value.

Water and sewerage network assets are indexed at each reporting period in accordance with the Rates Reference Manual issued by DCCEEW.

Land is not depreciated. Depreciation on other assets is calculated using the straight-line method to allocate their cost, net of their residual values, over their estimated useful lives as follows:

Plant and equipment Office equipment Office furniture Computer equipment Vehicles Heavy plant/road making equipment	Years 5 to 10 10 to 20 4 5 to 8 5 to 8	Other equipment Playground equipment Benches, seats etc. Buildings Buildings: masonry	Years 5 to 15 10 to 20 50 to 100
Other plant and equipment	5 to 15	Buildings: other	20 to 40
Water and sewer assets Dams and reservoirs Bores Reticulation pipes: PVC Reticulation pipes: other Pumps and telemetry	80 to 100 20 to 40 70 to 100 25 to 80 15 to 20	Stormwater assets Drains Culverts Flood control structures	80 to 100 50 to 80 80 to 100
Transportation assets		Other infrastructure assets	
Formation	Infinite	Bulk earthworks	Infinite
Sub-Base	100 to 200	Swimming pools	50
Base	45 to 60	Unsealed roads	20
Sealed roads: surface Unsealed roads: surface Bridge: Box Culvert Bridge: Standard Road pavements Kerb, gutter and footpaths	20 to 30 20 to 30 60 to 100 100 to 175 45 to 60 40 to 100	Other open space/recreational assets	20 to 50

The assets' residual values and useful lives are reviewed, and adjusted if appropriate, at each reporting date.

continued on next page ...

Coonamble Shire Council | Page 39 of 96

C1-6 Infrastructure, property, plant and equipment (continued)

Land under roads

Land under roads is land under roadways and road reserves including land under footpaths, nature strips and median strips.

Council has elected not to recognise land under roads acquired before 1 July 2008. Land under roads acquired after 1 July 2008 is recognised in accordance with the IPPE accounting policy.

Crown reserves

Crown reserves under Council's care and control are recognised as assets of the Council. While ownership of the reserves remains with the Crown, Council retains operational control of the reserves and is responsible for their maintenance and use in accordance with the specific purposes to which the reserves are dedicated.

Improvements on Crown reserves are also recorded as assets, while maintenance costs incurred by Council and revenues relating to the reserves are recognised within Council's Income Statement.

Rural Fire Service assets

Under Section 119 of the Rural Fire Services Act 1997 (NSW), "all firefighting equipment purchased or constructed wholly or from money to the credit of the Fund is to be vested in the council of the area for or on behalf of which the firefighting equipment has been purchased or constructed".

Council has assessed the value of the rural fire service plant and equipment "Red Fleet" and determined the value of these assets are not material and have not recognised them in the financial statements.

Externally restricted infrastructure, property, plant and equipment

		as at 30/06/24		as at 30/06/23		
—	Gross	Accumulated	Net	Gross	Accumulated	Net
	carrying	depn. and	carrying	carrying	depn. and	carrying
	amount	impairment	amount	amount	impairment	amount
	\$ '000	\$ '000	\$ '000	\$ '000	\$ '000	\$ '000
Water supply						
WIP	16	-	16	469	_	469
Infrastructure	31,294	11,623	19,671	29,406	10,339	19,067
Total water supply	31,310	11,623	19,687	29,875	10,339	19,536
Sewerage services						
WIP	523	_	523	235	_	235
Infrastructure	32,208	13,775	18,433	30,180	12,378	17,802
Total sewerage services	32,731	13,775	18,956	30,415	12,378	18,037
Domestic waste management						
WIP	229	_	229	_	_	_
Land						
– Operational land	139	_	139	71	_	71
 Improvements non-depreciable 	66	_	66	62	_	62
Infrastructure	1,604	489	1,115	1,325	406	919
Total domestic waste	· · ·		· · · · ·	· · · ·		
management	2,038	489	1,549	1,458	406	1,052
Total restricted						
infrastructure, property, plant						
and equipment	66,079	25,887	40,192	61,748	23,123	38,625
	00,070	20,007		01,740	20,120	00,020

Coonamble Shire Council | Page 40 of 96

C2 Leasing activities

C2-1 Council as a lessee

Office equipment

Leases for office equipment are generally for low value assets, except for significant items such as photocopiers. The leases are for between 1 and 3 years with no renewal option, the payments are fixed, however some of the leases include variable payments based on usage.

(a) Right of use assets

	Office Equipment \$ '000	Total \$ '000
2024 Opening balance at 1 July	64	64
Depreciation charge Balance at 30 June	(38)	(38) 27
2023 Opening balance at 1 July	102	102
Depreciation charge Balance at 30 June	(38) 64	(38) 64

(b) Lease liabilities

	2024	2024	2023	2023
	Current	Non-current	Current	Non-current
	\$ '000	\$ '000	\$ '000	\$ '000
Lease liabilities	29	-	37	29
Total lease liabilities	29	-	37	29

continued on next page ...

Coonamble Shire Council | Page 41 of 96

C2-1 Council as a lessee (continued)

(c) The maturity analysis

The maturity analysis of lease liabilities based on contractual undiscounted cash flows is shown in the table below:

	< 1 year \$ '000	1 – 5 years \$ '000	> 5 years \$ '000	Total \$ '000	Total per Statement of Financial Position \$ '000
2024 Cash flows	29	-	-	29	29
2023 Cash flows	38	29	_	67	66

	2024 Current \$ '000	2024 Non-current \$ '000	2023 Current \$ '000	2023 Non-current \$ '000
Total lease liabilities relating to unrestricted assets	29	-	37	29
Total lease liabilities	29	_	37	29

(d) Income Statement

The amounts recognised in the Income Statement relating to leases where Council is a lessee are shown below:

	2024 \$ '000	2023 \$ '000
Interest on lease liabilities	1	2
Depreciation of right of use assets	38	38
	39	40

(e) Statement of Cash Flows

Total cash outflow for leases	38	38
	38	38

(f) Leases at significantly below market value – concessionary / peppercorn leases

Material accounting policy information

Council has elected not to separate non-lease components from lease components for any class of asset and has accounted for payments as a single component.

The right-of-use asset is measured using the cost model where cost on initial recognition comprises: the lease liability, initial direct costs, prepaid lease payments, estimated cost of removal and restoration, less any lease incentives received. The right-of-use asset is depreciated over the lease term on a straight-line basis and assessed for impairment in accordance with the impairment of asset accounting policy.

continued on next page ...

Coonamble Shire Council | Page 42 of 96

C2-1 Council as a lessee (continued)

Exceptions to lease accounting

Council has applied the exceptions to lease accounting for both short-term leases (i.e. leases with a term of less than or equal to 12 months) and leases of low-value assets. Council recognises the payments associated with these leases as an expense on a straight-line basis over the lease term.

Leases at significantly below market value / Concessionary leases

Council has elected to measure the right of use asset arising from the concessionary leases at cost which is based on the associated lease liability at initial recognition.

Coonamble Shire Council | Page 43 of 96

C2-2 Council as a lessor

Operating leases

Council leases out a number of properties and /or plant and equipment to community groups; these leases have been classified as operating leases for financial reporting purposes and the assets are included in the Statement of Financial Position as:

- property, plant and equipment - where the rental is incidental, or the asset is held to meet Council's service delivery objective (refer note C1-6).

The amounts recognised in the Income Statement relating to operating leases where Council is a lessor are shown below:

	2024 \$ '000	2023 \$ '000
Lease income (excluding variable lease payments not dependent on an index or rate)	68	70
Total income relating to operating leases for Council assets	68	70

continued on next page ...

Coonamble Shire Council | Page 44 of 96

C2-2 Council as a lessor (continued)

Reconciliation of IPPE assets leased out as operating leases

	Plant & Equipment 2024 \$ '000	Plant & Equipment 2023 \$ '000	Buildings 2024 \$ '000	Buildings 2023 \$ '000	Land 2024 \$ '000	Land 2023 \$ '000	Other Structures 2024 \$ '000	Other Structures 2023 \$ '000
Opening balance as at 1 July	439	198	2,214	1,433	1,103	888	258	163
Additions renewals	227	355	_	52	_	_	_	_
Additions new assets	230	-	-	-	-	-	167	-
Carrying value of disposals	(62)	(106)	-	-	-	-	-	-
Depreciation expense	(104)	(52)	(62)	(20)	-	-	(25)	(20)
Adjustments and transfers Revaluation increments to equity	56	44	382	590	-	-	_	-
(ARR)	-	-	168	159	-	215	29	115
Closing balance as at 30 June	786	439	2,702	2,214	1,103	1,103	429	258

continued on next page ...

Coonamble Shire Council | Page 45 of 96

> 5 years

75

430

Coonamble Shire Council | Notes to the Financial Statements 30 June 2024

90

518

C2-2 Council as a lessor (continued)

Total undiscounted lease payments to be received

	2024	2023
	\$ '000	\$ '000
(iii) Maturity analysis of undiscounted lease payments to be received after reporting date for all operating leases:		
Maturity analysis of future lease income receivable showing the undiscounted lease payments to be received after reporting date for operating leases:		
< 1 year	82	68
1–2 years	84	70
2–3 years	86	71
3–4 years	87	72
4–5 years	89	74

Coonamble Shire Council | Page 46 of 96

C3 Liabilities of Council

C3-1 Payables

	2024	2024	2023	2023
	Current	Non-current	Current	Non-current
	\$ '000	\$ '000	\$ '000	\$ '000
Payables				
Goods and services – operating expenditure	1,398	-	1,388	_
Goods and services – capital expenditure	989	-	335	_
Accrued expenses:				
 Salaries and wages 	375	-	264	_
 Other expenditure accruals 	7	-	4	_
Other payables	174	-	601	_
Security bonds, deposits and retentions	188	-	195	_
ATO – net GST payable	437	_		_
Total payables	3,568	-	2,787	_
Income received in advance				
Payments received in advance	359	-	397	_
Total income received in advance	359	_	397	_
Total payables	3,927	_	3,184	_
Total payables	3,927		3,184	

Payables relating to restricted assets

0004	000.1	0000	0000
	2024	2023	2023
Current	Non-current	Current	Non-current
\$ '000	\$ '000	\$ '000	\$ '000
188	-	250	_
71	-	48	_
259	-	298	-
3,668	_	2,886	_
3,927	-	3,184	_
	\$ '000 188 71 259 3,668	Current \$ '000 Non-current \$ '000 188 - 71 - 259 - 3,668 -	Current \$'000 Non-current \$'000 Current \$'000 188 - 250 71 - 48 259 - 298 3,668 - 2,886

continued on next page ...

Coonamble Shire Council | Page 47 of 96

C3-1 Payables (continued)

Current payables not anticipated to be settled within the next twelve months

	2024	2023
	\$ '000	\$ '000
The following liabilities, even though classified as current, are not expected to be settled in the next 12 months.		
Payables – security bonds, deposits and retentions	139	160
Total payables	139	160

Payables

These amounts represent liabilities for goods and services provided to the council prior to the end of financial year that are unpaid. The amounts are unsecured and are usually paid within 30 days of recognition.

Coonamble Shire Council | Page 48 of 96

C3-2 Contract Liabilities

		2024	2024	2023	2023
		Current	Non-current	Current	Non-current
	Notes	\$ '000	\$ '000	\$ '000	\$ '000
Grants and contributions received in advance:					
Unexpended capital grants (to construct Council controlled assets)	(i)	8,217	_	7.939	_
Unexpended operating grants (received prior to performance	()	-,		.,	
obligation being satisfied)	(ii)	187	-	142	-
Total contract liabilities		0.404		0.001	
rotal contract liabilities		8,404		8,081	

Notes

(i) Council has received funding to construct assets including sporting facilities, water supply and other infrastructure. The funds received are under an enforceable contract which require Council to construct an identified asset which will be under Council's control on completion. The revenue is recognised as Council constructs the asset and the contract liability reflects the funding received which cannot yet be recognised as revenue. The revenue is expected to be recognised in the next 12 months.

(ii) The contract liability relates to grants received prior to the revenue recognition criteria in AASB 15 being satisfied since the performance obligations are ongoing.

Contract liabilities relating to restricted assets

	2024	2024	2023	2023
	Current	Non-current	Current	Non-current
	\$ '000	\$ '000	\$ '000	\$ '000
Externally restricted assets				
Water	-	-	55	-
Unspent grants held as contract liabilities (excl. Water & Sewer)	8,270	_	6.630	_
Contract liabilities relating to externally	0,210		0,000	
restricted assets	8,270	-	6,685	-
			- /	

Revenue recognised that was included in the contract liability balance at the beginning of the period

	2024	2023
	\$ '000	\$ '000
Grants and contributions received in advance:		
Capital grants (to construct Council controlled assets)	3,376	1,670
Operating grants (received prior to performance obligation being satisfied)	740	11
Total revenue recognised that was included in the contract liability		
balance at the beginning of the period	4,116	1,681

Significant changes in contract liabilities

The contract liabilities have arisen on adoption of AASB 15 and AASB 1058. Previously income received in advance was recognised for reciprocal contracts. The increase in a contract liability is primarily due to grants in the scope of AASB 15 and capital grants received by Council to acquire or construct assets which will be under Council's control. Previously, revenue was recognised on receipt of the funds.

C3-3 Borrowings

2024	2024	2023	2023
Current	Non-current	Current	Non-current
\$ '000	\$ '000	\$ '000	\$ '000

continued on next page ...

Coonamble Shire Council | Page 49 of 96

C3-3 Borrowings (continued)

	2024	2024	2023	2023
	Current	Non-current	Current	Non-current
	\$ '000	\$ '000	\$ '000	\$ '000
Loans – unsecured	49	354	46	403
Total borrowings	49	354	46	403

Borrowings relating to restricted assets

	2024 Current	2024 Non-current	2023 Current	2023 Non-current
Total borrowings relating to unrestricted assets	\$ '000 49	\$ '000 	\$ '000 	403
Total borrowings	49	354	46	403

(a) Changes in liabilities arising from financing activities

	2023		Non-cash movements			2024	
	Opening Balance \$ '000	Cash flows \$ '000	Acquisition \$ '000	Fair value changes \$ '000	Acquisition due to change in accounting policy \$ '000	Other non-cash movement	Closing balance \$ '000
Loan – unsecured	449	(46)	-	-	-	-	403
Lease liability (Note C2-1b) Total liabilities from financing activities	<u>66</u> 515	(37)		-	-		29 432

	Opening Balance \$ '000	Cash flows \$ '000	Non-cash movements Acquisition due to change in				2023
			Acquisition \$ '000	Fair value changes \$ '000	accounting policy \$ '000	Other non-cash movement \$ '000	Closing balance \$ '000
Loan – unsecured	492	(43)	_	_	_	_	449
Lease liability (Note C2-1b)	103	(37)	-	-	-	-	66
Total liabilities from financing							
activities	595	(80)	-	-	-	-	515

continued on next page ...

Coonamble Shire Council | Page 50 of 96

C3-3 Borrowings (continued)

(b) Financing arrangements

	2024	2023
	\$ '000	\$ '000
Total facilities		
Total financing facilities available to Council at the reporting date are:		
Bank overdraft facilities 1	500	250
Credit cards/purchase cards	35	35
Total financing arrangements	535	285
Drawn facilities		
Financing facilities drawn down at the reporting date are:		
Undrawn facilities		
Undrawn financing facilities available to Council at the reporting date are:		
– Bank overdraft facilities	500	250
 Credit cards/purchase cards 	35	35
Total undrawn financing arrangements	535	285

Additional financing arrangements information

Breaches and defaults

During the current and prior year, there were no defaults or breaches on any of the loans.

(1) The bank overdraft facility may be drawn at any time and may be terminated by the bank without notice.

Coonamble Shire Council | Page 51 of 96

C3-4 Employee benefit provisions

2024	2024	2023	2023
Current	Non-current	Current	Non-current
\$ '000	\$ '000	\$ '000	\$ '000
847	-	736	-
1,064	105	778	77
1,911	105	1,514	77
	Current \$ '000 847 1,064	Current Non-current \$ '000 \$ '000 847 - 1,064 105	Current \$ '000 Non-current \$ '000 Current \$ '000 847 - 736 1,064 105 778

Employee benefit provisions relating to restricted assets

There are no restricted assets (external or internal) applicable to the above provisions

Current employee benefit provisions not anticipated to be settled within the next twelve months

	2024 \$ '000	2023 \$ '000
The following provisions, even though classified as current, are not expected to be settled in the next 12 months.		
Provisions – employees benefits	943	709
	943	709

Description of and movements in provisions

	ELE provisions Long service			
	Annual leave	leave	Total	
	\$ '000	\$ '000	\$ '000	
2024				
At beginning of year	736	855	1,591	
Additional provisions	575	404	979	
Amounts used (payments)	(464)	(90)	(554)	
Total ELE provisions at end of year	847	1,169	2,016	
2023				
At beginning of year	764	1,033	1,797	
Additional provisions	466	117	583	
Amounts used (payments)	(494)	(295)	(789)	
Total ELE provisions at end of year	736	855	1,591	

continued on next page ...

Coonamble Shire Council | Page 52 of 96

C3-4 Employee benefit provisions (continued)

Material accounting policy information

Long-term employee benefit obligations

The liability for long-service leave and annual leave that is not expected to be wholly settled within 12 months after the end of the period in which the employees render the related service is recognised in the provision for employee benefits and measured as the present value of expected future payments to be made in respect of services provided by employees up to the end of the reporting period using the projected unit credit method. Consideration is given to expected future wage and salary levels, experience of employee departures, and periods of service. Expected future payments are discounted using market yields at the end of the reporting period on national government bonds with terms to maturity and currency that match, as closely as possible, the estimated future cash outflows.

C3-5 Provisions

	2024	2024	2023	2023
	Current \$ '000	Non-Current \$ '000	Current \$ '000	Non-Current 000 \$
Asset remediation/restoration: Asset remediation/restoration (future works)		779	_	549
Total provisions	_	779		549

Description of and movements in provisions

	Other prov	Other provisions		
	Asset remediation \$ '000	Total \$ '000		
2024	· · · · ·			
At beginning of year	549	549		
Additional provisions	230	230		
Total other provisions at end of year	779	779		
2023				
Additional provisions	549	549		
Total other provisions at end of year	549	549		

Material accounting policy information

Provisions are recognised when Council has a present legal or constructive obligation as a result of past events, it is probable that an outflow of resources will be required to settle the obligation, and the amount has been reliably estimated.

Where there are a number of similar obligations, the likelihood that an outflow will be required in settlement is determined by considering the class of obligations as a whole. A provision is recognised even if the likelihood of an outflow with respect to any one item included in the same class of obligations may be small.

Provisions are measured at the present value of management's best estimate of the expenditure required to settle the present obligation at the reporting date. The discount rate used to determine the present value reflects current market assessments of the time value of money and the risks specific to the liability. The increase in the provision due to the passage of time is recognised as a borrowing cost.

Nature and purpose of provisions

Asset remediation

The asset remediation provision represents the present value estimate of future costs Council will incur to restore, rehabilitate and reinstate the tip and quarry as a result of past operations.

continued on next page ...

Coonamble Shire Council | Page 53 of 96

C3-5 Provisions (continued)

Asset remediation – quarries

Restoration

Close-down and restoration costs include the dismantling and demolition of infrastructure, and the removal of residual materials and remediation of disturbed areas. Estimated close-down and restoration costs are provided for in the accounting period when the obligation arising from the related disturbance occurs, whether this occurs during the development or during the operation phase, based on the net present value of estimated future costs.

Provisions for close-down and restoration costs do not include any additional obligations which are expected to arise from future disturbance. The costs are estimated on the basis of a closure plan. The cost estimates are calculated annually during the life of the operation to reflect known developments, e.g. updated cost estimates and revisions to the estimated lives of operations, and are subject to formal review at regular intervals.

Rehabilitation

Where rehabilitation is conducted systematically over the life of the operation, rather than at the time of closure, provision is made for the estimated outstanding continuous rehabilitation work at each reporting date, and the cost is charged to the Income Statement.

Provision is made for the estimated present value of the costs of environmental clean-up obligations outstanding at the reporting date. These costs are charged to the Income Statement. Movements in the environmental clean-up provisions are presented as an operating cost, except for the unwinding of the discount which is shown as a borrowing cost.

Remediation procedures generally commence soon after the time the damage, remediation process, and estimated remediation costs become known, but may continue for many years depending on the nature of the disturbance and the remediation techniques.

As noted above, the ultimate cost of environmental remediation is uncertain and cost estimates can vary in response to many factors, including changes to the relevant legal requirements, the emergence of new restoration techniques, or experience at other locations. The expected timing of expenditure can also change, for example in response to changes in quarry reserves or production rates. As a result, there could be significant adjustments to the provision for close down and restoration and environmental clean-up, which would affect future financial results.

Other movements in the provisions for close-down and restoration costs, including those resulting from new disturbance, updated cost estimates, changes to the estimated lives of operations, and revisions to discount rates, are capitalised within property, plant and equipment. These costs are then depreciated over the lives of the assets to which they relate.

Close-down and restoration costs are a normal consequence of tip and quarry operations, and the majority of close-down and restoration expenditure is incurred at the end of the life of the operations. Although the ultimate cost to be incurred is uncertain, Council estimates the respective costs based on feasibility and engineering studies using current restoration standards and techniques.

Coonamble Shire Council | Page 54 of 96

C4 Reserves

C4-1 Nature and purpose of reserves

IPPE Revaluation reserve

The infrastructure, property, plant and equipment revaluation reserve is used to record increments / decrements of non-current asset values due to their revaluation.

Coonamble Shire Council | Page 55 of 96

D Council structure

D1 Results by fund

General fund refers to all Council activities other than water and sewer. All amounts disclosed in this note are gross i.e. inclusive of internal charges and recoveries made between the funds. Assets and liabilities shown in the water and sewer columns are restricted for use for these activities.

D1-1 Income Statement by fund

	General 2024 \$ '000	Water 2024 \$ '000	Sewer 2024 \$ '000
Income from continuing operations			
Rates and annual charges	5,648	920	950
User charges and fees	6,215	936	168
Interest and investment revenue	1,240	233	322
Other revenues	1,006	81	10
Grants and contributions provided for operating purposes	13,409	50	_
Grants and contributions provided for capital purposes	8,842	55	7
Net gains from disposal of assets	835	_	_
Other income	82		-
Total income from continuing operations	37,277	2,275	1,457
Expenses from continuing operations			
Employee benefits and on-costs	9,343	78	107
Materials and services	9,821	1,120	728
Borrowing costs	25	_	_
Depreciation, amortisation and impairment of non-financial assets	6,807	462	400
Other expenses	1,029	_	_
Total expenses from continuing operations	27,025	1,660	1,235
Operating result from continuing operations	10,252	615	222
Net operating result for the year	10,252	615	222
Net operating result attributable to each council fund	10,252	615	222
Net operating result for the year before grants and contributions provided for capital purposes	1,410	560	215

Coonamble Shire Council | Page 56 of 96

D1-2 Statement of Financial Position by fund

	General 2024	Water 2024	Sewer 2024
	\$ '000	\$ '000	\$ '000
ASSETS			
Current assets			
Cash and cash equivalents	7,789	1,011	913
Investments	12,768	2,745	4,237
Receivables	13,407	679	372
Inventories	1,809	_	-
Other	361		_
Total current assets	36,134	4,435	5,522
Non-current assets			
Receivables	372	129	-
nfrastructure, property, plant and equipment	385,665	19,687	18,956
Investments accounted for using the equity method	102	_	-
Right of use assets	27		
Total non-current assets	386,166	19,816	18,956
Total assets	422,300	24,251	24,478
LIABILITIES			
Current liabilities			
Payables	3,434	63	71
Income received in advance	234	125	_
Contract liabilities	8,404	_	-
Lease liabilities	29	_	-
Borrowings	49	_	-
Employee benefit provision	1,911		_
Total current liabilities	14,061	188	71
Non-current liabilities			
Borrowings	354	-	-
Employee benefit provision	105	_	-
Provisions	779		_
Total non-current liabilities	1,238	-	-
Total liabilities	15,299	188	71
Net assets	407,001	24,063	24,407
EQUITY			
Accumulated surplus	179,192	15,645	13,090
Revaluation reserves	227,809	8,418	11,317
Council equity interest	407,001	24,063	24,407
Total equity	407,001	24,063	24,407
		21,000	21,101

Coonamble Shire Council | Page 57 of 96

D2 Interests in other entities

D2-1 Subsidiaries

Council has no interest in any controlled entities (subsidiaries).

	Council's share of net assets	
	2024	2023
	\$ '000	\$ '000
Council's share of net assets		
Net share of interests in joint ventures and associates using the equity method – assets		
Joint ventures	102	88
Total net share of interests in joint ventures and associates using the		
equity method – assets	102	88
Total Council's share of net assets	102	88

D2-2 Interests in joint arrangements

Net carrying amounts - Council's share

	Place of	Nature of		Interest in ownership		
	business	relationship	2024	2023	2024 \$ '000	2023 \$ '000
North Western Library Serivce Total carrying amounts –	Coonamble	Joint venture	25.0%	25.0% _	102	88
material joint ventures					102	88

Material joint ventures

Council has incorporated the following joint venture into it's consolidated financial statements.

Details

	Principal activity	Measurement method
North Western Library Serivce	Provision of Library Services	At cost

Relevant interests and fair values

	Interest in outputs		Proportion of voting power	
	2024	2023	2024	2023
North Western Library Serivce	25.0%	25.0%	25.0%	25.0%

continued on next page ...

Coonamble Shire Council | Page 58 of 96

D2-2 Interests in joint arrangements (continued)

Summarised financial information for joint ventures

	Northern Western Lil	brary Serivce
	2024	2023
	\$ '000	\$ '000
Statement of financial position		
Current assets		
Cash and cash equivalents	152	100
Non-current assets	258	254
Net assets	410	354
Statement of comprehensive income		
Income	267	259
Other expenses	(210)	(206)
Profit/(loss) from continuing operations	57	53
Profit/(loss) for the period	57	53
Total comprehensive income	57	53
Share of income – Council (%)	25.0%	25.0%
Profit/(loss) – Council (\$)	14	13
Total comprehensive income – Council (\$)	14	13
Reconciliation of the carrying amount		
Opening net assets (1 July)	313	300
Profit/(loss) for the period	14	13
Closing net assets	327	313
Council's share of net assets (%)	25.0%	25.0%
Council's share of net assets (\$)	102	88

County Councils

Council is a member of the Castlereagh Macquarie County Council, a body corporate established under the Local Government Act 1993 (NSW) to control noxious weeds. Council is one of five constituent members and does not have significant influence over the County Council.

Accordingly, the County Council has not been consolidated in the financial statements.

D2-3 Interests in associates

Council has no interest in any associates.

D2-4 Unconsolidated structured entities

Council has no interest in any unconsolidated structured entities.

E Risks and accounting uncertainties

E1-1 Risks relating to financial instruments held

Council's activities expose it to a variety of financial risks including (1) price risk, (2) credit risk, (3) liquidity risk and (4) interest rate risk.

The Council's overall risk management program focuses on the unpredictability of financial markets and seeks to minimise potential adverse effects on the financial performance of the Council.

Council does not engage in transactions expressed in foreign currencies and is therefore not subject to foreign currency risk.

Financial risk management is carried out by Council's finance section under policies approved by the Council.

The fair value of Council's financial assets and financial liabilities approximates their carrying amount.

A comparison by category of the carrying amounts and fair values of Council's financial assets are recognised in the financial statements is presented below.

	Compliant value	O a ma dia a sualisia	Fairwalwa	E alia y aliva
	Carrying value	Carrying value	Fair value	Fair value
	2024	2023	2024	2023
	\$ '000	\$ '000	\$ '000	\$ '000
Financial assets				
Measured at amortised cost				
Cash and cash equivalents	9,713	6,538	9,713	6,538
Receivables	14,959	11,942	14,959	11,942
Investments				
 Debt securities at amortised cost 	19,750	31,250	19,750	31,250
Total financial assets	44,422	49,730	44,422	49,730
Financial liabilities				
Payables	3,568	2,787	3,568	2,787
Loans/advances	403	449	403	449
Total financial liabilities	3,971	3,236	3,971	3,236

Council's objective is to maximise its return on cash and investments whilst maintaining an adequate level of liquidity and preserving capital.

Council's finance area manages the cash and Investments portfolio with the assistance of independent advisors.

Council has an investment policy which complies with the Local Government Act 1993 and Minister's investment order 625. This policy is regularly reviewed by Council and it's staff and an investment report is tabled before Council on a monthly basis setting out the portfolio breakup and its performance as required by Local Government regulations.

The risks associated with the instruments held are:

- **Price risk** the risk that the capital value of Investments may fluctuate due to changes in market prices, whether there changes are caused by factors specific to individual financial instruments or their issuers or are caused by factors affecting similar instruments traded in a market.
- Interest rate risk the risk that movements in interest rates could affect returns and income.
- Liquidity risk the risk that Council will not be able to pay its debts as and when they fall due.
- **Credit risk** the risk that the investment counterparty will not complete their obligations particular to a financial instrument, resulting in a financial loss to Council be it of a capital or income nature.

Council manages these risks (amongst other measures) by diversifying its portfolio and only purchasing investments with high credit ratings or capital guarantees.

continued on next page ...

Coonamble Shire Council | Page 60 of 96

E1-1 Risks relating to financial instruments held (continued)

(a) Market risk – interest rate and price risk

	2024 \$ '000	2023 \$ '000
The impact on result for the year and equity of a reasonably possible movement in the price of investments held and interest rates is shown below. The reasonably possible movements were determined based on historical movements and economic conditions in place at the reporting date.		
Impact of a 1% movement in interest rates		
– Equity / Income Statement	303	349
Impact of a 10% movement in price of investments		
 Equity / Income Statement 	-	_

continued on next page ...

Coonamble Shire Council | Page 61 of 96

E1-1 Risks relating to financial instruments held (continued)

(b) Credit risk

Council's major receivables comprise (i) rates and annual charges and (ii) user charges and fees.

Council manages the credit risk associated with these receivables by monitoring outstanding debt and employing stringent debt recovery procedures. Council also encourages ratepayers to pay their rates by the due date through incentives.

The credit risk for liquid funds and other short-term financial assets is considered negligible, since the counterparties are reputable banks with high quality external credit ratings.

There are no significant concentrations of credit risk, whether through exposure to individual customers, specific industry sectors and/or regions.

The level of outstanding receivables is reported to Council monthly and benchmarks are set and monitored for acceptable collection performance.

Council makes suitable provision for doubtful receivables as required and carries out credit checks on most non-rate debtors.

There are no material receivables that have been subjected to a re-negotiation of repayment terms.

Credit risk profile

Receivables – rates and annual charges

Credit risk on rates and annual charges is minimised by the ability of Council to recover these debts as a secured charge over the land; that is, the land can be sold to recover the debt. Council is also able to charge interest on overdue rates and annual charges at higher than market rates which further encourages payment.

	Not yet overdue rates and annual charges							
	overdue	< 5 years	≥ 5 years	Total				
	\$ '000	\$ '000	\$ '000	\$ '000				
2024								
Gross carrying amount	-	1,064	123	1,187				
2023								
Gross carrying amount	_	813	119	932				

Receivables - non-rates and annual charges and contract assets

Council applies the simplified approach for non-rates and annual charges debtors and contract assets to provide for expected credit losses, which permits the use of the lifetime expected loss provision at inception. To measure the expected credit losses, non-rates and annual charges debtors and contract assets have been grouped based on shared credit risk characteristics and the days past due.

The loss allowance provision is determined as follows. The expected credit losses incorporate forward-looking information.

	Not yet		Overdue	debts		
	overdue	0 - 30 days	31 - 60 days	61 - 90 days	> 91 days	Total
	\$ '000	\$ '000	\$ '000	\$ '000	\$ '000	\$ '000
2024						
Gross carrying amount	13,433	474	25	48	195	14,175
Expected loss rate (%)	0.60%	1.82%	3.29%	4.50%	7.50%	0.75%
ECL provision	81	9	1	2	15	108
2023						
Gross carrying amount	8,916	231	180	1,395	691	11,413
Expected loss rate (%)	0.93%	0.02%	1.37%	0.38%	2.63%	0.95%
ECL provision	83	_	2	5	18	108

continued on next page ...

Coonamble Shire Council | Page 62 of 96

E1-1 Risks relating to financial instruments held (continued)

(c) Liquidity risk

Payables, lease liabilities and borrowings are both subject to liquidity risk; that is, the risk that insufficient funds may be on hand to meet payment obligations as and when they fall due.

Council manages this risk by monitoring its cash flow requirements and liquidity levels, and by maintaining an adequate cash buffer. Payment terms can be extended, and overdraft facilities drawn upon in extenuating circumstances.

Borrowings are also subject to interest rate risk: the risk that movements in interest rates could adversely affect funding costs. Council manages this risk through diversification of borrowing types, maturities and interest rate structures.

The finance team regularly reviews interest rate movements to determine if it would be advantageous to refinance or renegotiate part or all of the loan portfolio.

The timing of cash flows presented in the table below to settle financial liabilities reflects the earliest contractual settlement dates. The timing of expected outflows is not expected to be materially different from contracted cashflows.

The amounts disclosed in the table are the undiscounted contracted cash flows for non-lease liabilities (refer to Note C2-1(b) for lease liabilities) and therefore the balances in the table may not equal the balances in the Statement of Financial Position due to the effect of discounting.

	Weighted average	Subject		payable in:			Actual
	interest rate	to no maturity	≤ 1 Year	1 - 5 Years	> 5 Years	Total cash outflows	carrying values
	%	\$ '000	\$ '000	\$ '000	\$ '000	\$ '000	\$ '000
2024							
Payables	0.00%	188	3,380	-	-	3,568	3,568
Borrowings	5.40%	-	49	286	68	403	403
Total financial liabilities		188	3,429	286	68	3,971	3,971
2023							
Payables	0.00%	195	2,592	_	_	2,787	2,787
Borrowings	5.40%	_	46	212	191	449	449
Total financial liabilities		195	2,638	212	191	3,236	3,236

Coonamble Shire Council | Page 63 of 96

E2-1 Fair value measurement

The Council measures the following asset and liability classes at fair value on a recurring basis:

- Infrastructure, property, plant and equipment

The fair value of assets and liabilities must be estimated in accordance with various accounting standards for either recognition and measurement requirements or for disclosure purposes.

AASB 13 Fair Value Measurement requires all assets and liabilities measured at fair value to be assigned to a 'level' in the fair value hierarchy as follows:

Level 1: Unadjusted quoted prices in active markets for identical assets or liabilities that the entity can access at the measurement date.

Level 2: Inputs other than quoted prices included within level 1 that are observable for the asset or liability, either directly or indirectly.

Level 3: Inputs for the asset or liability that are not based on observable market data (unobservable inputs).

				Fair value n	neasureme	nt hierarchy	/		
		Dat	e of latest valuation	Level 2 Sig			Bignificant bservable inputs	Тс	otal
\$ '000	Notes	2024	2023	2024	2023	2024	2023	2024	2023
Recurring fair value meas	urement	s							
Infrastructure, property, plant and equipment	C1-6								
Plant and equipment				_	_	9.551	4.259	9.551	4.259
Office Equipment				_	_	289	572	289	572
Crown land		01/07/2022	01/07/2022	_	_	1.181	1.181	1.181	1.181
Operational land		01/07/2022	01/07/2022	_	_	3,578	3,148	3,578	3,148
Community land		01/07/2022	01/07/2022	_	_	742	742	742	742
Buildings – non-specialised	:	30/06/2023	30/06/2023	1,774	1,417	2,939	3,549	4,713	4,966
Buildings – specialised	:	30/06/2023	30/06/2023	-	_	23,650	21,739	23,650	21,739
Other Structures	:	30/06/2023	30/06/2023	-	_	20,056	18,898	20,056	18,898
Roads	:	30/06/2024	30/06/2020	-	_	260,429	200,475	260,429	200,475
Bridges	:	30/06/2024	30/06/2020	-	_	27,507	23,335	27,507	23,335
Footpaths	:	30/06/2024	30/06/2020	-	-	4,458	1,348	4,458	1,348
Stormwater Drainage	:	30/06/2024	30/06/2020	-	_	7,781	8,056	7,781	8,056
Water Supply network	:	30/06/2022	30/06/2022	-	_	19,671	19,067	19,671	19,067
Sewerage network	:	30/06/2022	30/06/2022	-	-	18,433	17,802	18,433	17,802
Bulk Earthworks	:	30/06/2022	30/06/2022	-	-	9,269	9,269	9,269	9,269
Land Improvements	:	30/06/2022	30/06/2022	-	-	1,016	907	1,016	907
Quarry Assets	:	30/06/2023	30/06/2023		_	710	549	710	549
Total infrastructure, property, plant and									
equipment				1,774	1,417	411,260	334,896	413,034	336,313

Transfers between level 1 and level 2 fair value hierarchies

During the year, there were no transfers between level 1 and level 2 fair value hierarchies for recurring fair value measurements.

E2-1 Fair value measurement (continued)

Valuation techniques

Infrastructure, property, plant and equipment (IPPE)

Plant and Equipment, Office Equipment and Furniture and Fittings

Plant and Equipment, Office Equipment and Furniture and Fittings are valued at cost but are disclosed at fair value in the notes. The carrying amount of these assets is assumed to approximate fair value due to the nature of the items. Examples of assets within these classes are as follows:

- Plant and Equipment Graders, trucks, rollers, tractors and motor vehicles.
- · Office Equipment Computers, photocopiers, calculators etc.
- Furniture & Fittings Chairs, desks and display boards.

There has been no change to the valuation process during the reporting period.

Operational and Community Land

Operational and Community Land are based on either the Land Value provided by the Valuer-General or where the Valuer-General did not provide a Land Value having regard to the highest and best use for the land. Operational Land is based on the Valuer value as these are representative of the actual market values in the Coonamble Shire LGA. As these rates were not considered to be observable market evidence they have been classified as level 3.

There has been no change to the valuation process during the reporting period.

Buildings - Non-Specialised and Specialised

Non-Specialised and Specialised Buildings were revalued utilising APV Valuers & Asset Management consultants during the 2022/2023 financial year with an effective date of 30/06/2023. To ensure the appropriate carrying fair value, Council have applied the indicies as provided by APV Valuers and Asset Management Consultants, to the desktop valuation completed at 30/06/2024.

Depending on the specific asset the valuation approach may have included the adoption of a singular or multiple techniques. - The Market approach has been applied where there is a principal market which provides observable evidence of the Fair Value of the asset

- The income approach has been applied for assets where the income generating capability of the asset provides the best estimate of the assets Fair Value

- The Cost approach was used for assets which are not commonly traded. Typically, these include assets that public and not-for-profit sector entities use to provide services to the public for no or minimal charge

There has been no change to the valuation process during the reporting period

Other Structures

Other Structures were also revalued utilising APV Valuers & Asset Management consultants during the 2022/2023 financial year with an effective date of 30/06/2023. To ensure the appropriate carrying fair value, Council has applied the indicies as provided by APV Valuers and Asset Management Consultants, to the desktop valuation completed at 30/06/2024.

The various asset types identified included Airport Assets, Fences, Hardstand and Internal Roads, Landscaping, Lighting, Miscellaneous, Park Assets, Pool Assets, Saleyards and Sporting Equipment.

Depending on the specific asset the valuation approach may have included the adoption of a singular or multiple techniques. - The Market approach has been applied where there is a principal Market which provides observable evidence of the Fair Value of the asset

- The income approach has been applied for assets where the income generating capability of the asset provides the best estimate of the assets Fair Value

- The Cost approach was used for assets which are not commonly traded. Typically these include assets that public and notfor-profit sector entities use to provide services to the public for no or minimal charge

There has been no change to the valuation process during the reporting period.

Roads

Roads were revalued utilising APV Valuers & Asset Management consultants during the 2023/2024 financial year with an effective date of 30/06/2024.

continued on next page ...

Coonamble Shire Council | Page 65 of 96

E2-1 Fair value measurement (continued)

Roads comprise road carriageway, roadside shoulders and kerb and gutter. No market-based evidence (Level 2) inputs are available therefore Level 3 valuation inputs were used for this class.

Bridges

Bridges were also revalued utilising APV Valuers & Asset Management consultants during the 2023/2024 financial year with an effective date of 30/06/2024.

While all bridges were physically inspected and unit rates based on square metres were used there was no reliable market evidence (Level 2) as other inputs (such as estimates of residual value and pattern of consumption) require extensive professional judgement that impacts significantly on the final determination of fair value.

There has been no change to the valuation process during the reporting period.

Footpaths

Footpaths were also revalued utilising APV Valuers & Asset Management consultants during the 2023/2024 financial year with an effective date of 30/06/2024.

There has been no change to the valuation process during the reporting period.

Drainage Infrastructure

Drainage Infrastructure Assets were revluaed utilising APV Valuers & Asset Management consultants during the 2023/2024 financial year with an effective date of 30/06/2024.

Assets within this class comprise culverts, open channels, storm water pipes, pits and other storm water structures.

The 'Cost Approach' estimated the replacement cost for each asset by componentising the assets into significant parts with different useful lives and taking into account a range of factors. While the unit rates based on linear metres of certain diameter pipes and prices per pit or similar could be supported from market evidence (Level 2) other inputs (such as estimates of pattern of consumption, residual value, asset condition and useful life) required extensive professional judgement and impacted significantly on the final determination of fair value. Additionally due to limitations in the historical records of very long lived assets there is uncertainty regarding the actual design, specifications and dimensions of some assets.

There has been no change to the valuation process during the reporting period.

Water Supply Network

Assets within this class comprise reservoirs, pumping stations and, water pipelines.

The 'Cost Approach' estimated the replacement cost for each asset by componentising the assets into significant parts with different useful lives and taking into account a range of factors. While the unit rates based on linear metres of certain diameter pipes and prices per pit or similar may be supported from market evidence (Level 2) other inputs (such as estimates of pattern of consumption, residual value, asset condition and useful life) required extensive professional judgement and impacted significantly on the final determination of fair value. Additionally due to limitations in the historical records of very long lived assets there is uncertainty regarding the actual design, specifications and dimensions of some assets.

These assets were revalued by APV Valuers Pty Ltd with effective date of 30 June 2022. To ensure the appropriate carrying fair value, Council have applied the indicies as provided by APV Valuers and Asset Management consultants, to the desktop valuation complated at 30/06/2024.

Sewerage Network

Assets within this class comprise treatment works, pumping stations and, sewerage mains.

The 'Cost Approach' estimated the replacement cost for each asset by componentising the assets into significant parts with different useful lives and taking into account a range of factors. While the unit rates based on linear metres of certain diameter pipes and prices per pit or similar may be supported from market evidence (Level 2) other inputs (such as estimates of pattern of consumption, residual value, asset condition and useful life) required extensive professional judgement and impacted significantly on the final determination of fair value. Additionally due to limitations in the historical records of very long lived assets there is uncertainty regarding the actual design, specifications and dimensions of some assets.

These assets were revalued by APV Valuers Pty Ltd with effective date of 30 June 2022. To ensure the appropriate carrying fair value Council have applied the indicies as provided by APV Valuers and Asset Management consultants, to the desktop valuation completed at 30/06/2024.

continued on next page ...

Coonamble Shire Council | Page 66 of 96

E2-1 Fair value measurement (continued)

Swimming Pools

Assets within this class comprise Council's outdoor swimming pool. The swimming pool was valued externally by APV Valuers & Asset Management with an effective date of 30/06/2023. The approach estimated the replacement cost for each pool by componentising its significant parts.

While some elements of gross replacement values may be supported from market evidence (Level 2 input) other inputs (such as estimates of pattern of consumption, residual value, asset condition and useful life) required extensive professional judgement and impacted significantly on the final determination of fair value.

Previously these assets had been valued internally by Council staff.

Bulk Earthworks/Land Improvements

Assets within this class comprise Bulk Earthworks, turf surfaces, irrigation and other miscellaneous land improvements. All assets in this class were valued in-house by experienced engineering staff. To ensure fair value of these assets are recorded, these assets were indexed by the appropriate indices as supplied to Council by APV Vaulers & Asset Management.

While some elements of gross replacement values may be supported from market evidence (Level 2 input) other inputs (such as estimates of pattern of consumption, residual value, asset condition and useful life) required extensive professional judgement and impacted significantly on the final determination of fair value.

This asset class will be revalued through the 2024/2025 financial year, with any change in value recorded to ensure the fair value of the assets is recorded.

continued on next page ...

Coonamble Shire Council | Page 67 of 96

E2-1 Fair value measurement (continued)

Fair value measurements using significant unobservable inputs (level 3)

Significant unobservable valuation inputs used (for level 3 asset classes) and their relationship to fair value.

The following table summarises the quantitative information relating to the significant unobservable inputs used in deriving the various level 3 asset class fair values.

	Valuation technique/s	Unobservable inputs
Infrastructure, property, plant and	l equipment	
Buildings non specialised	A combination of the market approach and the cost approach has been used by external consultants to approximate fair value	Gross replacement cost, Asset condition, Remaining useful life, Residual value
Buildings Specialised	A combination of the market approach and the cost approach has been used by external consultants to approximate fair value	Gross replacement cost, Asset condition, Remaining useful life, Residual value
Other Structures	Cost approach has been used to approximate fair value	Gross replacement cost, Asset condition, Remaining useful life, Residual value
Road Infrastructure	Cost approach used to approximate fair value	Gross replacement cost, Asset condition, Remaining useful life, Residual value
Stormwater drainage	Cost approach used to approximate fair value	Gross replacement cost, Asset condition, Remaining useful life, Residual value
Water Supply	Cost approach used to approximate fair value	Gross replacement cost, Asset condition, Remaining useful life, Residual value
Sewerage network	Cost approach used to approximate fair value	Gross replacement cost, Asset condition, Remaining useful life, Residual value
Plant & Equipment	Cost approach used to approximate fair value	Gross replacement cost, Remaining useful life, Residual value
Operational land	Land values obtained from the NSW Valuer General	Land value based on price per square meter
Community land	Land values obtained from the NSW Valuer General	Land value based on price per square meter
Crown Land	Land values obtained from the NSW Valuer General	Land value based on price per square meter
Bulk Earthworks	Cost approach used to approximate fair value	Gross replacement cost, Asset condition, Remaining useful life, Residual value
Land Improvements	Cost approach used to approximate fair value.	Gross replacement cost, Asset condition, Remaining useful life, Residual value
Quarry Assets	Cost approach used to approximate fair value.	Gross replacement cost, Asset condition, Remaining useful life, Residual value

continued on next page ...

Coonamble Shire Council | Page 68 of 96

E2-1 Fair value measurement (continued)

A reconciliation of the movements in recurring fair value measurements allocated to Level 3 of the hierarchy is provided below:

	Water supply	y network	Sewerage network Plant and equipment			Operational / Crown Land		
	2024	2023	2024	2023	2024	2023	2024	2023
	\$ '000	\$ '000	\$ '000	\$ '000	\$ '000	\$ '000	\$ '000	\$ '000
Opening balance	19,067	17,468	17,802	17,306	4,831	4,356	3,148	2,498
Total gains or losses for the period					-		-	
Other movements								
Purchases (GBV)	976	587	214	158	5,995	1,796	362	29
Disposals (WDV)	-	-	_	_	(268)	(248)	-	_
Depreciation and impairment	(462)	(421)	(400)	(370)	(1,392)	(1,072)	-	-
Revaluation increment to					,			
ARR	90	1,433	817	707	674	-	68	621
Rounding & other movement	-	_	-	1	-	(1)	-	-
Closing balance	19,671	19,067	18,433	17,802	9,840	4,831	3,578	3,148

	Community	/ Crown	Land imp	orove-			Buildii non	0
	Land	d	ment	s	Bulk earth	works	special	ised
	2024	2023	2024	2023	2024	2023	2024	2023
	\$ '000	\$ '000	\$ '000	\$ '000	\$ '000	\$ '000	\$ '000	\$ '000
Opening balance	1,923	1,493	907	854	9,269	8,503	3,549	2,999
Total gains or losses for the period								
Other movements								
Transfers from/(to) another								
asset class	-	_	-	_	-	_	(566)	50
Purchases (GBV)	-	_	130	72	-	_	339	97
Depreciation and impairment	_	_	(21)	(19)	_	_	(86)	(86)
Revaluation increment to			()	(-)			()	()
ARR	-	430	-	_	-	765	(297)	489
Rounding & other movement	-	_	_	-	-	1	_	_
Closing balance	1,923	1,923	1,016	907	9,269	9,269	2,939	3,549

continued on next page ...

Coonamble Shire Council | Page 69 of 96

E2-1 Fair value measurement (continued)

	Building specialised		Other stru	Other structures		Roads infrastructure		Stormwater drainage	
	2024	2023	2024	2023	2024	2023	2024	2023	
	\$ '000	\$ '000	\$ '000	\$ '000	\$ '000	\$ '000	\$ '000	\$ '000	
Opening balance	21,739	20,752	18,898	15,510	225,158	211,727	8,056	7,395	
Total gains or losses for the period									
Other movements									
Transfers from/(to) another									
asset class	610	(50)	-	_	-	_	-	-	
Purchases (GBV)	1,637	280	1,182	639	9,144	2,801	35	41	
Depreciation and impairment	(592)	(504)	(552)	(460)	(3,859)	(3,615)	(180)	(160)	
Revaluation increment to	. ,	. ,	. ,				. ,	. ,	
ARR	256	1,260	528	3,208	61,951	14,246	(130)	781	
Rounding & other movement	-	1	-	1	-	(1)	-	(1)	
Closing balance	23,650	21,739	20,056	18,898	292,394	225,158	7,781	8,056	

	Quarry assets		Total	
	2024	2023	2024	2023
	\$ '000	\$ '000	\$ '000	\$ '000
Opening balance	549	_	334,896	310,861
Transfers from/(to) another asset class	-	_	44	_
Purchases (GBV)	-	_	20,014	6,500
Disposals (WDV)	-	_	(268)	(248)
Depreciation and impairment	(39)	_	(7,583)	(6,707)
Revaluation increment to ARR	-	_	63,957	23,940
Rounding & other movement	200	549	200	550
Closing balance	710	549	411,260	334,896

Information relating to the transfers into and out of the level 3 fair valuation hierarchy includes:

Following the desktop revaluation of Council Buildings and other structures as at 30/6/2019 by external consultants a number of buildings, 8 in total, were valued based on observable market evidence (level 2). Level 2 input was adjusted in line with the basis of valuation.

Highest and best use

All of Council's non-financial assets are considered as being utilised for their highest and best use.

Coonamble Shire Council | Page 70 of 96

E3-1 Contingencies

The following assets and liabilities do not qualify for recognition in the Statement of Financial Position, but their knowledge and disclosure is considered relevant to the users of Council's financial report.

LIABILITIES NOT RECOGNISED

1. Guarantees

(i) Defined benefit superannuation contribution plans

Council is party to an Industry Defined Benefit Plan under the Local Government Superannuation Scheme, named The Local Government Superannuation Scheme – Pool B (the Scheme) which is a defined benefit plan that has been deemed to be a 'multi-employer fund' for purposes of AASB119 Employee Benefits for the following reasons:

- Assets are not segregated within the sub-group according to the employees of each sponsoring employer.

- The contribution rates have been the same for all sponsoring employers. That is, contribution rates have not varied for each sponsoring employer according to the experience relating to the employees of that sponsoring employer.

- Benefits for employees of all sponsoring employers are determined according to the same formulae and without regard to the sponsoring employer.

- The same actuarial assumptions are currently used in respect of the employees of each sponsoring employer.

Given the factors above, each sponsoring employer is exposed to the actuarial risks associated with current and former employees of other sponsoring employers, and hence shares in the associated gains and losses (to the extent that they are not borne by members).

Description of the funding arrangements.

Pooled Employers are required to pay future service employer contributions and past service employer contributions to the Fund.

The future service employer contributions were determined using the new entrant rate method under which a contribution rate sufficient to fund the total benefits over the working life-time of a typical new entrant is calculated. The current future service employer contribution rates are:

Division B	1.9 times member contributions for non-180 Point Members; Nil for 180 Point Members*
Division C	2.5% salaries
Division D	1.64 times member contributions

* For 180 Point Members, Employers are required to contribute 8.5% of salaries for the year ending 30 June 2024 (increasing to 9.0% in line with the increase in Superannuation Guarantee) to these members' accumulation accounts, which are paid in addition to members' defined benefits.

The past service contribution for each Pooled Employer is a share of the total past service contributions of \$20.0 million per annum for 1 January 2022 to 31 December 2024, apportioned according to each employer's share of the accrued liabilities as at 30 June 2024. These past service contributions are used to maintain the adequacy of the funding position for the accrued liabilities.

The adequacy of contributions is assessed at each triennial actuarial investigation and monitored annually between triennials.

Description of the extent to which Council can be liable to the plan for other Council's obligations under the terms and conditions of the multi-employer plan

As stated above, each sponsoring employer (Council) is exposed to the actuarial risks associated with current and former employees of other sponsoring employers and hence shares in the associated gains and losses.

However, there is no relief under the Fund's trust deed for employers to walk away from their defined benefit obligations. Under limited circumstances, an employer may withdraw from the plan when there are no active members, on full payment of outstanding additional contributions. There is no provision for allocation of any surplus which may be present at the date of withdrawal of the Council.

There are no specific provisions under the Fund's trust deed dealing with deficits or surplus on wind-up.

continued on next page ...

Coonamble Shire Council | Page 71 of 96

E3-1 Contingencies (continued)

The amount of Council employer contributions to the defined benefit section of the Local Government Superannuation Scheme and recognised as an expense for the year ending 30 June 2024 was \$75,597.62. The last formal valuation of the Scheme was performed by the Fund Actuary, Richard Boyfield FIAA as at 30 June 2023.

The amount of additional contributions included in the total employer contribution advised above is \$18,676.18. Council's expected contribution to the plan for the next annual reporting period is \$55,983.34.

The estimated employer reserves financial position for the Pooled Employers at 30 June 2024 is:

Employer reserves only *	\$millions	Asset Coverage
Assets	2,237.5	
Past Service Liabilities	2,141.9	104.5%
Vested Benefits	2,159.8	103.6%

* excluding member accounts and reserves in both assets and liabilities.

The share of any funding surplus or deficit that is broadly attributed to Council is estimated to be in the order of 0.19% as at 30 June 2024.

Council's share of that deficiency cannot be accurately calculated as the Scheme is a mutual arrangement where assets and liabilities are pooled together for all member councils. For this reason, no liability for the deficiency has been recognised in Council's accounts. Council has a possible obligation that may arise should the Scheme require immediate payment to correct the deficiency.

The key economic long term assumptions used to calculate the present value of accrued benefits are:

Investment return	6.0% per annum
Salary inflation *	3.5% per annum
Increase in CPI	3.5% for FY23/24
	2.5% per annum thereafter

* Plus promotional increases

The contribution requirements may vary from the current rates if the overall sub-group experience is not in line with the actuarial assumptions in determining the funding program; however, any adjustment to the funding program would be the same for all sponsoring employers in the Pooled Employers group.

(ii) Statewide Limited

Council is a member of Statewide Mutual, a mutual pool scheme providing liability insurance to local government.

Membership includes the potential to share in either the net assets or liabilities of the fund depending on its past performance. Council's share of the net assets or liabilities reflects Council's contributions to the pool and the result of insurance claims within each of the fund years.

The future realisation and finalisation of claims incurred but not reported to 30 June this year may result in future liabilities or benefits as a result of past events that Council will be required to fund or share in respectively.

(iii) StateCover Limited

Council is a member of StateCover Mutual Limited and holds a partly paid share in the entity.

StateCover is a company providing workers compensation insurance cover to the NSW local government industry and specifically Council.

Council has a contingent liability to contribute further equity in the event of the erosion of the company's capital base as a result of the company's past performance and/or claims experience or as a result of any increased prudential requirements from APRA.

These future equity contributions would be required to maintain the company's minimum level of net assets in accordance with its licence requirements.

(iv) Other guarantees

Council has provided no other guarantees other than those listed above.

continued on next page ...

Coonamble Shire Council | Page 72 of 96

E3-1 Contingencies (continued)

2. Other liabilities

(i) Third party claims

The Council is involved from time to time in various claims incidental to the ordinary course of business including claims for damages relating to its services.

Council believes that it is appropriately covered for all claims through its insurance coverage and does not expect any material liabilities to eventuate.

(ii) Garbage Depot Reinstatement

Garbage is disposed of in pits at the Coonamble Depot. When a new pit is required the old pit is reinstated at the same time as the digging of the new pit. As a result reinstatement costs are expensed each year. Should current practices change, it will be necessary to consider the need to establish a Garbage Depot Remediation provision.

(iii) Gravel Pits Reinstatement

Council's practice with regard to remediation of road reserve and private property gravel pits to construct water storage for future road maintenance or a farm dam in return for the use of material where feasible. If this is not feasible for whatever reason then the pit is scarified and seeded upon completion of works undertaken and expensed accordingly, therefor future remediation costs are zero.

ASSETS NOT RECOGNISED

(i) Infringement notices/fines

Fines and penalty income, the result of Council issuing infringement notices is followed up and collected by the Infringement Processing Bureau.

Council's revenue recognition policy for such income is to account for it as revenue on receipt.

Accordingly, at year end, there is a potential asset due to Council representing issued but unpaid infringement notices.

Due to the limited information available on the status, value and duration of outstanding notices, Council is unable to determine the value of outstanding income.

F People and relationships

- F1 Related party disclosures
- F1-1 Key management personnel (KMP)

Key management personnel (KMP) of the council are those persons having the authority and responsibility for planning, directing and controlling the activities of the council, directly or indirectly.

The aggregate amount of KMP compensation included in the Income Statement is:

2024	
	2023
\$ 000	\$ '000
783	580
74	59
27	35
	13
884	687
	74 27 —

continued on next page ...

Coonamble Shire Council | Page 74 of 96

F1-1 Key management personnel (KMP) (continued)

Other transactions with KMP and their related parties

Council has determined that transactions at arm's length between KMP and Council as part of Council delivering a public service objective (e.g. access to library or Council swimming pool by KMP) will not be disclosed.

Nature of the transaction	Ref	Transactions during the year \$ '000	Outstanding balances including commitments \$'000	Terms and conditions	Impairment provision on outstanding balances \$ '000	Impairment expense \$ '000
2024						
Provision of Contract Services	3	203	-		-	_
Provision of Information Technology Equipment	4	42	-		-	_
Provision of long-term accommodation	5	14	-		-	-
2023						
Quarry Sales	1	11	-		-	_
Provision of short-term accommodation	2	31	-		-	_
Provision of Contract Services	3	12	-		-	_
Provision of Information Technology Equipment	4	32	_		_	_

1 Council supplies various materials from its Quarry operations to the public. A KMP is an owner operator of a business that purchases product from the Quarry. All product is sold as per Council's adopted fees and charges

- 2 During the 2022/23 Financial year, Council was required to source short term accommodation as part of its operations . In accordance with Council's procurement policy quotations were sought and quotations received with the works awarded in accordance with normal commercial terms. A KMP is an owner of one of the businesses that provided Council with accommodation.
- 3 As per Council's Operational Budget and Plan, Council was required to engage contractors to provide various contract services for Council throughout the year. In accordance with Council's adopted procurement policy quotations were sought and received with the works awarded in accordance with normal commercial terms. Of these contractors awarded works one (1) was controlled by either a KMP or a close relative of a KMP.
- 4 As per Council's Operational Budget and Plan, Council was required to procure quantities of I.T equipment from various suppliers throughout the year. In accordance with Council's adopted procurement policy quotations were sought and received with the works awarded in accordance with normal commercial terms. Of these suppliers awarded Council orders, one (1) was controlled by a close relative of a KMP.
- 5 During the 2023/2024 Operational year, due to a shortfall in Council provided accommodation, Council was required to source additional housing to accommodate Council staff. A KMP is the owner of one the premises rented by Council.

Coonamble Shire Council | Page 75 of 96

F1-2 Councillor and Mayoral fees and associated expenses

	2024	2023
	\$ '000	\$ '000
The aggregate amount of Councillor and Mayoral fees and associated expenses included in materials and services expenses in the Income Statement are:		
Mayoral fee	23	22
Councillors' fees	88	104
Other Councillors' expenses (including Mayor)	84	73
Total	195	199

Coonamble Shire Council | Page 76 of 96

F1-3 Other related parties

	Ref	Transactions during the year \$ '000	Outstanding balances including commitments \$ '000	Terms and conditions	Impairment provision on outstanding balances \$ '000	Impairment expense \$ '000
2024						
Library Services	1	14	-	Membership of Library Co-op	-	-
2023						
Library Services	1	13	-	Membership of Library Co-op	-	-

1 Council is a member of a Joint venture being the North Western Library Co-operative with three other Councils, each council contributes and equal amount to the joint venture each year for the operation of the service which is to purchase books and e-resources for the benefit of the residents and ratepayers in the four local government areas.

Coonamble Shire Council | Page 77 of 96

F2 Other relationships

F2-1 Audit fees

2024 \$ '000	2023 \$ '000
404	73

Coonamble Shire Council | Page 78 of 96

G Other matters

G1-1 Statement of Cash Flows information

Reconciliation of Operating Result

	2024	2023
	\$ '000	\$ '000
Net operating result from Income Statement	11,089	7,684
Add / (less) non-cash items:		
Depreciation and amortisation	7,669	6,760
(Gain) / loss on disposal of assets	(835)	(133)
Share of net (profits)/losses of associates/joint ventures using the equity method	(14)	(13)
Movements in operating assets and liabilities and other cash items:		
(Increase) / decrease of receivables	(3,017)	(4,600)
(Increase) / decrease of inventories	(326)	(588)
(Increase) / decrease of other current assets	(134)	(99)
Increase / (decrease) in payables	10	304
Increase / (decrease) in other accrued expenses payable	114	113
Increase / (decrease) in other liabilities	(35)	94
Increase / (decrease) in contract liabilities	323	4,697
Increase / (decrease) in employee benefit provision	425	(206)
Net cash flows from operating activities	15,269	14,013

Coonamble Shire Council | Page 79 of 96

G2-1 Commitments

Capital commitments (exclusive of GST)

	2024 \$ '000	2023 \$ '000
Capital expenditure committed for at the reporting date but not recognised in the financial statements as liabilities:		
Property, plant and equipment		
Buildings	2,453	1,339
Plant and equipment	50	3,929
Water Infrastructure	178	80
Sewer Infrastructure	583	210
Other Structures	1,115	1,237
Road infrastructure	10,086	7,867
Total commitments	14,465	14,662
These expenditures are payable as follows:		
Within the next year	10,614	14,662
Later than one year and not later than 5 years	3,851	_
Total payable	14,465	14,662
Sources for funding of capital commitments:		
Unrestricted general funds	380	72
Future grants and contributions	4,245	2,593
Unexpended grants	8,282	6,960
Externally restricted reserves	881	290
Internally restricted reserves	477	4,310
Unexpended loans	200	437
Total sources of funding	14,465	14,662

Details of capital commitments

The capital commitments relate primarily to the completion of the following grant funded programslisted below, coupled with the completion of planned upgrades to Council's water and sewer infrastructure.

• Regional Emergency Road Repair Fund.

- Regional and Local Roads Repair Program.
- Local Roads and Community Infrastructure Program.
- Roads of Strategic Importance Program.
- Stronger Country Communities Fund Program.

Coonamble Shire Council | Page 80 of 96

G3-1 Events occurring after the reporting date

There are no other known events after the reporting period which would give rise to a material impact on the reported results or financial position.

Coonamble Shire Council | Page 81 of 96

G4 Statement of performance measures

G4-1 Statement of performance measures - consolidated results

	Amounts	Indicator	Indic	ators	Benchmark
\$ '000	2024	2024	2023	2022	
1. Operating performance ratio					
Total continuing operating revenue excluding capital grants and contributions less operating expenses ^{1, 2}	1,336	4.27%	13.80%	13.33%	> 0.00%
Total continuing operating revenue excluding capital grants and contributions ¹	31,256				
2. Own source operating revenue ratio					
Total continuing operating revenue excluding all grants and contributions ¹ Total continuing operating revenue ¹	<u> </u>	44.32%	50.60%	52.20%	> 60.00%
	40,100				
3. Unrestricted current ratio Current assets less all external restrictions	25,265				
Current liabilities less specific purpose liabilities	4,709	5.37x	6.21x	7.09x	> 1.50x
4. Debt service cover ratio					
Operating result before capital excluding interest and depreciation/impairment/amortisation ¹ Principal repayments (Statement of Cash Flows) plus borrowing costs (Income Statement)	<u>9,030</u> 109	82.84x	102.63x	112.93x	> 2.00x
5. Rates and annual charges outstanding					
percentage					
Rates and annual charges outstanding	1,012	11.94%	9.89%	9.97%	< 10.00%
Rates and annual charges collectable	8,479				
6. Cash expense cover ratio					
Current year's cash and cash equivalents plus all term deposits	29,463	13.76	20.01	24.21	> 3.00
Monthly payments from cash flow of operating and financing activities	2,141	months	months	months	months

(1) Excludes fair value increments on investment properties, reversal of revaluation decrements, reversal of impairment losses on receivables, net gain on sale of assets and net share of interests in joint ventures and associates using the equity method and includes pensioner rate subsidies

⁽²⁾ Excludes impairment/revaluation decrements of IPPE, fair value decrements on investment properties, net loss on disposal of assets and net loss on share of interests in joint ventures and associates using the equity method

Coonamble Shire Council | Page 82 of 96

G4-2 Statement of performance measures by fund

	General Indicators ³		Water Indicators		Sewer Indicators		Benchmark
\$ '000	2024	2023	2024	2023	2024	2023	
1. Operating performance ratio							
Total continuing operating revenue excluding capital grants and contributions less operating expenses ^{1,2}	2.03%	13.71%	25.23%	8.24%	14.83%	26.54%	> 0.00%
Total continuing operating revenue excluding capital grants and contributions ¹							
2. Own source operating revenue ratio							
Total continuing operating revenue excluding capital grants and contributions ¹	- 38.92%	45.76%	95.38%	97.15%	99.52%	95.61%	> 60.00%
Total continuing operating revenue 1	50.5270	40.1070	00.0070	57.1070	33.3270	00.0170	- 00.0070
3. Unrestricted current ratio							
Current assets less all external restrictions	– 5.37x	6.21x	23.59x	13.09x	77.77x	112.04x	> 1.50x
Current liabilities less specific purpose liabilities	0.07X	0.217	20.000	10.000		112.047	- 1.00X
4. Debt service cover ratio							
Operating result before capital excluding interest and							
depreciation/impairment/amortisation ¹ Principal repayments (Statement of Cash Flows) plus borrowing costs (Income	- 67.83x	91.04x	00	∞	~	00	> 2.00x
Statement)							
5. Rates and annual charges outstanding percentage							
Rates and annual charges outstanding	0.40%	= 0004	45 400/	15 0000	05.00%	10.110	10.000/
Rates and annual charges collectable	- 9.42%	7.29%	15.19%	15.69%	25.00%	19.41%	< 10.00%
6. Cash expense cover ratio							
Current year's cash and cash equivalents plus all term deposits	10.43	16.68	37.62	60.09	74.01	80.18	> 3.00
Monthly payments from cash flow of operating and financing activities	months	months	months	months	months	months	months
(4) (2) Defer to Notes at Note C4.4 above							

(1) - (2) Refer to Notes at Note G4-1 above.

(3) General fund refers to all of Council's activites except for its water and sewer activities which are listed separately.

Coonamble Shire Council | Page 83 of 96

End of the audited financial statements

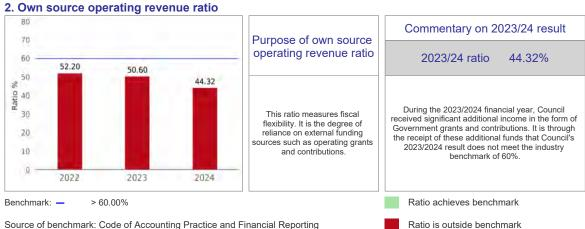
Coonamble Shire Council | Page 84 of 96

Н Additional Council disclosures (unaudited)

Statement of performance measures - consolidated results (graphs) H1-1



Source of benchmark: Code of Accounting Practice and Financial Reporting



Source of benchmark: Code of Accounting Practice and Financial Reporting

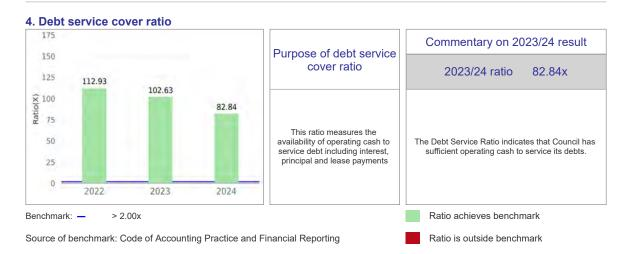


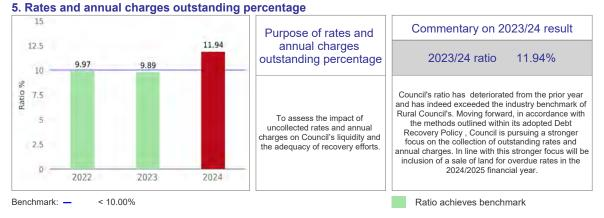
3. Unrestricted current ratio

continued on next page ...

Coonamble Shire Council | Page 85 of 96

H1-1 Statement of performance measures – consolidated results (graphs) (continued)





Source of benchmark: Code of Accounting Practice and Financial Reporting



6. Cash expense cover ratio

Coonamble Shire Council | Page 86 of 96

Ratio is outside benchmark

Coonamble Shire Council | Notes to the Financial Statements 30 June 2024

H1-2 Council information and contact details

Principal place of business: 80 Castlereagh Street Coonamble NSW 2829

Contact details

Mailing Address: PO Box 249 Coonamble NSW 2829

Telephone: 02 68271900 Facsimile: 02 68221626

Officers

Paul Gallagher General Manager

Bruce Quarmby Responsible Accounting Officer

Auditors Auditor General of NSW

Other information

ABN: 19 499 848 443

Opening hours: 8:30am - 5:00pm Monday to Friday

Internet: www.coonambleshire.nsw.gov.au council@coonambleshire.nsw.gov.au Email:

Elected members

Cr. Tim Horan Mayor

Councillors Cr. Adam Cohen (Deputy Mayor) Cr. Pat Cullen Cr. Barbara Deans Cr. Bill Fisher (Deputy Mayor)

- Cr. Terry Lees Cr. Brian Sommerville



INDEPENDENT AUDITOR'S REPORT

Report on the general purpose financial statements

Coonamble Shire Council

To the Councillors of Coonamble Shire Council

Opinion

I have audited the accompanying financial statements of Coonamble Shire Council (the Council), which comprise the Statement by Councillors and Management, the Income Statement and Statement of Comprehensive Income for the year ended 30 June 2024, the Statement of Financial Position as at 30 June 2024, the Statement of Changes in Equity and Statement of Cash Flows for the year then ended, and notes to the financial statements, including material accounting policy information and other explanatory information.

In my opinion:

- the Council's accounting records have been kept in accordance with the requirements of the *Local Government Act 1993*, Chapter 13, Part 3, Division 2 (the Division)
- the financial statements:
 - have been prepared, in all material respects, in accordance with the requirements of this Division
 - are consistent with the Council's accounting records
 - present fairly, in all material respects, the financial position of the Council as at 30 June 2024, and of its financial performance and its cash flows for the year then ended in accordance with Australian Accounting Standards
- all information relevant to the conduct of the audit has been obtained
- no material deficiencies in the accounting records or financial statements have come to light during the audit.

My opinion should be read in conjunction with the rest of this report.

Basis for Opinion

I conducted my audit in accordance with Australian Auditing Standards. My responsibilities under the standards are described in the 'Auditor's Responsibilities for the Audit of the Financial Statements' section of my report.

I am independent of the Council in accordance with the requirements of the:

- Australian Auditing Standards
- Accounting Professional and Ethical Standards Board's APES 110 'Code of Ethics for Professional Accountants (including Independence Standards)' (APES 110).

Level 19, Darling Park Tower 2, 201 Sussex Street, Sydney NSW 2000 GPO Box 12, Sydney NSW 2001 | t 02 9275 7101 | mail@audit.nsw.gov.au | audit.nsw.gov.au

OFFICIAL

Coonamble Shire Council | Page 88 of 96

Parliament promotes independence by ensuring the Auditor-General and the Audit Office of New South Wales are not compromised in their roles by:

- providing that only Parliament, and not the executive government, can remove an Auditor-General
- mandating the Auditor-General as auditor of councils
- precluding the Auditor-General from providing non-audit services.

I have fulfilled my other ethical responsibilities in accordance with APES 110.

I believe the audit evidence I have obtained is sufficient and appropriate to provide a basis for my audit opinion.

Other Information

The Council's annual report for the year ended 30 June 2024 includes other information in addition to the financial statements and my Independent Auditor's Report thereon. The Councillors are responsible for the other information. At the date of this Independent Auditor's Report, the other information I have received comprise the special purpose financial statements and Special Schedules (the Schedules).

My opinion on the financial statements does not cover the other information. Accordingly, I do not express any form of assurance conclusion on the other information. However, as required by the *Local Government Act 1993*, I have separately expressed an opinion on the special purpose financial statements and Special Schedule - Permissible income for general rates.

In connection with my audit of the financial statements, my responsibility is to read the other information and, in doing so, consider whether the other information is materially inconsistent with the financial statements or my knowledge obtained in the audit, or otherwise appears to be materially misstated.

If, based on the work I have performed, I conclude there is a material misstatement of the other information, I must report that fact.

I have nothing to report in this regard.

The Councillors' Responsibilities for the Financial Statements

The Councillors are responsible for the preparation and fair presentation of the financial statements in accordance with Australian Accounting Standards and the *Local Government Act 1993* and for such internal control as the Councillors determine is necessary to enable the preparation and fair presentation of the financial statements that are free from material misstatement, whether due to fraud or error.

In preparing the financial statements, the Councillors are responsible for assessing the Council's ability to continue as a going concern, disclosing, as applicable, matters related to going concern and using the going concern basis of accounting.

Auditor's Responsibilities for the Audit of the Financial Statements

My objectives are to:

- obtain reasonable assurance about whether the financial statements as a whole are free from material misstatement, whether due to fraud or error
- issue an Independent Auditor's Report including my opinion.

Reasonable assurance is a high level of assurance, but does not guarantee an audit conducted in accordance with Australian Auditing Standards will always detect material misstatements. Misstatements can arise from fraud or error. Misstatements are considered material if, individually or in aggregate, they could reasonably be expected to influence the economic decisions users take based on the financial statements.

OFFICIAL

Coonamble Shire Council | Page 89 of 96

A description of my responsibilities for the audit of the financial statements is located at the Auditing and Assurance Standards Board website at: www.auasb.gov.au/auditors responsibilities/ar4.pdf. The description forms part of my auditor's report.

The scope of my audit does not include, nor provide assurance:

- that the Council carried out its activities effectively, efficiently and economically
- on the Original Budget information included in the Income Statement, Statement of Cash Flows, and Note B5-1 'Material budget variations
- on the Special Schedules. A separate opinion has been provided on Special Schedule Permissible income for general rates
- about the security and controls over the electronic publication of the audited financial statements on any website where they may be presented
- about any other information which may have been hyperlinked to/from the financial statements.

Hong Wee Soh Delegate of the Auditor-General for New South Wales

31 October 2024 SYDNEY

OFFICIAL

Coonamble Shire Council | Page 90 of 96



Cr Daniel Keady Mayor Coonamble Shire Council PO BOX 249 COONAMBLE NSW 2829

Contact: Hong Wee Soh Phone no: 02 9275 7397 R008-2124742775-8826 Our ref:

31 October 2024

Dear Mayor

Report on the Conduct of the Audit

for the year ended 30 June 2024

Coonamble Shire Council

I have audited the general purpose financial statements (GPFS) of the Coonamble Shire Council (the Council) for the year ended 30 June 2024 as required by section 415 of the Local Government Act 1993 (the Act).

I expressed an unmodified opinion on the Council's GPFS.

This Report on the Conduct of the Audit (the Report) for the Council for the year ended 30 June 2024 is issued in accordance with section 417 of the Act. This Report should be read in conjunction with my audit opinion on the GPFS issued under section 417(2) of the Act.

INCOME STATEMENT

Operating result

	2024	2023	Variance
	\$m	\$m	%
Rates and annual charges revenue	7.5	7.1	5.6
Grants and contributions revenue	22.4	17.0	31.8
Operating result from continuing operations	11.1	7.7	44.2
Net operating result before capital grants and contributions	2.2	4.4	50.0

Level 19, Darling Park Tower 2, 201 Sussex Street, Sydney NSW 2000 GPO Box 12, Sydney NSW 2001 | 1 02 9275 7101 | mail@audit.nsw.gov.au | audit.nsw.gov.au

Coonamble Shire Council | Page 91 of 96

Rates and annual charges revenue (\$7.5 million) increased by \$0.4 million (5.6 per cent) in 2023–2024.

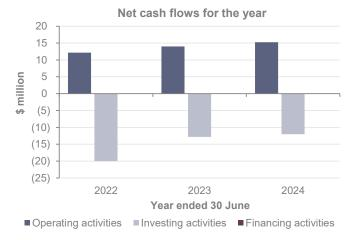
Grants and contributions revenue (\$22.4 million) increased by \$5.4 million (31.8 per cent) in 2024–2025. This was mainly due to an increase of \$5.7 million in the recognition of income for grant funded capital projects.

Council's operating result from continuing operations (\$11.1 million including the effect of depreciation and amortisation expense of \$7.7 million) was \$3.4 million higher than the 2022–23 result. This was mainly due to increased revenue from capital grants.

The net operating result before capital grants and contributions (\$2.2 million) was \$2.2 million lower than the 2022–23 result, which was mainly due to receiving 85 per cent of the financial assistance grants for 2024-25 in advance compared to 100 per cent in 2022-23.

STATEMENT OF CASH FLOWS

 The Statement of Cash Flows illustrates the movement of cash and cash equivalents during the year. Total cash increased by \$3.2 million to \$9.7 million at the end of the year.



FINANCIAL POSITION

Cash and investments

Cash and investments	2024	2023	Commentary
	\$m	\$m	
Total cash, cash equivalents and investments	29.5	37.8	Externally restricted balances comprise mainly of specific purpose unexpended grants – general fund, and water and sewerage funds.
Restricted cash and investments:			Internal allocations are determined by council policies
External restrictions	19.8	18.7	or decisions, which are subject to change.
Internal allocations	9.2	19.0	

PERFORMANCE

Performance measures

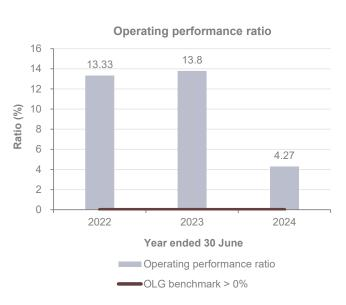
The following section provides an overview of the Council's performance against the performance measures and performance benchmarks set by the Office of Local Government (OLG) within the Department of Planning, Housing and Infrastructure.

2

Coonamble Shire Council | Page 92 of 96

Operating performance ratio

The Council met the OLG benchmark for the current reporting period. The 'operating performance ratio' measures how well council contained operating expenditure within operating revenue (excluding capital grants and contributions, fair value adjustments, and reversal of revaluation decrements). The benchmark set by OLG is greater than zero per cent.

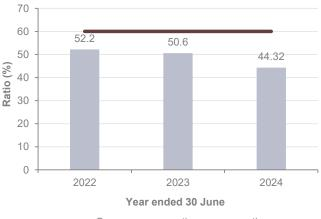


Own source operating revenue ratio

The Council did not meet the OLG benchmark for the current reporting period.

The 'own source operating revenue ratio' measures council's fiscal flexibility and the degree to which it relies on external funding sources such as operating grants and contributions. The benchmark set by OLG is greater than 60 per cent.

Own source operating revenue ratio

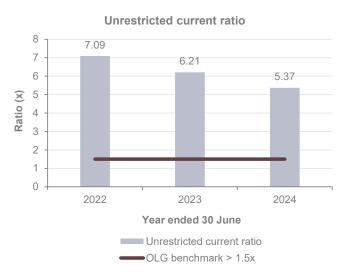


Own source operating revenue ratio
 OLG benchmark > 60%

Coonamble Shire Council | Page 93 of 96

Unrestricted current ratio

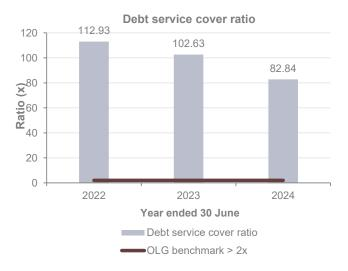
The Council met the OLG benchmark for the current reporting period. The 'unrestricted current ratio' is specific to local government and represents council's ability to meet its short-term obligations as they fall due. The benchmark set by OLG is greater than 1.5 times.



Debt service cover ratio

The Council met the OLG benchmark for the current reporting period.

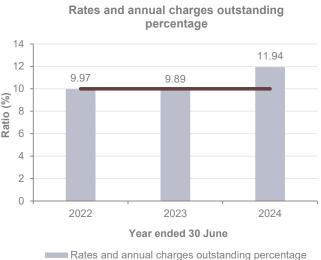
The 'debt service cover ratio' measures the operating cash to service debt including interest, principal and lease payments. The benchmark set by OLG is greater than two times.



Rates and annual charges outstanding percentage

The Council did not meet the OLG benchmark for the current reporting period.

The 'rates and annual charges outstanding percentage' assesses the impact of uncollected rates and annual charges on council's liquidity and the adequacy of debt recovery efforts. The benchmark set by OLG is less than 10 per cent for regional councils.

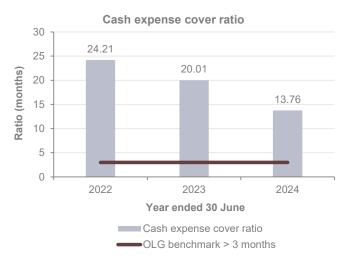


OLG benchmark < 10%</p>

Cash expense cover ratio

The Council met the OLG benchmark for the current reporting period.

This liquidity ratio indicates the number of months the council can continue paying for its immediate expenses without additional cash inflow. The benchmark set by OLG is greater than three months.



Infrastructure, property, plant and equipment renewals

- Council's asset renewal additions for the year were \$16.8 million compared to \$7.3 million for the prior year.
- The level of asset renewals during the year represented 220 per cent of the total depreciation expense (\$7.7 million) for the year.

Legislative compliance

My audit procedures did not identify any instances of non-compliance with the financial reporting requirements in Chapter 13, Part 3, Division 2 of the LG Act and the associated regulation or a material deficiency in the Council's accounting records or financial statements. The Council's:

- accounting records were maintained in a manner and form to allow the GPFS to be prepared and effectively audited
- staff provided all accounting records and information relevant to the audit.

5

Coonamble Shire Council | Page 95 of 96

The Council's:

- accounting records were maintained in a manner and form that facilitated the preparation and the effective audit of the GPFS
- staff provided all accounting records and information relevant to the audit.

Hong Wee Soh Associate Director, Financial Audit

Delegate of the Auditor-General for New South Wales

Coonamble Shire Council

SPECIAL PURPOSE FINANCIAL STATEMENTS for the year ended 30 June 2024



Coonamble Shire Council

Special Purpose Financial Statements for the year ended 30 June 2024

Contents	Page
Statement by Councillors and Management	3
Special Purpose Financial Statements:	
Income Statement of water supply business activity Income Statement of sewerage business activity Income Statement of Quarry	4 5 6
Statement of Financial Position of water supply business activity Statement of Financial Position of sewerage business activity Statement of Financial Position of Quarry	7 8 9
Note – Material accounting policy information	10
Auditor's Report on Special Purpose Financial Statements	13

Background

- i. These Special Purpose Financial Statements have been prepared for the use by both Council and the Office of Local Government in fulfilling their requirements under National Competition Policy.
- ii. The principle of competitive neutrality is based on the concept of a 'level playing field' between persons/entities competing in a market place, particularly between private and public sector competitors.

Essentially, the principle is that government businesses, whether Commonwealth, state or local, should operate without net competitive advantages over other businesses as a result of their public ownership.

iii. For Council, the principle of competitive neutrality and public reporting applies only to declared business activities.

These include (a) those activities classified by the Australian Bureau of Statistics as business activities being water supply, sewerage services, abattoirs, gas production and reticulation, and (b) those activities with a turnover of more than \$2 million that Council has formally declared as a business activity (defined as Category 1 activities).

iv. In preparing these financial statements for Council's self-classified Category 1 businesses and ABS-defined activities, councils must (a) adopt a corporatisation model and (b) apply full cost attribution including tax-equivalent regime payments and debt guarantee fees (where the business benefits from Council's borrowing position by comparison with commercial rates).

Coonamble Shire Council | Page 2 of 15

Coonamble Shire Council

Special Purpose Financial Statements for the year ended 30 June 2024

Statement by Councillors and Management

Statement by Councillors and Management made pursuant to the Local Government Code of Accounting Practice and Financial Reporting

The attached special purpose financial statements have been prepared in accordance with:

- NSW Government Policy Statement, Application of National Competition Policy to Local Government
- Division of Local Government Guidelines, Pricing and Costing for Council Businesses: A Guide to Competitive Neutrality
- The Local Government Code of Accounting Practice and Financial Reporting
- Sections 3 and 4 of the NSW Department of Climate Change, Energy, the Environment and Water's (DCCEEW)
 Regulatory and assurance framework for local water utilities, July 2022

To the best of our knowledge and belief, these statements:

- · present fairly the operating result and financial position for each of Council's declared business activities for the year,
- · accord with Council's accounting and other records; and
- present overhead reallocation charges to the water and sewerage businesses as fair and reasonable.

We are not aware of any matter that would render these statements false or misleading in any way,

Signed in accordance with a resolution of Council made on 11 September 2024,

ptember 2024 Paul Gallagher

Paul Gallagher General Manager 11 September 2024

Bill Fisher Councillor 11 September 2024

Bruce Quarmay Responsible Accounting Officer 11 September 2024

Coonamble Shire Council | Page 1 of 1

Coonamble Shire Council | Page 3 of 15

Coonamble Shire Council | Income Statement of water supply business activity | for the year ended 30 June 2024

Coonamble Shire Council

Income Statement of water supply business activity for the year ended 30 June 2024

	2024 \$ '000	2023 \$ '000
	\$ 000	\$ 000
Income from continuing operations		
Access charges	920	880
User charges	933	925
Fees	3	6
Interest and investment income	233	118
Grants and contributions provided for operating purposes	50	_
Other income	81	12
Total income from continuing operations	2,220	1,941
Expenses from continuing operations		
Employee benefits and on-costs	78	38
Materials and services	1,108	1,312
Depreciation, amortisation and impairment	462	421
Water purchase charges	12	10
Total expenses from continuing operations	1,660	1,781
Surplus (deficit) from continuing operations before capital amounts	560	160
Grants and contributions provided for capital purposes	55	57
Surplus (deficit) from continuing operations after capital amounts	615	217
Surplus (deficit) from all operations before tax	615	217
Less: corporate taxation equivalent (25%) [based on result before capital]	(140)	(40)
Surplus (deficit) after tax	475	177
Plus accumulated surplus	15,030	14,813
Plus adjustments for amounts unpaid: – Corporate taxation equivalent	140	40
Closing accumulated surplus	15,645	15,030
Return on capital %	2.8%	0.8%
Subsidy from Council	287	625
Calculation of dividend payable:		
Surplus (deficit) after tax	475	177
Less: capital grants and contributions (excluding developer contributions)	(55)	(57)
Surplus for dividend calculation purposes	420	120
Potential dividend calculated from surplus	210	60

Coonamble Shire Council | Page 4 of 15

Coonamble Shire Council | Income Statement of sewerage business activity | for the year ended 30 June 2024

Coonamble Shire Council

Income Statement of sewerage business activity

for the year ended 30 June 2024

	2024 \$ '000	2023 \$ '000
Income from continuing operations		
Access charges	950	876
User charges	164	161
Fees	4	6
Interest and investment income	322	164
Other income	10	14
Total income from continuing operations	1,450	1,221
Expenses from continuing operations		
Employee benefits and on-costs	107	26
Materials and services	728	501
Depreciation, amortisation and impairment	400	370
Total expenses from continuing operations	1,235	897
Surplus (deficit) from continuing operations before capital amounts	215	324
Grants and contributions provided for capital purposes	7	56
Surplus (deficit) from continuing operations after capital amounts	222	380
Surplus (deficit) from all operations before tax	222	380
Less: corporate taxation equivalent (25%) [based on result before capital]	(54)	(81)
Surplus (deficit) after tax	168	299
Plus accumulated surplus Plus adjustments for amounts unpaid:	12,868	12,488
– Corporate taxation equivalent	54	81
Closing accumulated surplus	13,090	12,868
Return on capital %	1.1%	1.8%
Subsidy from Council	600	401
Calculation of dividend payable:		
Surplus (deficit) after tax	168	299
Less: capital grants and contributions (excluding developer contributions)	(7)	(56)
Surplus for dividend calculation purposes	161	243
Potential dividend calculated from surplus	81	122

Coonamble Shire Council | Page 5 of 15

Coonamble Shire Council | Income Statement of Quarry | for the year ended 30 June 2024

Coonamble Shire Council

Income Statement of Quarry for the year ended 30 June 2024

	2024	2023
	Category 2	Category 2
	\$ '000	\$ '000
Income from continuing operations		
User charges	4,031	3,401
Other income	355	_
Total income from continuing operations	4,386	3,401
Expenses from continuing operations		
Employee benefits and on-costs	425	355
Materials and services	3,841	2,554
Depreciation, amortisation and impairment	264	160
Total expenses from continuing operations	4,530	3,069
Surplus (deficit) from continuing operations before capital amounts	(144)	332
Surplus (deficit) from continuing operations after capital amounts	(144)	332
Surplus (deficit) from all operations before tax	(144)	332
Less: corporate taxation equivalent (25%) [based on result before capital]		(83)
Surplus (deficit) after tax	(144)	249
Plus accumulated surplus Plus adjustments for amounts unpaid:	9,297	8,965
- Corporate taxation equivalent	-	83
Closing accumulated surplus	9,153	9,297
Return on capital %	(5.2)%	19.5%
Subsidy from Council	264	_

Coonamble Shire Council | Page 6 of 15

Coonamble Shire Council | Statement of Financial Position of water supply business activity | as at 30 June 2024

Coonamble Shire Council

Statement of Financial Position of water supply business activity as at 30 June 2024

	2024	2023
	\$ '000	\$ '000
ASSETS		
Current assets		
Cash and cash equivalents	1,011	450
Investments	2,745	2,745
Receivables	679	798
Total current assets	4,435	3,993
Non-current assets		
Receivables	129	134
Infrastructure, property, plant and equipment	19,687	19,536
Total non-current assets	19,816	19,670
Total assets	24,251	23,663
LIABILITIES		
Current liabilities		
Contract liabilities	-	55
Payables	63	119
Income received in advance	125	131
Total current liabilities	188	305
Total liabilities	188	305
Net assets	24,063	23,358
FOUITY		
EQUITY Accumulated surplus	15,645	15,030
Revaluation reserves	8,418	8,328
Total equity	3,110	3,520

Coonamble Shire Council | Page 7 of 15

Coonamble Shire Council | Statement of Financial Position of sewerage business activity | as at 30 June 2024

Coonamble Shire Council

Statement of Financial Position of sewerage business activity as at 30 June 2024

	2024	2023
	\$ '000	\$ '000
ASSETS		
Current assets		
Cash and cash equivalents	913	774
Investments	4,237	4,237
Receivables	372	367
Total current assets	5,522	5,378
Non-current assets		
Infrastructure, property, plant and equipment	18,956	18,037
Total non-current assets	18,956	18,037
Total assets	24,478	23,415
LIABILITIES		
Current liabilities		
Payables	71	48
Total current liabilities	71	48
Total liabilities	71	48
Net assets	24,407	23,367
EQUITY		
Accumulated surplus	13,090	12,868
Revaluation reserves	11,317	10,499
Total equity	24,407	23,367
		_0,001

Coonamble Shire Council | Page 8 of 15

Coonamble Shire Council | Statement of Financial Position of Quarry | as at 30 June 2024

Coonamble Shire Council

Statement of Financial Position of Quarry

as at 30 June 2024

	2024	2023
	Category 2	Category 2
	\$ '000	\$ '000
ASSETS		
Current assets		
Cash and cash equivalents	5,423	6,771
Inventories	1,459	1,104
Receivables	263	270
Total current assets	7,145	8,145
Non-current assets		
Infrastructure, property, plant and equipment	2,787	1,701
Total non-current assets	2,787	1,701
Total assets	9,932	9,846
LIABILITIES		
Current liabilities		
Provisions	779	549
Total current liabilities	779	549
Total liabilities	779	549
Net assets	9,153	9,297
EQUITY		
Accumulated surplus	9,153	9,297
Total equity	9,153	9,297

Coonamble Shire Council | Page 9 of 15

Note - Material accounting policy information

A statement summarising the supplemental accounting policies adopted in the preparation of the special purpose financial statements (SPFS) for National Competition Policy (NCP) reporting purposes follows.

These financial statements are SPFS prepared for use by Council and the Office of Local Government. For the purposes of these statements, the Council is a non-reporting not-for-profit entity.

The figures presented in these special purpose financial statements have been prepared in accordance with the recognition and measurement criteria of relevant Australian Accounting Standards, other authoritative pronouncements of the Australian Accounting Interpretations.

The disclosures in these special purpose financial statements have been prepared in accordance with the *Local Government Act 1993* (Act), the *Local Government (General) Regulation 2021* (Regulation) and the Local Government Code of Accounting Practice and Financial Reporting.

The statements are prepared on an accruals basis. They are based on historic costs and do not take into account changing money values or, except where specifically stated, fair value of non-current assets. Certain taxes and other costs, appropriately described, have been imputed for the purposes of the National Competition Policy.

The Statement of Financial Position includes notional assets/liabilities receivable from/payable to Council's general fund. These balances reflect a notional intra-entity funding arrangement with the declared business activities.

National Competition Policy

Council has adopted the principle of 'competitive neutrality' in its business activities as part of the National Competition Policy which is being applied throughout Australia at all levels of government. The framework for its application is set out in the June 1996 NSW Government Policy statement titled 'Application of National Competition Policy to Local Government'. *The Pricing and Costing for Council Businesses – A Guide to Competitive Neutrality* issued by the Office of Local Government in July 1997 has also been adopted.

The pricing and costing guidelines outline the process for identifying and allocating costs to activities and provide a standard for disclosure requirements. These disclosures are reflected in Council's pricing and/or financial reporting systems and include taxation equivalents, Council subsidies, and returns on investments (rate of return and dividends paid).

Declared business activities

In accordance with Pricing and Costing for Council Businesses – A Guide to Competitive Neutrality, Council has declared that the following are to be considered as business activities:

Category 1

(where gross operating turnover is over \$2 million)

Council does not operate any Category 1 business activities.

Category 2

(where gross operating turnover is less than \$2 million)

a. Water Supply Service

Comprising the whole of the water supply operations and net assets servicing Coonamble Shire.

b. Sewerage Service

Comprising the whole of the sewerage reticulation and treatment operations and net assets system servicing Coonamble Shire.

c. Quarry Operations

Extraction and production of road making materials.

Taxation equivalent charges

Council is liable to pay various taxes and financial duties. Where this is the case, they are disclosed as a cost of operations just like all other costs.

However, where Council does not pay some taxes which are generally paid by private sector businesses, such as income tax, these equivalent tax payments have been applied to all Council-nominated business activities and are reflected in Special Purpose Finanncial Statements.

continued on next page ...

Coonamble Shire Council | Page 10 of 15

Note - Material accounting policy information (continued)

For the purposes of disclosing comparative information relevant to the private sector equivalent, the following taxation equivalents have been applied to all Council-nominated business activities (this does not include Council's non-business activities):

Notional rate applied (%)

Corporate income tax rate - 25% (22/23 25%)

Land tax – the first \$1,075,000 of combined land values attracts **0%**. For the combined land values in excess of \$1,075,000 up to \$6,571,000 the rate is **1.6% + \$100**. For the remaining combined land value that exceeds \$6,571,000 a premium marginal rate of **2.0%** applies.

Payroll tax - 5.45% on the value of taxable salaries and wages in excess of \$1,200,000.

In accordance with the DCCEEW's regulatory and assurnace framework, a payment for the amount calculated as the annual tax equivalent charges (excluding income tax) must be paid from water supply and sewerage business activities.

The payment of taxation equivalent charges, referred to in the regulatory and assurance framework as a 'dividend for taxation equivalent', may be applied for any purpose allowed under the *Local Government Act, 1993*.

Achievement of substantial compliance to DCCEEW's regulatory and assurance framework is not a prerequisite for the payment of the tax equivalent charges, however the payment must not exceed \$3 per assessment.

Income tax

An income tax equivalent has been applied on the profits of the business activities.

Whilst income tax is not a specific cost for the purpose of pricing a good or service, it needs to be taken into account in terms of assessing the rate of return required on capital invested.

Accordingly, the return on capital invested is set at a pre-tax level - gain/(loss) from ordinary activities before capital amounts, as would be applied by a private sector competitor. That is, it should include a provision equivalent to the corporate income tax rate, currently 25% (22/23 25%).

Income tax is only applied where a gain/ (loss) from ordinary activities before capital amounts has been achieved.

Since the taxation equivalent is notional – that is, it is payable to Council as the 'owner' of business operations - it represents an internal payment and has no effect on the operations of the Council. Accordingly, there is no need for disclosure of internal charges in the SPFS.

The rate applied of 25% is/is not the equivalent company tax rate prevalent at reporting date. No adjustments have been made for variations that have occurred during the year.

Local government rates and charges

A calculation of the equivalent rates and charges for all Category 1 businesses has been applied to all assets owned, or exclusively used by the business activity.

Loan and debt guarantee fees

The debt guarantee fee is designed to ensure that Council business activities face 'true' commercial borrowing costs in line with private sector competitors. In order to calculate a debt guarantee fee, Council has determined what the differential borrowing rate would have been between the commercial rate and Council's borrowing rate for its business activities.

(i) Subsidies

Government policy requires that subsidies provided to customers, and the funding of those subsidies, must be explicitly disclosed. Subsidies occur where Council provides services on a less than cost recovery basis. This option is exercised on a range of services in order for Council to meet its community service obligations. The overall effect of subsidies is contained within the Income Statements of business activities.

(ii) Return on investments (rate of return)

The NCP policy statement requires that councils with Category 1 businesses 'would be expected to generate a return on capital funds employed that is comparable to rates of return for private businesses operating in a similar field'.

continued on next page ...

Coonamble Shire Council | Page 11 of 15

Note - Material accounting policy information (continued)

Funds are subsequently available for meeting commitments or financing future investment strategies. The rate of return is disclosed for each of Council's business activities on the Income Statement.

The rate of return is calculated as follows:

Operating result before capital income + interest expense

Written down value of I,PP&E as at 30 June

As a minimum, business activities should generate a return equal to the Commonwealth 10 year bond rate which is 4.30% at 30/6/24.

(iii) Dividends

Council is not required to pay dividends to either itself (as owner of a range of businesses) or to any external entities.

Local government water supply and sewerage businesses are permitted to pay an annual dividend from its water supply or sewerage business surplus.

Each dividend must be calculated and approved in accordance with the DCCEEW's regulatory and assurnace framework and must not exceed:

- 50% of this surplus in any one year, or
- the number of water supply or sewerage assessments at 30 June 2024 multiplied by \$30 (less the payment for tax equivalent charges, not exceeding \$3 per assessment).

In accordance with the DCCEEW's regulatory and assurance framework a Dividend Payment form, Statement of Compliance, Unqualified Independent Financial Audit Report and Compliance Audit Report are required to be submitted to DCCEEW.



INDEPENDENT AUDITOR'S REPORT

Report on the special purpose financial statements

Coonamble Shire Council

To the Councillors of Coonamble Shire Council

Opinion

I have audited the accompanying special purpose financial statements (the financial statements) of Coonamble Shire Council's (the Council) Declared Business Activities, which comprise the Statement by Councillors and Management, the Income Statement of each Declared Business Activity for the year ended 30 June 2024, the Statement of Financial Position of each Declared Business Activity as at 30 June 2024 and the Material accounting policy information note.

The Declared Business Activities of the Council are:

- water supply
- sewerage
- quarry

In my opinion, the financial statements present fairly, in all material respects, the financial position of the Council's declared Business Activities as at 30 June 2024, and their financial performance for the year then ended, in accordance with the Australian Accounting Standards described in the Material accounting policy information note and the Local Government Code of Accounting Practice and Financial Reporting 2023–24 (LG Code).

My opinion should be read in conjunction with the rest of this report.

Basis for Opinion

I conducted my audit in accordance with Australian Auditing Standards. My responsibilities under the standards are described in the 'Auditor's Responsibilities for the Audit of the Financial Statements' section of my report.

I am independent of the Council in accordance with the requirements of the:

- Australian Auditing Standards
- Accounting Professional and Ethical Standards Board's APES 110 'Code of Ethics for Professional Accountants (including Independence Standards)' (APES 110).

Parliament promotes independence by ensuring the Auditor-General and the Audit Office of New South Wales are not compromised in their roles by:

- providing that only Parliament, and not the executive government, can remove an Auditor-General
- mandating the Auditor-General as the auditor of councils
- precluding the Auditor-General from providing non-audit services.

I have fulfilled my other ethical responsibilities in accordance with APES 110.

Level 19, Darling Park Tower 2, 201 Sussex Street, Sydney NSW 2000 GPO Box 12, Sydney NSW 2001 | t 02 9275 7101 | mail@audit.nsw.gov.au | audit.nsw.gov.au

OFFICIAL

Item 10.5 - Annexure 1

Coonamble Shire Council | Page 13 of 15

I believe the audit evidence I have obtained is sufficient and appropriate to provide a basis for my audit opinion.

Emphasis of Matter - Basis of Accounting

Without modifying my opinion, I draw attention to the Material accounting policy information note to the financial statements which describes the basis of accounting. The financial statements have been prepared for the purpose of fulfilling the Council's financial reporting responsibilities under the LG Code. As a result, the financial statements may not be suitable for another purpose.

Other Information

The Council's annual report for the year ended 30 June 2024 includes other information in addition to the financial statements and my Independent Auditor's Report thereon. The Councillors are responsible for the other information. At the date of this Independent Auditor's Report, the other information I have received comprise the general purpose financial statements and Special Schedules (the Schedules).

My opinion on the financial statements does not cover the other information. Accordingly, I do not express any form of assurance conclusion on the other information. However, as required by the *Local Government Act 1993*, I have separately expressed an opinion on the general purpose financial statements and Special Schedule 'Permissible income for general rates.

In connection with my audit of the financial statements, my responsibility is to read the other information and, in doing so, consider whether the other information is materially inconsistent with the financial statements or my knowledge obtained in the audit, or otherwise appears to be materially misstated.

If, based on the work I have performed, I conclude there is a material misstatement of the other information, I must report that fact.

I have nothing to report in this regard.

The Councillors' Responsibilities for the Financial Statements

The Councillors are responsible for the preparation and fair presentation of the financial statements and for determining that the accounting policies, described in the Material accounting policy information note to the financial statements, are appropriate to meet the requirements in the LG Code. The Councillors' responsibility also includes such internal control as the Councillors determine is necessary to enable the preparation and fair presentation of the financial statements that are free from material misstatement, whether due to fraud or error.

In preparing the financial statements, the Councillors are responsible for assessing the Council's ability to continue as a going concern, disclosing, as applicable, matters related to going concern and using the going concern basis of accounting.

Auditor's Responsibilities for the Audit of the Financial Statements

My objectives are to:

- obtain reasonable assurance about whether the financial statements as a whole are free from material misstatement, whether due to fraud or error
- issue an Independent Auditor's Report including my opinion.

Reasonable assurance is a high level of assurance, but does not guarantee an audit conducted in accordance with Australian Auditing Standards will always detect material misstatements. Misstatements can arise from fraud or error. Misstatements are considered material if, individually or in aggregate, they could reasonably be expected to influence the economic decisions users take based on the financial statements.

A description of my responsibilities for the audit of the financial statements is located at the Auditing and Assurance Standards Board website at: www.auasb.gov.au/auditors_responsibilities/ar4.pdf. The description forms part of my auditor's report.

OFFICIAL

Coonamble Shire Council | Page 14 of 15

The scope of my audit does not include, nor provide assurance:

- that the Council carried out its activities effectively, efficiently and economically
- about the security and controls over the electronic publication of the audited financial statements on any website where they may be presented
- about any other information which may have been hyperlinked to/from the financial statements.

Hong Wee Soh Delegate of the Auditor-General for New South Wales

31 October 2024 SYDNEY

OFFICIAL

Coonamble Shire Council | Page 15 of 15

Coonamble Shire Council

SPECIAL SCHEDULES for the year ended 30 June 2024



Coonamble Shire Council

Special Schedules for the year ended 30 June 2024

Contents	Page
Special Schedules:	
Permissible income for general rates	3
Report on infrastructure assets as at 30 June 2024	7

Coonamble Shire Council | Page 2 of 11

Coonamble Shire Council | Permissible income for general rates | for the year ended 30 June 2024

Coonamble Shire Council

Permissible income for general rates

		Calculation 2023/24	Calculation 2024/25
	Notes	\$ '000	\$ '000
Notional general income calculation ¹			
Last year notional general income yield	а	5,132	5,377
Plus or minus adjustments ²	b	2	(7)
Notional general income	c = a + b	5,134	5,370
Permissible income calculation			
Percentage increase	d	3.70%	4.50%
Plus percentage increase amount ³	f = d x (c + e)	190	242
Sub-total	g = (c + e + f)	5,324	5,612
Plus (or minus) last year's carry forward total	h	33	(20)
Sub-total	j = (h + i)	33	(20)
Total permissible income	k = g + j	5,357	5,592
Less notional general income yield	Ι	5,377	5,581
Catch-up or (excess) result	m = k – l	(20)	11
Carry forward to next year ⁴	p = m + n + o	(20)	11

Notes

⁽¹⁾ The notional general income will not reconcile with rate income in the financial statements in the corresponding year. The statements are reported on an accrual accounting basis which include amounts that relate to prior years' rates income.

(2) Adjustments account for changes in the number of assessments and any increase or decrease in land value occurring during the year. The adjustments are called 'supplementary valuations' as defined in the Valuation of Land Act 1916 (NSW).

(3) The 'percentage increase' is inclusive of the rate-peg percentage, and/or special variation and/or Crown land adjustment (where applicable).

(4) Carry-forward amounts which are in excess (an amount that exceeds the permissible income) require Ministerial approval by order published in the NSW Government Gazette in accordance with section 512 of the Act. The OLG will extract these amounts from Council's Permissible income for general rates Statement in the financial data return (FDR) to administer this process.

Coonamble Shire Council | Page 3 of 11

Coonamble Shire Council | Permissible income for general rates | for the year ended 30 June 2024



INDEPENDENT AUDITOR'S REPORT

Special Schedule – Permissible income for general rates

Coonamble Shire Council

To the Councillors of Coonamble Shire Council

Opinion

I have audited the accompanying Special Schedule – Permissible income for general rates (the Schedule) of Coonamble Shire Council (the Council) for the year ending 30 June 2025.

In my opinion, the Schedule is prepared, in all material respects in accordance with the requirements of the Local Government Code of Accounting Practice and Financial Reporting 2023–24 (LG Code) and is in accordance with the books and records of the Council.

My opinion should be read in conjunction with the rest of this report.

Basis for Opinion

I conducted my audit in accordance with Australian Auditing Standards. My responsibilities under the standards are described in the 'Auditor's Responsibilities for the Audit of the Schedule' section of my report.

I am independent of the Council in accordance with the requirements of the:

- Australian Auditing Standards
- Accounting Professional and Ethical Standards Board's APES 110 'Code of Ethics for Professional Accountants (including Independence Standards)' (APES 110).

Parliament promotes independence by ensuring the Auditor-General and the Audit Office of New South Wales are not compromised in their roles by:

- providing that only Parliament, and not the executive government, can remove an Auditor-General
- mandating the Auditor-General as auditor of councils
- precluding the Auditor-General from providing non-audit services.

I have fulfilled my other ethical responsibilities in accordance with APES 110.

I believe that the audit evidence I have obtained is sufficient and appropriate to provide a basis for my audit opinion.

Emphasis of Matter - Basis of Accounting

Without modifying my opinion, I draw attention to the special purpose framework used to prepare the Schedule. The Schedule has been prepared for the purpose of fulfilling the Council's reporting obligations under the LG Code. As a result, the Schedule may not be suitable for another purpose.

Level 19, Darling Park Tower 2, 201 Sussex Street, Sydney NSW 2000 GPO Box 12, Sydney NSW 2001 | t 02 9275 7101 | mail@audit.nsw.gov.au | audit.nsw.gov.au

OFFICIAL

Coonamble Shire Council | Page 4 of 11

Item 10.5 - Annexure 1

Coonamble Shire Council | Permissible income for general rates | for the year ended 30 June 2024

Other Information

The Council's annual report for the year ended 30 June 2024 includes other information in addition to the Schedule and my Independent Auditor's Report thereon. The Councillors are responsible for the other information. At the date of this Independent Auditor's Report, the other information I have received comprise the general purpose financial statements, special purpose financial statements and Special Schedule 'Report on infrastructure assets as at 30 June 2024.

My opinion on the Schedule does not cover the other information. Accordingly, I do not express any form of assurance conclusion on the other information. However, as required by the *Local Government Act 1993*, I have separately expressed an opinion on the general purpose financial statements and the special purpose financial statements.

In connection with my audit of the Schedule, my responsibility is to read the other information and, in doing so, consider whether the other information is materially inconsistent with the Schedule or my knowledge obtained in the audit, or otherwise appears to be materially misstated.

If, based on the work I have performed, I conclude there is a material misstatement of the other information, I must report that fact.

I have nothing to report in this regard.

The Councillors' Responsibilities for the Schedule

The Councillors are responsible for the preparation of the Schedule in accordance with the LG Code. The Councillors' responsibility also includes such internal control as the Councillors determine is necessary to enable the preparation of the Schedule that is free from material misstatement, whether due to fraud or error.

In preparing the Schedule, the Councillors are responsible for assessing the Council's ability to continue as a going concern, disclosing, as applicable, matters related to going concern and using the going concern basis of accounting.

Auditor's Responsibilities for the Audit of the Schedule

My objectives are to:

- obtain reasonable assurance whether the Schedule as a whole is free from material misstatement, whether due to fraud or error
- issue an Independent Auditor's Report including my opinion.

Reasonable assurance is a high level of assurance, but does not guarantee an audit conducted in accordance with Australian Auditing Standards will always detect material misstatements. Misstatements can arise from fraud or error. Misstatements are considered material if, individually or in aggregate, they could reasonably be expected to influence the economic decisions users take based on the Schedule.

A description of my responsibilities for the audit of the Schedule is located at the Auditing and Assurance Standards Board website at: www.auasb.gov.au/auditors_responsibilities/ar8.pdf. The description forms part of my auditor's report.

OFFICIAL

Coonamble Shire Council | Page 5 of 11

Coonamble Shire Council | Permissible income for general rates | for the year ended 30 June 2024

The scope of my audit does not include, nor provide assurance:

- that the Council carried out its activities effectively, efficiently and economically
- about the security and controls over the electronic publication of the audited Schedule on any website where it may be presented
- about any other information which may have been hyperlinked to/from the Schedule.

Hong Wee Soh Delegate of the Auditor-General for New South Wales

31 October 2024 SYDNEY

OFFICIAL

Coonamble Shire Council | Page 6 of 11

Coonamble Shire Council

Report on infrastructure assets as at 30 June 2024

Asset Class	Asset Category	Estimated cost Estimated cost to bring to the to bring assets agreed level of to satisfactory service set by standard Counci		f 2023/24	2023/24 Actual maintenance	Net carrying amount	Gross replacement cost (GRC)	Assets in condition as a percentage of gross replacement cost				
		\$ '000	\$ '000	\$ '000	\$ '000	\$ '000	\$ '000	1	2	3	4	5
Buildings	Buildings – non-specialised	205	205	57	62	4.713	4.985	32.6%	37.0%	24.3%	6.1%	0.0%
2 and 190	Buildings – specialised	938	938		153	23,650	40,770	21.9%	28.7%	30.7%	18.8%	0.0%
	Other	_	_		_	_	_	0.0%	0.0%	0.0%	0.0%	0.0%
	Sub-total	1,143	1,143	315	215	28,363	45,755	23.1%	29.6%	30.0%	17.4%	0.0%
Other structure	esOther structures	1,143	1,143	110	126	20,056	30,995	50.6%	10.3%	21.8%	17.3%	0.0%
	Sub-total	1,143	1,143	110	126	20,056	30,995	50.6%	10.3%	21.8%	17.3%	0.0%
Roads	Roads	2,334	3,421	1,591	2,009	255,392	287,262	18.4%	46.6%	33.2%	1.8%	0.1%
	Bridges	_	-	27	4	27,507	32,123	76.6%	23.5%	0.0%	0.0%	0.0%
	Footpaths	13	19	60	46	4,458	5,100	54.5%	23.4%	21.8%	0.0%	0.3%
	Kerb & Gutter	360	445	13	14	5,037	7,135	59.8%	27.1%	12.4%	0.7%	0.0%
	Bulk earthworks	-	-	5	_	9,269	9,269	0.0%	0.0%	0.0%	0.0%	100.0%
	Other	-	-	_	_	_	_	0.0%	0.0%	0.0%	0.0%	0.0%
	Sub-total	2,707	3,885	1,696	2,073	301,663	340,889	24.8%	42.4%	28.6%	1.5%	2.7%
Water supply	Water supply network	1,049	2,094	286	455	19,671	31,294	45.6%	32.0%	17.8%	4.6%	0.0%
network	Other	-	-	-	-	-	-	0.0%	0.0%	0.0%	0.0%	0.0%
	Sub-total	1,049	2,094	286	455	19,671	31,294	45.6%	32.0%	17.8%	4.6%	0.0%
Sewerage	Sewerage network	2,079	3,741	316	431	18,433	32,208	36.7%	11.0%	51.0%	1.4%	0.0%
network	Other	-	-	_	_	_	_	0.0%	0.0%	0.0%	0.0%	0.0%
	Sub-total	2,079	3,741	316	431	18,433	32,208	36.7%	11.0%	51.0%	1.4%	0.0%
Stormwater	Stormwater drainage	1,096	1,517	25	18	7,781	13,136	0.2%	36.7%	59.5%	0.3%	3.3%
drainage	Other	-	_		_	_	_	0.0%	0.0%	0.0%	0.0%	0.0%
	Sub-total	1,096	1,517	25	18	7,781	13,136	0.2%	36.7%	59.5%	0.3%	3.3%
	Total – all assets	9,217	13,523	2,748	3,318	395,967	494,277	27.7%	36.3%	29.9%	4.1%	2.0%

(a) Required maintenance is the amount identified in Council's asset management plans.

Infrastructure asset condition assessment 'key'

1 Excellent/very good No work required (normal maintenance)

continued on next page ...

Coonamble Shire Council | Page 7 of 11

Coonamble Shire Council

Report on infrastructure assets as at 30 June 2024 (continued)

- 2 Good Only minor maintenance work required
- 3 Satisfactory Maintenance work required
- 4 Poor Renewal required
- 5 Very poor Urgent renewal/upgrading required

Coonamble Shire Council | Page 8 of 11

Coonamble Shire Council

Report on infrastructure assets as at 30 June 2024

Infrastructure asset performance indicators (consolidated) *

	Amounts	Indicator	Indicators		Benchmar	
\$ '000	2024	2024	2023	2022		
Buildings and infrastructure renewals ratio						
Asset renewals 1	11,467	185.58%	95.60%	88.36%	> 100.00%	
Depreciation, amortisation and impairment	6,179	105.50 /6	95.00%	00.30%	- 100.00%	
Infrastructure backlog ratio						
Estimated cost to bring assets to a satisfactory standard	9,217	2.26%	3.25%	3.78%	< 2.00%	
Net carrying amount of infrastructure assets	407,241					
Asset maintenance ratio						
Actual asset maintenance	3,318	400 740/	404 000/	106 14%	- 100 000/	
Required asset maintenance	2,748	120.74%	161.22%	106.14%	> 100.00%	
Cost to bring assets to agreed service level						
Estimated cost to bring assets to						
an agreed service level set by Council	13,523	2.74%	4.72%	5.50%		
Gross replacement cost	494,277					

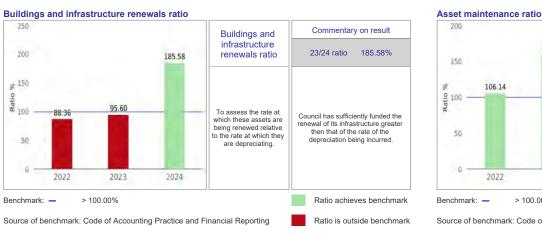
(*) All asset performance indicators are calculated using classes identified in the previous table.

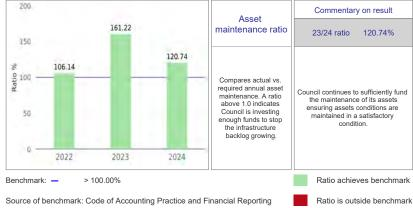
(1) Asset renewals represent the replacement and/or refurbishment of existing assets to an equivalent capacity/performance as opposed to the acquisition of new assets (or the refurbishment of old assets) that increases capacity/performance.

Coonamble Shire Council | Page 9 of 11

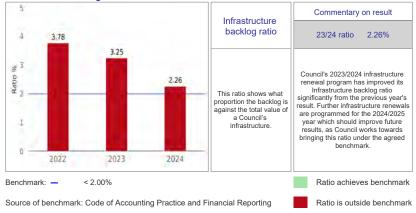
Coonamble Shire Council

Report on infrastructure assets as at 30 June 2024

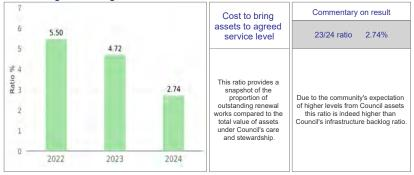




Infrastructure backlog ratio



Cost to bring assets to agreed service level



Coonamble Shire Council | Page 10 of 11

Coonamble Shire Council

Report on infrastructure assets as at 30 June 2024

Infrastructure asset performance indicators (by fund)

\$ '000	General fund		Water fund		Sewer fund		Benchmark
	2024	2023	2024	2023	2024	2023	
Buildings and infrastructure renewals ratio Asset renewals ¹ Depreciation, amortisation and impairment	204.51%	85.84%	99.57%	226.37%	33.25%	75.41%	> 100.00%
Infrastructure backlog ratio Estimated cost to bring assets to a satisfactory standard Net carrying amount of infrastructure assets	1.65%	3.07%	5.33%	3.81%	11.28%	5.61%	< 2.00%
Asset maintenance ratio Actual asset maintenance Required asset maintenance	113.33%	170.29%	159.09%	206.67%	136.39%	56.52%	> 100.00%
Cost to bring assets to agreed service level Estimated cost to bring assets to an agreed service level set by Council Gross replacement cost	1.78%	4.52%	6.69%	5.09%	11.62%	7.09%	

(1) Asset renewals represent the replacement and/or refurbishment of existing assets to an equivalent capacity/performance as opposed to the acquisition of new assets (or the refurbishment of old assets) that increases capacity/performance.

Coonamble Shire Council | Page 11 of 11

Page 1 of 4

Model Code of Conduct Complaints Statistics 2023-24 Coonamble Shire Council						
Numbe	Number of Complaints					
1 i ii iii	The total number of complaints received in the reporting period about councillors and the General Manager (GM) under the code of conduct from the following sources: Community Other Councillors General Manager	0 0 0				
iv 2	Other Council Staff The total number of complaints finalised about councillors and the GM under the code of conduct in the following periods:	0				
i ii iii	3 Months 6 Months 9 Months	0				
iv v	12 Months Over 12 months					
Overvie	ew of Complaints and Cost					
3 a	The number of complaints finalised at the outset by alternative means by the GM or Mayor	0				
b	The number of complaints referred to the Office of Local Government (OLG) under a special complaints management arrangement	0				
С	The number of code of conduct complaints referred to a conduct reviewer	0				
d	The number of code of conduct complaints finalised at preliminary assessment by conduct reviewer	0				
e	The number of code of conduct complaints referred back to GM or Mayor for resolution after preliminary assessment by conduct reviewer	0				
f	The number of finalised code of conduct complaints investigated by a conduct reviewer	0				
g	Cost of dealing with code of conduct complaints via preliminary assesment	0				
h	Progressed to full investigation by a conduct reviewer	0				
i	The number of finalised complaints investigated where there was found to be no breach	0				
j	The number of finalised complaints investigated where there was found to be a breach	0				
k	The number of complaints referred by the GM or Mayor to another agency or body such as the ICAC, the NSW Ombudsman, OLG or the Police					
i	ICAC	0				
ii	NSW Ombudsman	0				
iii	OLG	0				

Page 2 of 4

iv	Police	0	
v	Other Agency (please specify)	0	
	NA		
I	The number of complaints being investigated that are not yet finalised	0	
m	The total cost of dealing with code of conduct complaints within the period made about councillors and the GM including staff costs	0	

Page 3 of 4

Pr	Preliminary Assessment Statistics				
4		umber of complaints determined by the conduct reviewer at the preliminary assessment stage by each of ollowing actions:			
	а	To take no action (clause 6.13(a) of the 2020 Procedures)	0		
	b	To resolve the complaint by alternative and appropriate strategies (clause 6.13(b) of the 2020 Procedures)	0		
	С	To refer the matter back to the GM or the Mayor, for resolution by alternative and appropriate strategies (clause 6.13(c) of the 2020 Procedures)	0		
	d	To refer the matter to another agency or body such as the ICAC, the NSW Ombudsman, OLG or the Police (clause 6.13(d) of the 2020 Procedures)	0		
	e	To investigate the matter (clause 6.13(e) of the 2020 Procedures)	0		
	f	Other action (please specify)	0		
		NA			
In	vestig	ation Statistics			
5		umber of investigated complaints resulting in a determination that there was no breach , in which the ving recommendations were made:			
	а	That the council revise its policies or procedures	0		
	b	That a person or persons undertake training or other education (clause 7.40 of the 2020 Procedures)	0		
6		umber of investigated complaints resulting in a determination that there was a breach in which the ving recommendations were made:			
	а	That the council revise any of its policies or procedures (clause 7.39 of the 2020 Procedures)	0		
	b	In the case of a breach by the GM, that action be taken under the GM's contract for the breach (clause 7.37(a) of the 2020 Procedures)	0		
	с	In the case of a breach by a councillor, that the councillor be formally censured for the breach under section 440G of the Local Government Act 1993 (clause 7.37(b) of the 2020 Procedures)	0		
	d	In the case of a breach by a councillor, that the councillor be formally censured for the breach under section 440G of the Local Government Act 1993 and that the matter be referred to OLG for further action (clause 7.37(c) of the 2020 Procedures)	0		
7		Matter referred or resolved after commencement of an investigation (clause 7.20 of the 2020 Procedures)			

Page 4 of 4

Ca	Categories of misconduct						
8	8 The number of investigated complaints resulting in a determination that there was a breach with respect to each of the following categories of conduct:						
	а	General conduct (Part 3)	0				
	b	Non-pecuniary conflict of interest (Part 5)	0				
	с	Personal benefit (Part 6)	0				
	d	Relationship between council officials (Part 7)	0				
	e	Access to information and resources (Part 8)	0				
Oı	Outcome of determinations						
9	The n	umber of investigated complaints resulting in a determination that there was a breach in which the council:					
	а	Adopted the independent conduct reviewers recommendation	0				
	b	Failed to adopt the independent conduct reviewers recommendation	0				
10	10 The number of investigated complaints resulting in a determination where:						
	а	The external conduct reviewers decision was overturned by OLG	0				
	b	Council's response to the external conduct reviewers reccomendation was overturned by OLG	0				
11		Date Code of Conduct data was presented to council	11-Dec-24				



This page intentionally blank

Table of Contents

Acknowledgement of Country Mayor's Message	4
Contact us	7
Section 2.0 Introduction	
The Annual Report	9
Highlights Financial summary	10 13
Section 3.0 Coonamble LGA	
Overview Coonamble LGA	
Vision	14 15
Vision Coonamble LGA profile and map	
Vision	15
Vision Coonamble LGA profile and map Governance Councillors Governance framework and reporting	15 17 18
Vision Coonamble LGA profile and map Governance Councillors	15
Vision Coonamble LGA profile and map Governance Councillors Governance framework and reporting	15 17 18
Vision Coonamble LGA profile and map Governance Councillors Governance framework and reporting	15 17 18
Vision Coonamble LGA profile and map Governance Councillors Governance framework and reporting Organisational structure and workforce	15 17 18

Section 5.0 Statutory disclosures	
Local Government (General) Regulations 2005 Other Statutory Information reporting requirements	

Appendices

Appendix A: Delivery Program 2023-2024 Progress Update Report Appendix B: Financial Statements 2023-2024 Appendix C: State of our Shire Report 2024 Appendix D: State of the Environment Report 2024 24

35

1.0 Welcome

Acknowledgment of Country

Council acknowledges the Gamilaraay and Wailwan people as the traditional owners and custodians of the land on which it operates, respecting Elders past, present and emerging. Council seeks at all time to show respect to all people and cultures whose privilege it has to serve.

Mayor's Message

As we reflect on the past year, I am proud to present the 2023/24 Annual Report for Coonamble Shire Council. This year has been marked by significant achievements and progress, driven by our collective commitment to enhancing the quality of life in our community. Particularly as this is the final year of this term of Council, I am filled with pride and gratitude for the progress we have made together.

The impacts of extreme weather in our LGA in past years is unfortunately still being felt on our roads, with restoration works being delayed by the lengthy process for receiving funds under State Government natural disaster provisions. I congratulate and thank the Infrastructure Department for all they have been able to do to restore the road network and commence work to improve our roads so they are better able to stand up to natural disasters.



Council has this year taken stewardship of projects that could have a significant impact on the future of the entire LGA.

Councillors and staff have taken a strategic, long-term view approach to strengthening and diversifying the local economy. This has seen Council step in to facilitate opportunities for development, including at the old Sons of the Soil Hotel and new housing.

The creation of an artesian bore bath has long been a project of the Coonamble Shire Council. This year we have made excellent progress with a site now secured. Council is working through the processes, including licensing, to deliver a new artesian bore bath facility at the southern end of the Great Artesian Basin.

I want to extend my heartfelt thanks to my fellow Councillors, our dedicated staff, and our volunteers have contributed their time and energy. The combined hard work and passion of each and every one of you has been the driving force behind our successes.

As we look forward to the coming year, Council remains committed to transparency, accountability, and continuous improvement. It has been a privilege to serve the Coonamble Shire community and I am confident that the incoming Council will continue to build on our achievements and lead us towards a bright future.

Thank you for your partnership.

Tim Horan Mayor

General Manager's Message

The 2023/24 annual Report reflects our commitment to serving our community with excellence and pride. Throughout the year we have focused on delivering high-quality services and infrastructure improvements that meet the needs of our residents.

Key projects have included:

• Establishment of an Audit Risk and Improvement Committee (ARIC)

From 4 June 2022, all Councils were required have an ARIC and effective of 1 July 2024, all Councils were required to have a risk management framework and an internal audit function.

The *Local Government Act 1993* under Part 4A Internal audit requires:

428A Audit, Risk and Improvement Committee

- (1) A council must appoint an Audit, Risk and Improvement Committee.
- (2) The Committee must keep under review the following aspects of the council's operations
 - (a) compliance,
 - (b) risk management,
 - (c) fraud control,
 - (d) financial management,
 - (e) governance,
 - (f) implementation of the strategic plan, delivery program and strategies,
 - (g) service reviews,
 - (h) collection of performance measurement data by the council,
 - (i) any other matters prescribed by the regulations.

A detailed OLG Calendar of Compliance & Reporting was prepared to monitor progress.

Council's risk management is in accordance with ISO31000:2018 and a risk management specialist was appointed to complete the review and upgrade of the risk management framework to meet the statutory requirements and timeframe of 1 July 2024.

The ARIC will oversee Council and Councillors including the internal audit function and risk management framework. Over time ARIC's role is expected to expand to cover management function: financial management, integrated planning and reporting and performance.

Waste Management

A high-level Review of the Waste and Recycling management and operations was conducted in an endeavour to establish a foundation from which priorities and goals can be established to achieve compliance, safety and risk management as well as service and disposal efficiency.

• Community Development section A Community Development section was established to focus on our community and our people and the support that Council offers in the delivery of positive outcomes for the key areas in line with Council's 2023/2024 Operational Plan



The transition from the Community Services Department to the Community Development Department represents a strategic evolution in our approach to supporting and enhancing our community.

Development initiatives are designed to address the root causes of issues, leading to more sustainable improvements in community well-being. By focusing on development rather than solely on service delivery, we anticipated a more profound and lasting impact on the community, and we aim to achieve more sustainable, impactful results and foster long-term growth. The shift to a development-oriented approach encourages greater collaboration with other organisations, businesses, and government entities. It positions Council as a key player in driving collective efforts towards community advancement, leading to enhanced partnerships and resource sharing. A summary of community service progress and activities include:

- o Holiday Program Coonamble & Gulargambone
- o Youth Centre Gulargambone (After School & Holiday Activity)
- o After School Care Quambone
- o Library Services (Coonamble, Gulargambone, Quambone)
- o Creating, coordinating and supporting events e.g. Seniors Week Luncheon
- Funding events e.g. the Interagency Resilience Day, October Wellbeing Day
- Youth Empowerment Program (First Light) Edraak Insights The Community

This year we also completed the task of rebuilding the organisation structure, successfully recruiting all vacant positions to provide the resources required to deliver the day-to-day operations of Council as well as building morale in the workforce. At the same time, Council has been working to enhance the relationship with Federal and State Governments and their agencies to achieve the best outcomes for the community.

Council has supported some fantastic events during the year, with more still to come. The annual Coonamble Show was a great success and Council continued to support the local public holiday that allows more people to enjoy the show. This year's rodeo saw record numbers of visitors to the event, with large numbers making use of Council facilities to stay and enjoy the town and surrounds. Council staff also commenced work on a major new street festival, Vision Splendid, to be held later in the year. These events bring a vibrant air to the community and are such a wonderful opportunity to get out and spend time with family and friends.

Our financial management has been prudent, ensuring we maintain a strong fiscal position while investing in essential services and future growth. We have also embraced innovation and technology to improve our operations and service delivery, making it as easy as possible for the community to engage with us and access the services they need.

I commend our Council staff and volunteers. Without their hard work, we could not have achieved our goals. I am also very appreciative of the support and feedback from our residents, which is invaluable in guiding our efforts.

As we look ahead, we remain committed to building on our successes and addressing the challenges that lie ahead. Together, we will continue to work towards a brighter future for our community.

Paul Gallagher General Manager

Contact us

Visit

Council's Administration Office and Chambers are located at 80 Castlereagh Street, Coonamble NSW 2829

Office Hours

Open Monday to Friday, 8:30am to 5:00pm

Contact

Phone: (02) 6827 1900 Email: council@coonambleshire.nsw.gov.au Fax: (02) 6822 1626 Website: www.coonambleshire.nsw.gov.au

Write

If you wish to write to Council on any matter, kindly address the letter to:

The General Manager Coonamble Shire council PO Box 249 COONAMBLE NSW 2829

Meet with Staff

Council staff are available during office hours to answer enquiries. It is good practice, although not essential, to make an appointment to see staff. This will ensure the staff member you require is available at the time.

Other Council Contacts

Library	Castlereagh Street, Coonamble Phone 6827 1925 Fax 6822 1057 Email: Coonamble.Library@coonambleshire.nsw.gov.au Facebook: Coonamble Shire Library
Information & Exhibition Centre	120 Castlereagh Street, Coonamble Phone 6827 1923 Facebook: Visit Coonamble
Service NSW Agency	84 Castlereagh Street, Coonamble Phone 6822 1487
Coonamble Museum Under the Bridge	Aberford Street Closed until further notice
Coonamble Swimming Pool	Aberford Street, Opening hours: Monday to Friday 6.00am – 9.00am and 2.00pm- 7.00pm Saturday to Sunday 6.00am - 7.00pm Phone 68221722
Gulargambone Swimming Pool	Munnell Street, Opening hours: Monday to Friday 6.00am – 9.00am and 1.00pm - 6.00pm Saturday to Sunday 1.00pm - 6.00pm Phone 68251124

2.0 Introduction

The Annual Report

The purpose of the Annual Report is for Council to communicate to the community the progress made in 2023 - 2024 with the four-year Delivery Program and the one-year Operational Plan. These plans are wholly the responsibility for Council to deliver. The Annual Report details many of the mandatory and statutory reporting requirements and audited financial statements. An 'easy to read' income and expenditure financial summary is provided below.

The Annual Report is a critical component of Council's Integrated Planning and Reporting requirements. This includes a suite of strategic plans and documents for the Coonamble Shire and Council.

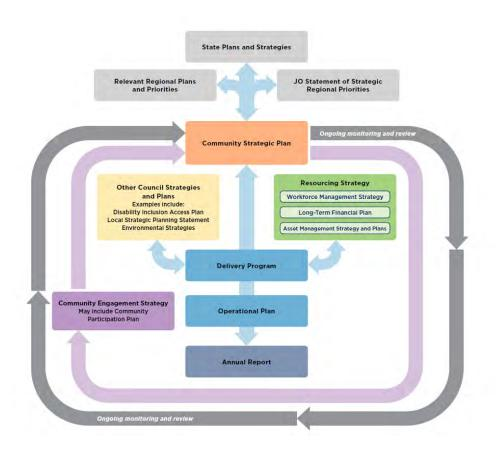


Diagram 1: Integrated Planning & Reporting Framework

Highlights

Projects and services delivered during 2023 – 2024, across the quadruple bottom line – economic, social, environmental and leadership, are outlined below. The detailed 2023 - 2024 Report on the Delivery Program and Operational Plan is provided below (Appendix A).

OUR PEOPLE

- Council coordinated a program of activities for several days of each week of each of the school holidays during the reporting period, collaborating with 15 different services and organisations to provide activities for children and youth. These activities were enhanced through funding secured under the State Government's Holiday Break Program.
- State Government funding of \$2.91 million was secured under the Regional Youth Investment Program to construct two crisis accommodation units in Gulargambone and two crisis accommodation units in Coonamble, as well as to deliver a Youth Empowerment Program. During this reporting period, the scope of works for the crisis accommodation units was drawn up and the Youth Empowerment Program commenced.
- Local community leadership was honoured and promoted through the Australia Day gatherings in Coonamble and Gulargambone communities, with awards given in a number of categories, both individual, organisational and event-based.
- Facebook and the *Weekly Connect* half-page, paid editorial section in *The Coonamble Times* continue as the main means of communicating with residents and ratepayers. Face-to-face participation in meetings of the Chamber of Commerce, Coonamble Interagency and Domestic Violence Collective was also maintained.
- Amenity was improved for people in the north-west of Coonamble with the construction of a 2.5mwide footpath from the back of Macdonald Park, along Limerick Street to Edward Street in the north. Installation of solar lighting and seating improves the safety and accessibility of those using the footpath.



Library statistics for 2023 - 2024 *Library services*

Service	Loans	New M/ships	Wi- Fi (ppl)	Internet (pp)	Internet (hrs.)	Children's Computers	Junior Visits	Adult Visits
Coonamble	5106	184	916	859	38090	969	1528	3209
Gulargambone	431	9						

Visits and enquiries by type

Library Visits	Reference Enquiries	Technology Enquiries	Local History	VIC Enquiries
4737	140	639	87	122

Activity Statistics

Senior Craft	Pre-School Visits	Housebound	Meetings	Movies	Storytime	Other
143	331	18	12	114	95	330

OUR ECONOMY

- Coonamble Shire Council was recognised in the top 10 of all NSW councils for the fastest development assessment times, with an average of only 36 days, creating a more attractive environment for investors and development.
- In an effort to stimulate greater economic activity in Coonamble's Central Business District, Council purchased the Sons of the Soil Hotel and is pursuing several potential pathways for development.
- Council purchased 7ha of freehold land on River Road, Coonamble just south of the Showground reserve for the development of the Coonamble Artesian and Cultural Experience.
- Funding was secured to design a footpath from the Coonamble Multi-Purpose Service (Hospital) to the showground to better facilitate access to the Coonamble Show, Rodeo and other events at that venue by people walking from town.
- State Government funding under the Community Engagement Program enabled a number of activities across the year, including the *Winter Fest Out West* event – bringing a synthetic 'ice' rink to Coonamble for two days, resulting in more than 1200 individual half-hour bookings for those who wished to participate.
- The *Real Country Destination Strategic Plan* was adopted during the year. Funded through a State Government grant of \$489,312, a consortium, comprising Coonamble, Gilgandra and Warrumbungle Shire Councils, was able to develop the Business Case for a keystone project in each Shire and the Destination Strategic Plan itself to promote the region as a destination in its own right. This contributes to the development of the tourism industry in the area and the goal of encouraging more overnight stays by visitors.
- The pace of implementing the Inland Rail project slowed during the reporting period as the Federal Government determined its priorities.

OUR INFRASTRUCTURE

• Preconstruction activities on the Tooraweenah Road project have continued with receipt of the final design and tender released for construction of the culverts.

- Work has been progressing on the Gulargambone and Box Ridge Roads under the LRCI Phase 3 program (rehabilitation, shoulder widening and reseals).
- Further Heavy Patching was undertaken on Back Gulargambone Road.
- Additional rehabilitation and reseals were done on Gulargambone Road.
- Heavy Patching work was undertaken on Carinda, Baradine, Pilliga and Warren Roads under the Regional Emergency Road Repair Fund (RERRF).
- Additional heavy patch work and culvert repairs were undertaken on Carinda Road under Fixing Local Roads Round 3.
- Significant emergency and some restoration works were undertaken on Council's Regional and Local Road network to ensure the safety of the travelling community.
- Water mains replacement on Tooloon Street, Coonamble.
- Major refurbishment of two (2) sewer pump stations in Coonamble and one (1) in Gulargambone.
- Coonamble Oval irrigation upgrade and construction of new sporting field.
- Upgrade of irrigation at Gulargambone highway park.
- Chemical controllers installed at Coonamble, Gulargambone and Quambone pools.
- Construction of new columbarium at Coonamble Cemetery.

OUR LEADERSHIP

- After significant human resource shortages in recent years, the workforce structure was comprehensively updated and a full complement recruited by early 2024. Before this, the organisation suffered with too few people doing too many jobs for too long.
- All positions in the Council executive were filled during the year, allowing the organisation to begin catching up on strategic planning and vision for the organisation, which was not sustainable with a high number of vacancies.
- The journey to a values-based organisation has commenced, and this cultural change is expected to continue to be delivered over the next two years.
- The organisation has met compliance with new regulatory requirements in the risk management area.



Financial Summary

Coonamble Shire Council is in a strong financial position meeting or exceeding industry financial benchmarks. It is noted that one area where Council has consistently performed below the industry standard is the 'own source operating revenue ratio', which is the measure of the degree of Council's reliance on external funding sources, such as operating grants and contributions. Council continues to work on strategies to mitigate the reliance on operating grants and contributions by exploring new income generating activities.

A summary of our performance is provided below, while detailed financial information is included within the full financial statements.

INCOME FROM CONTINUING OPERATIONS	2023/2024 (\$ '000)
Rates and annual charges	7,518
User charges and fees	7,319
Other revenues	1,097
Grants and contributions provided for operating purposes	13,459
Grants and contributions provided for capital purposes	8,904
Interest and investment income	1,795
Other income	82
Net gain from the disposal of assets	835
Total income from continuing operations	41,009
EXPENSES FROM CONTINUING OPERATIONS	
Employee benefits and on-costs	9,528
Materials and services	11,669
Borrowing costs	25
Depreciation, amortisation and impairment of non- financial assets	7,669
Other expenses	1,029
Total expenses from continuing operations	29,920
On creating, recently from constinuing, encreations	44.000
Operating result from continuing operations	11,089
Net operating result for the year attributable to Council	11,089
Net operating result for the year before grants and contributions provided for capital purposes	2,185

3.0 Coonamble LGA



Community Vision

"We are a prosperous, safe and welcoming community where we connect with each other, with our culture and our sustainable environment." Community Strategic Plan 2022-2032 Coonamble LGA socio-economic profile and map

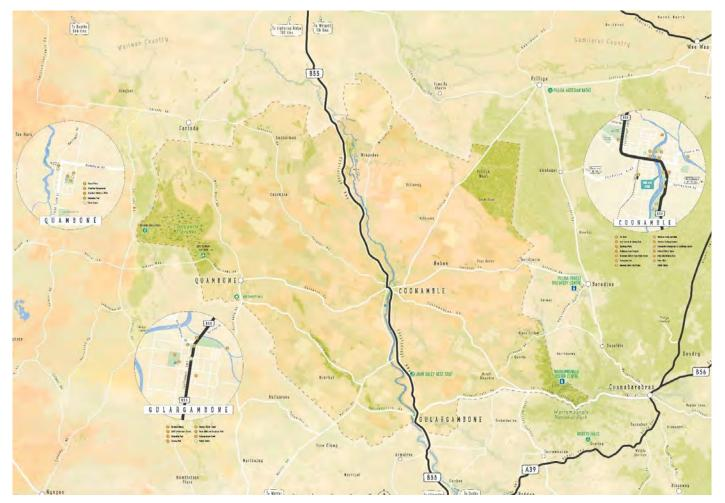
Coonamble Shire

Coonamble LGA has an area of 9,955 square kilometres and is located on the traditional lands of the Wailwan and Gamilaraay people. Coonamble Shire is part of the Orana Region of Central Northern NSW and is bounded by the Shires of Walgett to the north, Warrumbungle in the east, Gilgandra to the south and Warren in the west. Coonamble LGA encompasses the township of Coonamble and the villages of Gulargambone and Quambone.

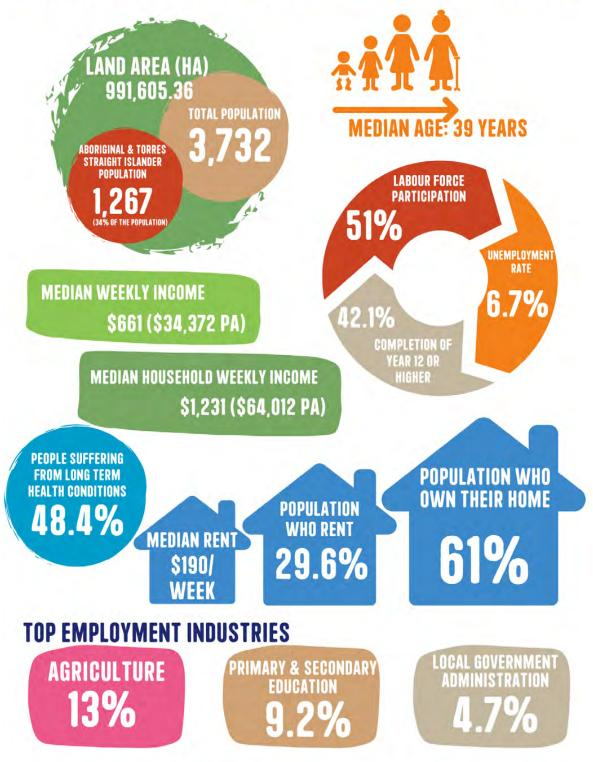
Coonamble LGA has strong connection to its Aboriginal heritage and culture, with 33.9 percent (Census, 2021) of the community identifying as Aboriginal.

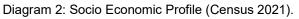
Agriculture is the dominant industry in the Shire with 26 percent (Census, 2021) of the local labour force employed in the agricultural sector. The community and families who make their livelihoods from the agriculture industry also contribute to the identity and feel of this vibrant and diverse community. Dryland broadacre crops, sheep and cattle are the dominant agriculture commodities produced.

Coonamble is situated on the Castlereagh River, which runs through the town, dividing east from west. Quambone is the gateway to the Macquarie Marshes, a rich ecological wetland and growing tourism hotspot. The Coonamble Shire has a diverse array of signature events, including: the annual Coonamble Rodeo and Campdraft, the largest event of its kind in the southern hemisphere; Pave The Way To Gular, a vibrant cultural and artistic event; the Coonamble Show; the Gulargambone Show; the Quambone Polo-crosse Carnival; and the bi-annual Coonamble Ag Field Day.









Governance

Councillors

Coonamble Shire has a total of nine elected Councillors, including the Mayor.



Mayor Tim Horan Elected in December 2021



Cr Karen Churchill **Deputy Mayor**

Elected to Council in September 2016. Resigned September 2023.



Cr Pat Cullen

Elected to Council in June 2019.



Cr Bill Fisher Deputy Mayor

Elected to Council in September 2016. Elected Deputy Mayor September 2023



Cr Terry Lees

Elected to Council in December 2021.



Deputy Mayor Elected to Council in

Cr Adam Cohen

December 2021. Elected Deputy Mayor September 2023.

Cr Barbara Deans

Elected to Council in June 2019.

Cr Al Karanouh

Elected to Council in 2008. Resigned September 2023.



Cr Brian Sommerville

Elected to Council in December 2021.

Council meetings

Ordinary meetings of Council are held on the second Wednesday of the month, excluding January. Members of the public are invited to attend. Council's July meeting was held in Quambone.

Correspondence to be considered by Council must be lodged at least 10 days prior to the meeting to be included on the agenda. Only matters classified as 'urgent businesses by the General Manager, received after that time, may be included.

Council delegates

The following Councillors were appointed as representatives to a number of external committees:

COMMITTEE	COUNCILLOR REPRESENTATIVE	
Bush Fire Management Committee	Cr Karanouh*	
Local Emergency Management Committee	Cr Karanouh&	
Outback Arts	Cr Deans	
Coonamble Together Partnership Group	Mayor Horan and Cr Cohen	
North West Library Cooperative	Cr Churchill*	
Castlereagh Macquarie Weeds County Council	Cr Cullen and Cr Fisher	
Coonamble and District Chamber of Commerce	Cr Sommerville	
Quambone Resources Committee (S.355 Committee)	Cr Sommerville	

* Position vacant after September 2023.

Governance Framework and Reporting

Council operates in a complex and dynamic regulatory framework, which requires significant resources to be deployed for compliance and reporting.

The key documents related to Council decision-making and good governance are the Code of Conduct and Code of Meeting Practice.

Additionally, Council has a suite of Policies that establishes operational integrity and consistency.

Decision Making

Nine elected Councillors make decisions on behalf of the community at Council meetings. The General Manager is responsible for ensuring implementation and delivery of Council's resolutions and day-to-day operational matters.

External Controls

Council's powers and functions are primarily established in the NSW *Local Government Act 1993*. A significant number of other Acts inform Council's activity, including compliance with Federal and State Government legislation, NSW Ombudsman, Division of Local Government, Independent Commission Against Corruption and SafeWork NSW.

Integrated Planning & Reporting Framework

The Office of Local Government established the Integrated Planning and Reporting (IPR) framework to help Councils improve community participation in decision making, reduce duplication, build networks and partnerships, and strengthen Council's strategic focus.



Community Strategic Plan 2022-2032

The 10-year Community Strategic Plan establishes the high-level community objectives across the areas of Social, Economic, Environment, Infrastructure and Leadership.

The community consultation process conducted every four years for the establishment of the Community Strategic Plan endeavours to capture services and projects sought by the community. These range across the full gambit of community needs. The delivery of some of these needs are within Council's realm of responsibility, while others can only be achieved through political representations to the State and Federal Government.

Actions in the Community Strategic Plan are prioritised and scheduled in the Delivery Program and the Operational Plan.

Delivery Program

Council's Delivery Program is the program of works and services that will be delivered by Council during the elected term. It is directly linked to the objectives and strategies within the Coonamble Shire Community Strategic Plan.

Resourcing Plans

The Delivery Program is underpinned by the Long-Term Financial Plan, Workforce Plan and the Asset Management Plan. These plans outline how Council will achieve the objectives of the Delivery Program in terms of money, people and physical assets.

Operational Plan

The Operational Plan identifies the specific actions and resourcing that will be undertaken to achieve the Delivery Program each year. The budget included in the Operational Plan determines works, services and projects to be completed during the year.

Organisational Structure and Workforce

Coonamble Shire Council

Staff are responsible for the delivery of key services and infrastructure for the benefit of our LGA. Council employees over 100 staff, across three directorates with the majority holding permanent full-time positions. Council is one of the largest employers in the Shire and offers a wide range of attractive benefits and a variety of employment opportunities. Working in Local Government and Council can be a rewarding career.

Council adopted a new organisational structure on 12 October 2022 and significant recruitment has resulted in the full complement of positions in the new structure being filled by April 2024.



Executive Leadership

General Manager	Mr Paul Gallagher
Director Corporate Services	Mr Bruce Quarmby
Director Infrastructure Services	Mrs Kerrie Murphy
Director Community, Planning, Development and Environment	Mr Barry Broe (from March 2024)
Executive Manager Corporate Governance	Ms Jenni Maundrell (from April 2024)

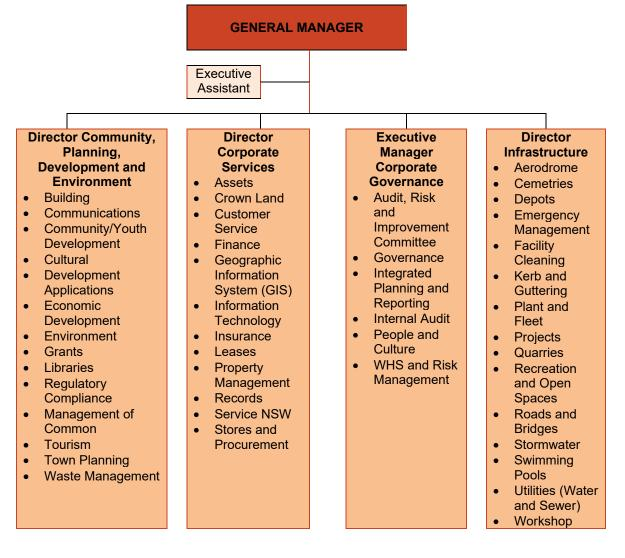


Diagram 3: Organisational Structure

Benefits of working for Council

There are a great many benefits of working for Council, including the following:

- Nine-day fortnight.
- Four weeks annual leave per year.
- Three weeks sick leave per year.
- · Long Service leave after five years.
- Access to carers leave, maternity and parental leave for supporting partners.
- Recognition of staff service.
- Employee Assistance Programme providing external and confidential counselling.
- Corporate Uniform Allowance as per current policy.
- Council provided hi-vis and safety work wear and Personal Protective Equipment (PPE).
- Ongoing training and development.
- Employee Social Club.
- Annual Union Picnic Day for relevant union members.
- ATSI employees are entitled to attend annual community NAIDOC Day events.

For senior management positions, benefits can also include relocation assistance, housing, executive leave, paid professional memberships and leaseback vehicles (including private use).

Staff Health & Wellbeing

To assist with providing a healthy work life balance we encourage use of our Employee Assistance Program through Lifeworks to provide an external and confidential counselling to staff and their families 24 hours a day seven days a week. Staff has the flexibility to access two days per calendar year of Health & Wellbeing Leave to monitor their own personal health.

Recognition of Long Serving Staff

Council celebrates its long serving staff each year.

Those that reached significant milestones with Council as at 30 June 2024 year were:

- Chris Ellis 25 years
- Matthew Johnson 15 years
- Jacob Nicol 10 years
- Stuart Lloyd 10 years
- Dale Johnson 5 years
- Jamie Peacock 5 years
- Kevin Haycock 5 years

Professional Development

Each year Council provides opportunities for staff, trainees and volunteers to attend training and professional development activities including seminars and conferences. Formal training activities ensure skilled and knowledgeable staff, resulting in better service to the community through the professional delivery of services and management of assets. For the 2023-2024 year, 140 staff attended various training opportunities and workshops, seminars and conferences, at a cost of

4.0 Progress Update

COMMUNITY STRATEGIC PLAN PROGRESS

The Community Strategic Plan 2022-2032 (CSP) was adopted in June 2022. The CSP identifies our values, strengths, challenges and opportunities for the future development and growth of the Coonamble Local Government Area.

DELIVERY PROGRAM AND OPERATIONAL PLAN PROGRESS

The Annual Report outlines the progress made and key achievements of the Delivery Program and Operational Plan in 2023 - 2024 to 30 June 2024.

As at 30 June 2024, of the 67 actions to be progressed, 15 actions were complete and 48 were progressing and 4 were not progressing. The full Progress Update Report 2023 - 2024 for the Delivery Program and Operational Plan can be found in Appendix A. The following chart provides a status breakdown of the 78 actions.

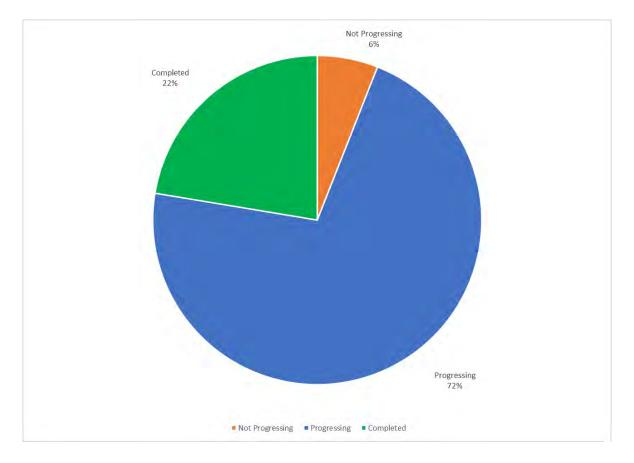


Diagram 4: Status of Delivery Program and Operations Plan Actions.

5.0 Statutory Declaration

The following matters are required to be reported by Council under Section 428(4), Section 406(3) of the *Local Government Act 1993* and the *Local Government (General) Regulation 2021* and are listed with the corresponding clause number. Figures given are for 2024 - 2025 and as at 30 June 2024.

Local Government Act 1993

Section 428(4) (a)

Council's Audited Financial Reports – refer Appendix B

SECTIONS 428(4)(c)-(d) MODERN SLAVERY STATEMENT

Introduction

This Modern Slavery Statement is provided by Coonamble Shire Council in accordance with Section 428 (4) of the NSW Local Government Act 1993.

This statement outlines Council's commitment to combatting modern slavery and the measures we have implement during this reporting period to reduce the risk of our procurement activities resulting in or contributing to human rights violations.

The legislation is new, and this is the second year of reporting requirements for Local Government in NSW. Coonamble Shire Council is committed to developing and implementing a three (3) year action plan to ensure that not does Council comply with the requirements of the Act, but also seeks to further refine and improve Council's processes and procedures on an ongoing basis.

Organisational Structure and Supply Chain

Coonamble Shire Council is Rural Council located in the Orana region of NSW and covers an area of 9,955 square kilometres. Council has approximately 100 fulltime equivalent staff spread across its three departments.

With an annual Operational budget of approximately \$29.9 million, Council's procurement function is decentralised given its three-department structure. We recognise the importance of taking steps to ensure that goods and services procured by and for our council are not the product of modern slavery.

Council's supply chain can be broken down into the following categories.

Supply Chain Category
Road's maintenance and construction services
Raw materials – infrastructure construction
Professional Services (law, town planning, engineering, project management etc.)
Solid Waste Services
Building maintenance services – Electrician, Plumber, Builders
Chemicals – water treatment
Plant and equipment
Quarry operations
Recreational Facilities management services

Utilities	
Stationary products	
IT products & licencing	
Childcare – food and services	

<u>Policy</u>

Coonamble Shire Council adopted a Modern Slavery Prevention Policy in December 2023. The policy outlines Council's commitment to preventing and addressing modern slavery in all its procurement activities. A copy of this policy is included in Appendix C.

<u>Outcomes</u>

Implementation of the above policy has resulted in the following actions undertaken and future initiatives planned in relation to Council's procurement processes.

Activity	Description	Actions Taken	Future Initiatives
Staff Awareness and Training	Staff awareness of modern slavery and Council's policy and expectations	Communicated to specific staff.	All Staff will be made aware of Council's policy and expectations towards modern slavery. The activity will be included in Council's action plan to be carried out.
	Staff training	Training provided to specific staff.	Training will be provided to all staff. The activity will be included in Council's action plan to be carried out.
Supplier engagement	Awareness of Council's policy and expectations	Council is yet to action.	An education program for Council suppliers is to be included in Council's action plan to be carried out.
	Supplier training	Council is yet to action.	Supplier training will be included in Council's action plan to be carried out.
	Supplier self- assessment questionnaire (SAQ)	SAQ has been developed. The document has been incorporated into Council's suite of RFT documentation.	SAQ to be distributed to Council suppliers. The activity will be included in Council's action plan to be carried out.
	High risk supplier engagement	Council is yet to action.	Council control measures to be further developed and refined. The activity will be included in Council's action plan to be carried out.
Risk Assessment	Inherent risk assessment at a category level	Draft risk assessment has been completed, further review and action is still required.	The draft risk assessment at category level is to be reviewed by Council management. The activity will be included in Council's

			action plan to be carried
			out.
	Pre-purchase checklist to identify higher risk procurements	Check list currently being drafted.	Once completed the pre- purchase checklist for high-risk procurements will be reviewed and implemented.
	Supplier risk assessment – existing suppliers	Council is yet to action.	A review will be scheduled in year one (1) of Council's action plan.
	Supplier risk assessment – new and potential suppliers	Purchasing from LGP Contracts and utilising modern slavery risk ratings. For purchases not on LGP Contracts Council will utilise the SAQ	These works will be scheduled into year one (1) of Council's action plan.
Tendering and contracting	Modern slavery tender criteria	Since the adoption of the policy in late 2023, Council has been including a modern slavery tender criterion as part of its standard RFT documentation.	The inclusion of Modern slavery tender criteria into Council contracts has commenced.
	Procurement process/procedure includes the requirement to assess that the tendered price allows for at least the minimum level of wages and other entitlements required by law.		
	Modern slavery contract clauses	A modern slavery contract clause has been developed and will be included as standard in Council contract documentation.	The inclusion of Modern contract clause into Council contracts has commenced.
	Supplier Code of Conduct	Council is yet to action.	The development of a supplier Code of Conduct will be included in Council's action plan.
Reporting and Grievance Mechanisms	Confidential reporting mechanism/process for staff, contractors, community to report concerns related to modern slavery.	Council is yet to action.	A review of systems is to be undertaken to incorporate confidential reporting mechanisms for both staff and the community to report concerns related to modern slavery.
Response and Remedy Framework	Response and remedy framework involving actions, such as facilitation of access to health, legal or psychosocial	Council is yet to action.	Council is yet to plan.

	services, financial compensation, and prevention of future harm.		
Monitoring and Review	Monitoring and review of the effectiveness of modern slavery related processes.	As this is first year under the new legislation, this is too early to action.	Monitor and review of the policy and processes will be programmed into year two and three of the Council action plan.

Management of High Risk Categories

Category	Due Diligence Measure	Progress	Planned
ICT Hardware	Supplier engagement	Council is awaiting guidance before commencing	Council intends to use peak industry bodies to provide guidance to Council.
	Modern slavery risk assessment of suppliers	Council is using LGP Contracts modern slavery risk ratings.	Nothing is planned.
	Modern slavery tender criteria	A criterion has been developed and will be included in the assessment process.	The inclusion of Modern slavery tender criteria into Council contracts has commenced.
	Modern slavery contract clauses	The clause has been developed and will be included in future contracts.	The inclusion of Modern contract clause into has commenced.
	Supplier Code of Conduct	Council is yet to action.	The development of a supplier Code of Conduct will be included in Council's action plan.
	Contract KPIs in relation to modern slavery in place		
	KPI measurement	Council is yet to action.	Development of KPI's is to be included in Council's action plan.
Renewable energy (Solar Panels)	Supplier engagement	Awaiting guidance before commencing.	Council intends to use peak industry bodies to provide guidance to Council.
	Modern slavery risk assessment of suppliers	Council is using LGP Contracts modern slavery risk ratings.	Nothing is planned.
	Modern slavery tender criteria	A criterion has been developed and will be included in the assessment process.	The inclusion of Modern slavery tender criteria into Council contracts has commenced.
	Modern slavery contract clauses	The clause has been developed and will be included in future contracts.	The inclusion of Modern contract clause into has commenced.
	Supplier Code of Conduct	Developed and in place/ Yet to be actioned	The development of a supplier Code of Conduct will be included in Council's action plan.

	Contract KPIs in relation to modern slavery in place		
	KPI measurement	Council is yet to action.	Development of KPI's is to be included in Council's action plan.
Cleaning services	Supplier engagement	Awaiting guidance before commencing.	Council intends to use peak industry bodies to provide guidance to Council.
	Modern slavery risk assessment of suppliers	Council is using LGP Contracts modern slavery risk ratings.	Nothing is planned.
	Modern slavery tender criteria	A criterion has been developed and will be included in the assessment process.	The inclusion of Modern slavery tender criteria into Council contracts has commenced.
	Modern slavery contract clauses	The clause has been developed and will be included in future contracts.	The inclusion of Modern contract clause into has commenced.
	Supplier Code of Conduct	Council is yet to action.	The development of a supplier Code of Conduct will be included in Council's action plan.
	Contract KPIs in relation to modern slavery in place		
	KPI measurement	Council is yet to action.	Development of KPI's is to be included in Council's action plan.

Local Government (General) Regulation 2005

CLAUSE 132 RATES AND CHARGES WRITTEN OFF

Rates and charges totalling \$132,902.50 were written off during the 2023 - 2024 financial year.

Pensioner Rebates\$104,149.96Write-off interest under Hardship Policy\$ Nil

Council received a Government subsidy of 55% of Pensioner Write-offs during the year. The 2023 - 2024 subsidy amounted to \$60,402.65.

REG CL 186 MAYORAL AND COUNCILLOR TRAINING AND DEVELOPMENT

In 2023 - 2024 the Mayor and Councillors received the following training and development:

- Media and social media training
- Audit, Risk and Improvement Committee (ARIC) information session
 - o Mayor Tim Horan
 - o Cr Adam Cohen
 - o Cr Bill Fisher
 - o Cr Pat Cullen

- o Cr Terry Lees
- Cr Brian Sommerville
- o Cr Barbara Deans

Additionally, the Mayor and Councillors attended:

- Annual Country Mayors Association Meetings:
 - Mayor Tim Horan
- LG NSW Annual Conference:
 - Mayor Tim Horan
 - Cr Terry Lees.

CLAUSE 217(1) (A) OVERSEAS VISITS

No overseas trips were undertaken by Council representatives during the 2023 - 2024 year.

CLAUSE 217(1) (A1) COUNCILLOR EXPENSES

The 2023 - 2024 fees for Councillors of the Coonamble Shire have been determined by Council within the limits approved by the Local Government Remuneration Tribunal as:

Councillor	\$11,440 per annum
Mayor	\$33,143 per annum

The total expenditure during the 2023 - 2024 year was:

Councillors' Fees	\$ 88,108.06
Mayoral Fees	\$ 22,573.20
Delegates' Expenses	\$ 13,563.62
Travel/Sustenance	\$ 18,022.25
Training	\$ 3,777.43
Councillor – other expenses	<u>\$ 1,746.90</u>
Total	<u>\$147,791.46</u>

CLAUSE 217 (1) (A1)

- (i) There is no dedicated office equipment made available to the Mayor or any individual councillor. Council does provide office facilities and access to Council communications equipment that may be used by Councillors in carrying out their civic functions.
- (ii) No communication facilities were provided to Councillors.
- (v) No interstate visits were undertaken by Councillors during the 2023 2024 year.
- (vii) There was no expense paid to any person who accompanied any Councillor in the performance of their civic function.
- (viii) No expenses were paid to any person for the provision of care for a child or an immediate family member of a Councillor to allow the Councillor to perform their civic function.

CLAUSE 217 (1) (A2) CONTRACTS AWARDED BY COUNCIL

Council awarded the following contracts in excess of \$150,000 during the 2023 - 2024 financial year:

Awarded To	Goods/Services Provided	Total contract amount (ex GST)
GCM Agencies	Supply and delivery of (1) Multipac 120HP-2 Padfoot Roller	\$178,500.00
Wheelhouse Concrete & Construction PTY LTD	Installation of a concrete footpath along Limerick Street, Coonamble	\$310,000.00
A.J Cohen & D.R Lee	Operation of the Coonamble Pool for the 2023/24 summer season	\$165,000.00
Wheelhouse Concrete & Construction PTY LTD	Refurbishment of changerooms and amenities at Coonamble Sportsground	\$528,000.00
Moe Jacobs Plumbing	Tooloon St Water Mains Replacement	\$220,594.58
JAC Pump Services PTY LTD	Conversion of Tooloon Street Sewer Pump station #2 from Dry Well to Wet Well	\$238,384.00
Edraak Consulting PTY LTD	Delivery of the Coonamble Youth Empowerment program	\$510,980.00
RIGORE PTY LTD	Provision of Surveying & Design Services - Tooraweenah Rd	\$173,860.41

CLAUSE 217 (1) (A3) SUMMARY OF LEGAL PROCEEDINGS

Council costs in regard to legal proceedings for 2023 - 2024 amounted to \$103,370.00

CLAUSE 217 (1) (A4) SUBSIDISED PRIVATE WORKS

Council did not undertake any subsidised private works during the year.

CLAUSE 217 (1) (A5) DONATIONS AND CONTRIBUTIONS UNDER SECTION 356

A total of \$84,317.57 was donated or contributed by Council during the year. Council has provided significant financial assistance to community organisations including:

Clontarf	Foundation	\$1,485.00
Aswini go fune	d me	\$1,000.00
Bus donation		\$109.64
Campbelltowr	n City Council	\$3,000.00
Coonamble A	uto Club	\$500.00
Coonamble Challenge and Campdraft		\$14,000.00
Coonamble C	ommunity Radio	\$1,330.00
Coonamble D	istrict Education Foundation	\$1,640.00
Coonamble D	V Collective	\$1,000.00
Coonamble G	reyhound Racing Club	\$3,000.00
Coonamble H	ack and Pony Club	\$250.00

Coonamble High School Coonamble Junior Rugby Coonamble Meals on Wheels Coonamble Netball Club Coonamble Poultry Club Coonamble Public School Coonamble Royal Far West Coonamble Royal Far West Coonamble Show Society Inc. Coonamble Swimming Club CWA of NSW Coonamble – Evening Gulargambone Central School Gulargambone Cricket Club	\$225.00 \$5,500.00 \$1,000.00 \$3,000.00 \$250.00 \$100.00 \$2,500.00 \$5,000.00 \$4,790.00 \$1,100.00 \$2,000.00 \$1,350.00
-	
-	
Coonamble Swimming Club	\$4,790.00
CWA of NSW Coonamble – Evening	\$1,100.00
Gulargambone Central School	\$100.00
Gulargambone Cricket Club	\$2,000.00
Gulargambone Tennis Club	\$1,350.00
Linda Ahsee	\$250.00
Marthaguy Picnic Races	\$4,000.00
Quambone Polocrosse Club Inc.	\$2,000.00
Quambone Public School	\$225.00
Gift card	\$100.00
Samantha McEwen	\$250.00
St Barnabas Anglican Parish of Bathurst	\$4,000.00
St Bridgid's Catholic Primary School	\$870.00

In addition to the financial assistance, Council provided in-kind support for events at the Coonamble Showground, totalling more than \$40,000.

Council also agreed to support the Quambone community's request for funding for the upgrade of the tennis courts. Council has allocated \$20,000 for these works in 2024.

CLAUSE 217 (1) (A6) DELEGATIONS TO EXTERNAL BODIES

Council has delegated the following functions to the organisations listed below:

- (i) Castlereagh Macquarie County Council undertakes noxious weed control across the Local Government Area.
- (ii) **Quambone Resources Committee** responsible for control and management of Quambone Memorial Hall in the village of Quambone.

CLAUSE 217 (1) (A7) COMPANIES IN WHICH COUNCIL HELD A CONTROLLING INTEREST

Council held no controlling interest in any Company.

CLAUSE 217 (1) (A8) PARTNERSHIPS, COOPERATIVES, JOINT VENTURES TO WHICH COUNCIL WAS A PARTY

Coonamble Shire Council is a member of the *North Western Library Service*, a cooperative providing library services to the Shires of Bogan, Coonamble, Gilgandra and Warren. The quality of library services are significantly enhanced by this participation.

CLAUSE 217 (1) (A9) EQUAL EMPLOYMENT OPPORTUNITY (EEO)

Council's policy provides an environment of equal employment opportunity in its workplace. Council believes that EEO creates a more diverse workplace, which results in better provisions to the community. Council's EEO Management Plan comprises four key strategies for an effective approach to EEO.

Activities undertaken during 2023 - 2024 are as follows:

- 1. Policies and procedures All policies and procedures conform with EEO principles:
 - EEO information included in new staff inductions.
 - Employee Assistance Program engaged and counselling services available to all staff.
- 2. Communication and awareness All staff understand EEO principles and their responsibilities and rights in relation to EEO:
 - Current EEO information posted on staff notice boards.
 - EEO Management Plan is included in induction package and reviewed by new staff at induction with responsibilities are conveyed to new Managers/Supervisors.
- 3. Training and development:
 - Training and development policy and procedures reflects EEO principles.
- 4. Implementation, evaluation and review EEO Management Plan is successfully implemented, effectively evaluated and periodically reviewed:
 - Staff with specific responsibilities in relation to the implementation of the EEO Management Plan are identified, responsibilities communicated during induction.
 - EEO Management Plan activities monitored and reviewed annually, with progress reported in this report.



CLAUSE 217 (1) (B) GENERAL MANAGER REMUNERATION

Total remuneration of the General Manager during the 2023 - 2024 year was \$324,187.

CLAUSE 217 (1) (C) SENIOR STAFF – REMUNERATION

Council's only designated Senior Staff position is that of the General Manager.

CLAUSE 217 (1) (D) LABOUR STATISTICS - COUNCIL

The Secretary of the Department of Planning and Environment has stipulated that reported data is to be as of 14 February 2024.

Number of persons directly employed by Council	Number of persons who performed paid work as at 14 February 2024
Permanent full-time basis	89
Permanent part-time basis	5
Casual basis	26
Under a fixed-term contract	2
Number of persons employed by the Council who are senior staff for the purposes of the <i>Local Government Act</i> 1993	1
Number of persons engaged by the Council, under a contract or other arrangement with the person's employer, that is wholly or principally for the labour of the person, and	3
Number of persons supplied to the Council, under a contract or other arrangement with the person's employer, as an apprentice or trainee.	1

CLAUSE 217 (1) (E) STORMWATER MANAGEMENT SERVICES

Council did not levy any charge for stormwater management services during 2023 - 2024.

CLAUSE 217 (1) (F) COMPANION ANIMALS ACT AND REGULATION

Total expenditure by Council on companion animal management and activities in 2023 - 2024 was \$100,405.57.

Pets add another dimension to our lives, bringing constant companionship, friendship and loyalty and trust. It is mandatory under the *Companion Animals Act 1998* that pet owners ensure their cats and dogs are microchipped for identification and registered with their local Council. Animal control is an important function of Council, and the following information is provided to ensure Council's activities during the year in relation to enforcing and ensuring compliance with the *Companion Animals Act 1998* and the *Companion Animals Regulation 2018*:

Companion animal control report and statistics

The following tables provides a summary of Council's management of companion animals.

Table 1 – Dogs impounded and overall statistics.

2023 -	- 2024
Dogs Impounded	143

Coonamble Shire Council Annual Report 2023–2024 Page | 33

Returned	71
Euthanised	27
Rehomed	80

Table 2 – Cats impounded and overall statistics.

2023 - 2024						
Cats impounded	58					
Returned	6					
Euthanised	26					
Rehomed	25					

These statistics are consistent with previous years. Pet owners rarely claim their impounded animals.

The low rate of impounded dogs returned to owners is a concern for Council. Generally, animals are not microchipped or registered, leading to Council's inability to return animals to their owners. Despite Council's previous free microchipping days, registration can be a cost prohibitive exercise for some and lack of awareness on the issue despite Council's numerous attempts to engage with customers through correspondence and social media. There were no free microchipping days offered last financial year.

The following provides a summary of correspondence sent out to owners of animals.

Correspondence	2023 - 2024
Infringements (Animals)	6
Infringements (Other)	0
Change of Details	44
Microchipped dogs	105
Registrations	62
Nuisance dog declaration	0
Dangerous dog declaration	5
Menace dog declaration	2
Seized Dogs	3
Notice of Possession	8

Table 3 – Summary of Companion Animal Correspondence.

Other Statutory Information reporting requirements

SWIMMING POOLS REGULATION 2018 (SP REG) CL 23 SWIMMING POOLS ACT 1992 (SP ACT), S 22F (2)

Private swimming pool inspection by type	Number
Tourist & Visitor Accommodation	Nil
Premises with two (2) or more dwellings	Nil
Residential	5
Certificate Issued	Number
Resulted in issue of Certificate of Compliance under s22d of SP ACT	5
Resulted in issue of Certificate of Non- compliance	Nil
Resulted in issue of Certificate under s30C of the SP Act	Nil

OFFICE OF LOCAL GOVERNMENT CAPITAL EXPENDITURE GUIDELINES

Capital Works Reporting

There were no capital works projects requiring reporting for Council in 2023 - 2024.

CARERS RECOGNITION ACT 2010 S8(2)

Council is not considered a 'human services agencies' under the Act in 2023 - 2024 and are therefore not required to report on compliance with the Act.

DISABILITY INCLUSION ACT S13

Council adopted the Disability Inclusion Action Plan (DIAP) in June 2017.

The Plan demonstrates Council's commitment to improving access and inclusion and identifies what Council can do to promote and achieve equality for residents and visitors to the Coonamble Shire. Council has scheduled the review of the Plan in the next financial year.

ENVIRONMENTAL PLANNING & ASSESSMENT ACT 1979 S7.5(5)

Compliance and effect of relevant planning agreements. Council had no relevant planning agreements in force in 2023 - 2024.

ENVIRONMENT PLANNING AND ASSESSMENT REGULATION 2021 CL 218A (1)

Council has no relevant contributions plans in 2023 - 2024.

FISHERIES MANAGEMENT ACT 1994, S220ZT (2)

Council is not responsible for any relevant threat and abatement plan in 2023 - 2024.

Coonamble Shire Council Annual Report 2023–2024 Page | 35

PUBLIC INTEREST DISCLOSURES ACT 1994 SECTION 31 PUBLIC INTEREST DISCLOSURES REGULATION 2011 CL 4

Council must report annually on its obligations under the Public Interest Disclosures Act 1994. The report for the year ended 30 June 2023, advised that there had been no Public Interest Disclosures (PID) during the financial year.

Disclosure Activity Type	Made By Public Officials Performing Their Day-To- Day Functions	Under a Statutory or Other Legal Obligation	All Other PIDS
Number of public officials who have made a public interest disclosure	0	0	0
Number of public interest disclosures received	0	0	0
Number of public interest disclosures received relating to each of the following:	0	0	0
(i) corrupt conduct,	0	0	0
(ii) maladministration,	0	0	0
(iii) serious and substantial waste of public money or local government money (as appropriate),	0	0	0
(iv) government information contraventions,	0	0	0
(v) local government pecuniary interest contraventions,	0	0	0
Number of public interest disclosures finalised	0	0	0

GOVERNMENT INFORMATION (PUBLIC ACCESS) ACT 2009, S 125(1) GOVERNMENT INFORMATION (PUBLIC ACCESS) REGULATION 2018, CL 8, SCHEDULE 2

Clause 8A: Details of the review carried out by the agency under section 7 (3) of the Act during the reporting year and the details of any information made publicly available by the agency as a result of the review.

Review Carried Out by the Agency	Information Made Publicly Available by the Agency						
Yes Yes							
The Following Disclosure Were Made Public, Pecuniary Interest Disclosure and Related Parties. Information Relating to Approved Development Applications. None							

Clause 8B: The total number of access applications received by the agency during the reporting year (including withdrawn applications but not including invalid applications)

Total Number of Applications Received

Clause 8C: The total number of access applications received by the agency during the reporting year that the agency refused either wholly or partly, because the application was for the disclosure of information referred to in Schedule 1 to the Act (information for which there is conclusive presumption of overriding public interest against disclosure)

Coonamble Shire Council Annual Report 2023–2024 Page | 36

TABLE A - NUMBER OF APPLICATIONS BY TYPE OF APPLICATION AND OUTCOME										
Applicant by type	Access granted in full	Access granted in part	Access refused in full	Information not held	Information already available	Refuse to deal with application	Refuse to confirm/deny whether the information is held	Application withdrawn	Total	% of Total
Media	0	0	0	0	0	0	0	0	0	0
Members of Parliament	0	0	0	0	0	0	0	0	0	0
Private sector business	1	0	0	0	0	0	0	0	1	25
Not-for-profit organisation or community group	0	0	0	0	0	0	0	0	0	0
Member of public (by legal representative)	1	0	0	0	0	0	0	0	1	25
Member of public (other)	1	0	1	0	0	0	0	0	2	50
Total	3	0	1	0	0	0	0	0	4	100
% of Total	75	0	25	0	0	0	0	0		

STATISTICAL INFORMATION ABOUT ACCESS APPLICATIONS (SCHEDULE 2)

* More than one decision can be made in respect of a particular access application. If so, a recording must be made in relation to each such decision. This also applies to Table B

Coonamble Shire Council Annual Report 2021-2022

	TABLE B - NUMBER OF APPLICATIONS BY TYPE OF APPLICATION AND OUTCOME									
Applicant by type	Access granted in full	Access granted in part	Access refused in full	Information not held	Information already available	Refuse to deal with application	Refuse to confirm/deny whether the information is held	Application withdrawn	Total	% of Total
Personal information application *	0	0	0	0	0	0	0	0	0	0
Access information (other than personal information applications)	3	0	1	0	0	0	0	0	4	100%
Access information that are partly personal information applications and partly others	0	0	0	0	0	0	0	0	0	0
Total	3	0	1	0	0	0	0	0	4	100%
% of Total	75		25							

NUMBER OF ARRUNATIONS BY TYPE OF ARRUNATION AND OU

*A personal information application is an access application for personal information (as defined in clause 4 of Schedule 4 to the Act) about the applicant (the applicant being an individual).

Coonamble Shire Council Annual Report 2023–2024 Page | 39

TABLE C: INVALID APPLICATIONS								
Reason For Invalidity	No. Of Applications	% Of Total						
Application does not comply with formal requirements (section 41 of the Act).	0	0%						
Application is for excluded information of the agency (section 43 of the Act).	0	0%						
Application contravenes restraint order (section 110 of the Act).	0	0%						
Total Number of invalid applications received.	0	0%						
Invalid applications that subsequently became valid applications.	0	0%						

TABLE D: CONCLUSIVE PRESUMPTION OF OVERRIDING DISCLOSURE: MATTERS LISTED IN SCHED		GAINST
	No. Of Times	% Of
	Consideration Used *	Total
Overriding secrecy laws	0	0%
Cabinet information	0	0%
Executive Council information	1	100%
Contempt	0	0%
Legal professional privilege	0	0%
Excluded information	0	0%
Documents affecting law enforcement and public safety	0	0%
Transport safety	0	0%
Adoption	0	0%
Care and protection of children	0	0%
Ministerial code of conduct	0	0%
Aboriginal and environmental heritage	0	0%
Privilege general – Sch 1 (5A)	0	0%
Information provided to High-Risk Offenders Assessment	0	0%
Committee		
TOTAL	0	0%

* More than one public interest consideration may apply in relation to a particular access application and, if so, each such consideration is to be recorded (but only once per application). This also applies in relation to Table E.

Coonamble Shire Council Annual Report 2021-2022

TABLE E: OTHER PUBLIC INTEREST CONS DISCLOSURE: MATTERS LISTED IN TABLE TO SECTION		AGAINST
	Number of occasions when application not successful	% of Total
Responsible and effective government	1	100%
Law enforcement and security	0	0%
Individual rights, judicial processes and natural justice	0	0%
Business interests of agencies and other persons	0	0%
Environment, culture, economy and general matters	0	0%
Secrecy provisions	0	0%
Exempt documents under interstate Freedom of Information Legislation	0	0%
Total	0	

TABLE F: TIMELINESS		
	No of applications	% of Total
Decided within the statutory timeframe (20 days plus any extensions)	2	50%
Decided after 35 days (by agreement with applicant)	2	50%
Not decided within time (deemed refusal)	0	0%
Total	4	100

TABLE G: NUMBER OF APPLICATIONS REVIEWED UNDER PART 5 OF THE ACT(BY TYPE OF REVIEW AND OUTCOME)							
	Decision Varied	Decision Upheld	Total	% of Total			
Internal review	0	0	0	0%			
Review by Information Commissioner*	0	0	0	0%			
Internal review following recommendation under section 93 of the Act	0	0	0	0%			
Review by ADT	0	0	0	0%			
Total	0	0	0	0%			

*The Information Commissioner does not have the authority to vary decisions but can make recommendations to the original decision-maker. The data in this case indicates that a recommendation to vary or uphold the original decision has been made by the Information Commissioner.

Coonamble Shire Council Annual Report 2023–2024 Page | 41

TABLE H: APPLICATIONS FOR REVIEW UNDER PART S APPLICANT)	5 OF THE ACT (TY	PE BY
	No. of applications for review	% of Total
Applications by access applicants	0	0%
Applications by persons to whom information the subject of access application relates (see section 54 of the Act)	0	0%


TABLE I: APPLICAT	TONS TRANSFERRED TO OTH Number or applications transferred	IER AGENCIES. % of Total
Agency - Initiated Transfers	0	0%
Applicant - Initiated Transfers	0	0%
Total	0	




Appendices

Appendix A: Delivery Program 2023-2024 Progress Update Report Appendix B: Financial Statements 2023-2024 Appendix C: State of our Shire Report 2024 Appendix D: State of the Environment Report 2024

Coonamble Shire Council Annual Report 2023–2024 Page | 43



COONANBLE Shire C@uncil



Section 4 Reporting on Delivery Program

Theme: Our People

We are connected, cohesive and vibrant

Initiate and contribute to effective and needs-based community programs which enhance engagement

Improve community and youth services through enhanced programs, procedures and processes.

DP Action Name	Target	Status	Progress	Annual Comment	Indicator
P1.1.1.1 Promote and support the development of a whole of community Youth Interagency Framework which builds on collaboration.	Youth Interagency Framework Developed.	Not Progressing	30%	Youth week was launched in coordination with the high schools in Coonamble and Gulargambone as a first step towards this goal. Great feedback was collected from the youth on the needs as they see it. Youth interested enrolled in the Youth Empowerment Program and are going through the required training. This growing group of youth will, in time, put together a whole of community framework for youth collaboration	

DP Action Name	Target	Status	Progress	Annual Comment	Indicator
P1.1.1.2 Build on well attended and vibrant youth programs and initiatives including school holiday programs and Youth Council.	Number of your programs and initiatives increase in line with the service provided.	Progressing	100%	This year saw well designed and attended educational activities for every holiday program in both Gulargambone and Coonamble with great support from the services. The youth week was a great start. The educational Youth Empowerment Program was also launched successfully, working with 11-14 and 15-18 years of age cohorts. After-School Care in both Quambone and Gulargambone continues.	

DP Action Name	Target	Status	Progress	Annual Comment	Indicator
P1.1.1.3 Prepare relevant procedures and policies which results in safe, well attended and enhanced programs.	Policies and procedures created and adopted.	Progressing	20%	Council continues to develop polices to support implementation of programs (e.g. WHS).	

Enhance safer regulatory and compliance strategies and operations.

DP Action Name	Target	Status	Progress	Annual Comment	Indicator
P1.1.2.1 Review Council's regulatory and compliance services including policies, procedures and community engagement tools.	Complete review.	Progressing	5%	Enforcement Policy, Infant and Feral Animal Policy, Swimming Pool Barrier Inspection Policy, Onsite Waste Water Management System Policy and Local Orders Policy for overgrown vegetation have been completed and adopted by Council. Companion Animals Management Plan and Keeping of Domestic Animals Policy are scheduled for review in early 2025.	

Coonamble Shire Council Annual Report - Appendix A.

DP Action Name	Target	Status	Progress	Annual Comment	Indicator
P1.1.2.2 Develop an action plan to address the housing issues within our communities.	Action Plan developed for housing strategy.	Progressing	10%	Housing Strategy being scoped and grant funding sought.	

We are healthier

Improve access to health services locally.

Connect with key health service stakeholders and collaboratively advocate for enhanced local health services.

DP Action Name	Target	Status	Progress	Annual Comment	Indicator
P1.2.1.1 Action the Economic Development Strategy 2021 (2.3.1) to work with our community's health services stakeholders to understand and address gap areas in our health services via a gap analysis.	Gap analysis undertaken.	Progressing	10%	Created a directory of all health services in the region and conducted a gap analysis session based on the desk study available.	

We feel safe, secure and supported

Create safe places, spaces and feelings.

Collaborate successfully to deliver programs, projects and initiatives which make our community safe and resilient.

DP Action Name	Target	Status	Progress	Annual Comment	Indicator
P1.3.1.1 Actively participate in initiatives for the reduction of crime including maintaining and improving our connections with local command, interagency and other service providers.	Number of initiatives undertaken and continues to increase.	Progressing	40%	Participated in interagency meetings in Coonamble and Gulargambone and local initiatives such as safer Coonamble. Work continues with the Youth in two age groups through the Youth empowerment program as a prevention / educational initiative.	

DP Action Name	Target	Status	Progress	Annual Comment	Indicator
P1.3.1.2 Achieve crime prevention through environmental design.	Number of CPTED undertaken.	Progressing	80%	CPTED principles adopted and considered in planning and design processes.	

Ensure we contribute to and plan for disaster preparedness, response and resilience.

DP Action Name	Target	Status	Progress	Annual Comment	Indicator
P1.3.2.1 Implement Flood Risk Management Plan (2021)'s recommendation and actions.	Number of recommendations and actions completed.	Progressing	10%	Work is progressing in implementing the recommendations/actions from the FRMP. Further implementation of the Flood Risk Management Plan will require funding in the 2024-25 budget.	

DP Action Name	Target	Status	Progress	Annual Comment	Indicator
P1.3.2.2 Support State agencies in bushfire planning including assisting to establish new facilities.	Progress of new facility.	Complete	100%	Council has continued to participate in regular meetings with Emergency services and progressing the drafting of Disaster Preparedness plans with relevant combat agencies.	

Amend and improve our planning instruments and development control plans.

DP Action Name	Target	Status	Progress	Annual Comment	Indicator
P1.3.3.1 Review and resolve impediment to the approval of the Coonamble Local Environmental Plan Amendment.	Planning Proposal lodged to DPIE.	Progressing	30%	A Rural Land Use Strategy was adopted by Council in April 2024. This strategy provides a number of actions to address the impediment to the Coonamble Local Environmental Plan amendment. This includes undertaking a review of rural zoned land to determine appropriate lot sizes.	

Authorise domestic animal control initiatives which are successful in reducing issues for our community.

DP Action Name	Target	Status	Progress	Annual Comment	Indicator
P1.3.4.1 Investigate future opportunities for animal welfare and the pound facility	Completed Coonamble Pound Asset Management Plan.	Progressing	15%	Locations for a potential new pound are being considered.	

DP Action Name	Target	Status	Progress	Annual Comment	Indicator
P1.3.4.2 Deliver an animal welfare program.	Number of programs undertaken and number of take up.	Progressing	60%	Council offers a subsidised desexing program in partnership with North West Vets. Regulatory staff work with a number of rehoming organisations to rehome unwanted pets. A new feral and infant animal policy was introduced in 2024.	

DP Action Name	Target	Status	Progress	Annual Comment	Indicator
P1.3.4.3 Educate and engage with the community and animal owners to	Number of engagements.	Progressing	10%	Council staff participated in the Wellbeing Day held on 19/10/2023 and provided information on responsible pet ownership.	
improve understanding on companion animal management.	correspondences sent.			Council Regulatory Officer's routinely engage with the community to encourage responsible pet ownership.	

Our connection to our culture is stronger than ever

Deliver and support cultural initiatives which strengthen connection to country and traditional and unique identities.

Facilitate creative and artistic initiatives that strengthens our connection to our identities, culture and our land.

DP Action Name	Target	Status	Progress	Annual Comment	Indicator
P2.1.1.1 Implement the Public Arts Policy, and appoint members to the Public Art Panel.	Public Art Policy implemented. Public Art Panel appointed.	Complete	100%	Policy adopted and panel appointed.	

Coonamble Shire Council Annual Report - Appendix A.

DP Action Name	Target	Status	Progress	Annual Comment	Indicator
P2.1.1.2 Upon funding approval, construct public art elements of the Masterplan including the Coonamble Region Art Trail.	Number of elements designed or constructed.	Progressing	85%	Project coordinator appointed to liaise between Council, Aboriginal organisations and artists. Project plan established and initiated.	

DP Action Name	Target	Status	Progress	Annual Comment	Indicator
P2.1.1.3 Support and deliver creative and cultural programs which strengthens our community's identity and connection to each other.	Number of programs and events supported.	Progressing	50%	A suite of activities has been conducted involving collaborating with service providers each school holiday program for a whole of community educational program, Youth week program including respectful relationship board games, motivational speakers, Seniors annual get together, First Light's Youth Empowerment Program, NAIDOC week and NAIDOC day, Express yourself Workshops.	

Deliver dynamic and diverse cultural services.

DP Action Name	Target	Status	Progress	Annual Comment	Indicator
P2.1.2.1 Coordinate dynamic library programs and projects which increase our community's engagement and maintains their satisfaction with our library service.	Number of programs and projects delivered.	Complete	100%	Library is being used increasingly as a hub for community learning. The Dolly Parton Imagination Library initiative that is a community-based, book gifting early literacy intervention will continue in Coonamble that sends a book a month into the home of a child. Library has partnered with Youth Empowerment Program to offer seniors tech support at fortnightly meetings. Seniors and playgroups use the space consistently.	

Coonamble Shire Council Annual Report - Appendix A.

DP Action Name	Target	Status	Progress	Annual Comment	Indicator
P2.1.2.2 Provide opportunities to the Aboriginal and Multicultural members of our communities in cultural activities.	Number of events supported. NAIDOC Week Events.	Progressing	15%	NAIDOC week Launch was supported by the Shire as the launch of the July school holiday programs and welcomed whole of Community to the Launch. The theme of the holiday program was NAIDOC NAIDOC day was also supported by the shire involving all schools and services in a massive day of celebrations.	

Plan, support and deliver an exciting and diverse community events scene where our community and our visitors can celebrate, engage and connect.

Encourage, host and promote dynamic and vibrant program of events and activities.

DP Action Name	Target	Status	Progress	Annual Comment	Indicator
P2.2.1.1 Identify and invest in infrastructure and upgrades which facilitate the hosting of events in the LGA.	Number of upgrades undertaken. Number of investments.	Complete	100%	Investment was made in the Rodeo Arena at Coonamble Showground for the hosting of the PBR and Rodeo & Campdraft event. Upgrades were made to Coonamble Sportsground and irrigation as well as the construction of the Quambone Park amenities.	

Coonamble Shire Council Annual Report - Appendix A.

DP Action Name	Target	Status	Progress	Annual Comment	Indicator
P2.2.1.2 Deliver and build capacity of our community to host and attract regular and signature events.	Number of building capacity programs/training delivered.	Progressing	35%	Capacity to host additional campers was achieved by creating a primite camping area on the Crown Land opposite the Coonamble Showground for use during the Rodeo and Campdraft in June 2023. This will be utilised at all future events hosted by the Showground. The standard and number of motel facilities has increased with new ownership of The Artesian Motel. The business community's willingness to open businesses on Sundays of major weekend events remains static. The Coonamble Christmas Street Party identified areas where greater systemisation of process would ensure improved bump-in-and bump- out.	

We are the community of good sports

Provide support to our sporting, recreation and community organisations which drives improved sporting and recreational opportunities for our community.

Build capacity through sporting, recreation and community initiatives to sustain and/or grow their offering to the community.

DP Action Name	Target	Status	Progress	Annual Comment	Indicator
P3.1.1.1 Deliver grant funding application support to sporting, recreation and community organisations to sustain and grow their offering to the community.	Number of grant applications applied. Number of grant applications successful.	Progressing	35%	Funding of \$520,000 was secured under the Stronger Country Communities Fund to replace and upgrade the amenities at the Gulargambone Sportsground. This will be actioned in the next reporting period; Design plans prepared and tender advertised.	

Coonamble Shire Council Annual Report - Appendix A.

Improve the quality of our parks, open spaces, sporting and recreational facilities, including the MacDonald Park Masterplan Precinct.

Progress the Masterplan for MacDonald Park Precinct.

DP Action Name	Target	Status	Progress	Annual Comment	Indicator
P3.1.2.1 Community consultation for the Macdonald Park Masterplan completed.	Community consultation completed.	Progressing	100%	Workshop was held with Councillors and an agreed approach to the development of Macdonald Park and the swimming pool was agreed to.Macdonald Park has progressed with improvements and the swimming pool will be progressively improved as funds become available.	

Further advance the Coonamble Sportsground facility to meet the needs and expectations of our local, regional and state sporting and recreation stakeholders.

DP Action Name	Target	Status	Progress	Annual Comment	Indicator
P3.2.2.1 Improve and attract funding for our sporting facilities across the LGA including; completed Coonamble Sportsground's female changerooms and public amenities; completed Gulargambone Sportsground canteen and amenities.	Number of grants applied for. Number of grants successful.	Progressing	65%	Grant funding under the Drought Support Program was utilised to improve the irrigation and the canteen facilities at the Coonamble Sportsground: completed. A grant of \$491,850 was secured under the Female Friendly Community Sport Facilities and Lighting Upgrades Grant Program to uprade the changerooms under the grandstand, suitable for use by women, as well as to improve the disability toilet and other public toilets at the Sportsground to encourage more participation of girls in sports and as spectators. Implementation of these grant-funded projects is scheduled for the next reporting period: completed. A grant of \$450,000 was secured under the Stronger Country Communities Fund to construct women's changeroom facilities at the Sportsground: continues to progress.	

Coonamble Shire Council Annual Report - Appendix A.

Theme: Our Economy

Our economy is sustainable, prosperous and diversified

Grow our reputation as an LGA of choice to live, work and invest.

Develop and deliver Coonamble LGA brand building initiatives as per the Economic Development Strategy 2021 and including the LGA's workforce challenges.

DP Action Name	Target	Status	Progress	Annual Comment	Indicator
ED1.1.1.1 Real Country Strategy progressed including business case for the associated tourism infrastructure. Funding pursued.	Number of initiatives established and offered.	Progressing	75%	Real Country branded collateral continues to be developed and utilised across all three Shires of Coonamble, Gilgandra and Warrumbungles. Local events are being branded and marketed with the 'Real Country' logo. Social media marketing is increasing the number of click-throughs to the 'Visit Coonamble' webpage. The Real Country Destination Strategic Plan completed, with preliminary business case and quantity survey for development of the Warrena Creek Reserve.	

Progress strategic Economic Development and Growth priority projects: Coonamble CBD precinct including laneway and carparking, and beautification projects at Quambone and Gulargambone.

DP Action Name	Target	Status	Progress	Annual Comment	Indicator
ED1.1.2.1 Masterplan priority project: Street Tree Transition Planting 2033 – consultation complete, planting commenced. precinct (laneway and carpark).	Complete Masterplan	Progressing	100%	Council has recently adopted the Active Transport Plan which will drive the footpath and cycle way developments in the towns, the Street tree planting program will now be used in conjunction with both plans for a concerted approach to infrastructure future planning.	

Coonamble Shire Council Annual Report - Appendix A.

DP Action Name	Target	Status	Progress	Annual Comment	Indicator
ED1.1.2.2 Masterplan priority project: Progress reactivation	Number of priority projects delivered to	Progressing	35%	Action on the Coonamble Shire Masterplan includes progress with:	
opportunities/projects for Coonamble CBD, including property development	shovel ready.			• A walking loop around the Coonamble Sportsground (funding secured through the Stronger Country Communities Fund) - completed.	
				• A footpath along Limerick Street, Coonamble (rather than a riverwalk from the CBD to Nebea Street, that was not feasible given riverbank erosion and land ownership) (funding secured through the Active Transport TfNSW fund) - progressing.	
				• A footpath design from the Multipurpose Service (hospital) to the Showground (funded through Active Transport TfNSW for design only has been secured) - progressing.	
				• Continued the process of land acquisition for the Coonamble Artesian Bathing Experience on the Crown Land site neighbouring the Coonamble Jockey Club: abandoned; Council resolved to purchase freehold land at River Road, Coonamble, as an alternative site for the development.	

Coonamble Shire Council Annual Report - Appendix A.

Adopt strategies which produce adequate and quality education choices for our community, from early childhood to tertiary and beyond.

Support and engage with our community and education providers to ensure our community's education needs from early childhood to tertiary, are understood and met.

DP Action Name	Target	Status	Progress	Annual Comment	Indicator
ED1.3.1.1 Commence an education mapping exercise for the LGA to understand the needs and priorities of our community and education providers.	Education mapping exercise commenced.	Progressing	15%	Meeting held with early childhood educators, who highlighted that there are sufficient places for children. The constraint is attracting and providing housing of a quality that will retain childcare workers.	

Coonamble Shire Council Annual Report - Appendix A.

Theme: Our Infrastructure

Our road network makes it possible for our economy, industries and community to prosper

Employ a strategic approach to the management of our critical road network.

Complete, adequately resource and deliver upon the road network's Asset Management Plan.

DP Action Name	Target	Status	Progress	Annual Comment	Indicator
I1.1.1.1 Implement actions from the Road Asset Management Plans (AMP).	Resourcing of Asset Management Plans achieved.	Complete	100%	The development and resourcing of the roads SAMP is done and continuing in conjunction with the operational plan.	

Plan and achieve strategic and efficient roads programs and operations.

DP Action Name	Target	Status	Progress	Annual Comment	Indicator
I1.1.2.1 Increase the capacity and efficiency of our roads teams through training, development and operations.	Bridge inspections: 6 x structural inspections/yr., 16 x routine inspections/yr. Road maintenance expenditure ratio (\$/km) within 20% of industry benchmark.	Progressing	75%	Staff have been going through professional development in road maintenance practices, a work program for the acquittal of grant funding has been developed for execution. Council implementing program of works, incorporating use of hired plant to extend reach of works. Inspections undertaken by external party to address structural and visual requirements.	

Engage successfully with the community to achieve improved understanding of the needs and expectations of our community in regards to our road network.

DP Action Name	Target	Status	Progress	Annual Comment	Indicator
I1.1.3.1 Progress our engagement with the community via the Roads committee.	Number of meetings in line with terms of references.	Complete	100%	Community engagement undertaken with the community on a needs basis. The Monthly Progress Report which is presented to Council provides clear information on progress and expenditure on capital projects.	

Coonamble Shire Council Annual Report - Appendix A.

Develop and deliver strategies for our road network which maximises external funding opportunities.

DP Action Name	Target	Status	Progress	Annual Comment	Indicator
I1.1.4.1 Deliver funded disaster works across road network.	System architecture mapped out.	Complete	100%	Council has engaged, through Plant Hire Tender, contractors to assist with delivery of the AGRN987 Flood damage works. The work on each road will also receive maintenance at the time. This action is complete for this FY.	

DP Action Name	Target	Status	Progress	Annual Comment	Indicator
	External funding to output ratio maximised.	Complete	100%	Funding has been maximised for roads with over \$35 million in external funding approvals.	

Complete the Tooraweenah Road upgrade project, on time and on budget.

DP Action Name	Target	Status	Progress	Annual Comment	Indicator
I1.1.5.1 Achieve 50% completion of the Tooraweenah Rd upgrade project. Completed on time and on budget.	50% completion rate.	Progressing	15%	Final IFC drawing set, Review of Environment Factors (REF) and flood modeling has been completed. Majority of the box culverts have been purchased and delivered to site. Request for additional funding has been submitted to the Australia Government for consideration.	

Our water infrastructure and services are fit for our community and our future

Strengthen our strategic approach to the management of our water infrastructure and services.

Complete, adequately resource and successfully implement strategic plans for our water infrastructure.

DP Action Name	Target	Status	Progress	Annual Comment	Indicator
I1.2.1.1 Evolve community engagement tools and methods to achieve increased community participation.	Increase community engagement	Progressing	80%	A number of community consultation sessions were held throughout the year for major projects and strategy development, according to Council's Community Engagement Strategy.	

DP Action Name	Target	Status	Progress	Annual Comment	Indicator
I1.2.1.2 Adopt the Integrated Water Cycle Management Plan.	IWCMP adopted. IWCMP supporting asset management and the leveraging of funding opportunities.	Progressing	40%	IWCM report has been sent to DPE for comments, expecting it back to Council for final review.	

Our sewerage and urban drainage infrastructure and services are fit for our community and our future

Improve our strategic approach to the management of our sewerage infrastructure and services.

Complete, adequately resource and successfully implement strategic plans for our sewerage infrastructure.

DP Action Name	Target	Status	Progress	Annual Comment	Indicator
I1.3.1.1 Complete a feasibility analysis of options for the Coonamble Sewerage Treatment Plant.	Feasibility study completed and design phase commenced.	Progressing	25%	Public Works Advisory has completed the Options Study for Coonamble STP. Concept study currently being completed.	

Coonamble Shire Council Annual Report - Appendix A.

DP Action Name	Target	Status	Progress	Annual Comment	Indicator
11.3.1.2 Introduce Trade Waste Policy amnesty period and receive trade waste applications from commercial operators.	Policy adopted by Council and implemented.	Progressing	20%	This action was scoped and consultation has been conducted with key internal and external stakeholders. Further consultation will need to be had to ensure that the implementation of Councils Liquid Trade Strategy does not negatively impact the key external stakeholders.	

Strengthen our strategic approach to the management of our urban drainage infrastructure and services.

DP Action Name	Target	Status	Progress	Annual Comment	Indicator
I1.4.1.1 Implement the kerb and gutter Asset Management Plan (AMP). including the Replacement Program.	Components considered in the Asset Management Plan developed and resourced.	Progressing	60%	Progressing with project scoping.	

Complete, adequately resource and successfully implement strategic plans for our urban drainage infrastructure.

DP Action Name	Target	Status	Progress	Annual Comment	Indicator
I1.4.1.2 Implement the stormwater infrastructure Asset Management Plan (AMP).	Asset Management Plan developed and resourced.	Progressing	55%	Progressing with project scoping.	

Coonamble Shire Council Annual Report - Appendix A.

Our essential assets and infrastructure enables our community and economy to prosper

Adopt successful strategies which maximises our community's access to quality infrastructure and assets.

Successfully represent the interests of our community with regards to rail freight.

DP Action Name	Target	Status	Progress	Annual Comment	Indicator
I1.5.1.1 Respond and engage where appropriate with the Inland Rail project and other rail infrastructure services and projects to advocate for best outcomes for our community.	Engagement and respond to all Inland Rail project as they arise and as required.	Complete	100%	Communications are ongoing and meetings held as required.	

Create and adopt strategies and operations which improve the quality and efficiency of the Coonamble Livestock Regional Market.

DP Action Name	Target	Status	Progress	Annual Comment	Indicator
I1.5.2.1 Develop and resource the Asset Management Plan for the Coonamble Regional Livestock Market.	Saleyard Asset Management Plan developed and resourced.	Progressing	5%	Not completed due to competing priorities. An audit of assets will be conducted in early 2025 with a bid for the development of an Asset Management Plan for the 2025-26 budget.	

DP Action Name	Target	Status	Progress	Annual Comment	Indicator
I1.5.2.2 All parties operating in accordance with the Saleyard Advisory Committee Charter.	Saleyard Advisory Committee Charter implemented.	Progressing	70%	A total of six (6) cattle sales were held during 2023/2024. Council continues to operate in accordance with the Charter.	

Coonamble Shire Council Annual Report - Appendix A.

Develop and implement strategies and operations which deliver quality and well managed Council assets and infrastructure to the community.

DP Action Name	Target	Status	Progress	Annual Comment	Indicator
I1.5.3.1 Develop and implement strategies and operations which deliver quality and well managed Council assets and infrastructure to the community.	Strategies and operations implemented and adopted.	Progressing	80%	Council is continuing to work on strategies which will deliver quality, well managed assets.	

Develop and implement strategies, management processes and operations which optimise Quarry operations.

DP Action Name	Target	Status	Progress	Annual Comment	Indicator
I1.5.4.1 Implement the Quarry Management Action Plan.	Management Plan delivered and implemented.	Progressing	75%	Council is working on improving management processes and operations with a view to improving the operational outputs of the facility.	

Deliver plant and fleet management efficiencies.

DP Action Name	Target	Status	Progress	Annual Comment	Indicator
I1.5.5.1 Improve efficiencies within plant and fleet management through continuous review.	Number of reviews completed.	Complete	100%	As part of completion of the 2023-24 Financial Statements, Council's plant fund operating result was reviewed. This review included an examination of the carrying fair value of Council plant along with the utilisation patterns of Council plant.	

Deliver a Long-Term Financial Plan (LTFP) which achieves balance between the Council's financial capabilities and the community's aspirations, and is a quality decision making and problem-solving tool.

DP Action Name	Target	Status	Progress	Annual Comment	Indicator
I1.5.6.1 The projections within the Long Term Financial Plan reflect the financial projections contained in the Asset Management Plans.	Projections align between LTFP and Asset Management Plans.	Progressing	25%	Council's suite of Asset Management Plans, along with the LTFP will be reviewed and amended for Council's consideration and adoption during the 2024-25 financial year.	

Coonamble Shire Council Annual Report - Appendix A.

Theme: Our Environment

Our community has confidence in our strategic land use planning framework

Amend and create planning frameworks that strengthen the balance of competing land use interests, and minimises risks to our community including the availability of suitable residential land and adequate affordable housing.

Achieve flood risk management strategies and projects.

DP Action Name	Target	Status	Progress	Annual Comment	Indicator
E1.1.1.1 Complete Stage 5 of the Coonamble Flood Levee.	Stage 5 completed.	Progressing	80%	Majority of the easements and land acquisitions have been finalised with a small number outstanding due to difficulties associated with the landholders.	

DP Action Name	Target	Status	Progress	Annual Comment	Indicator
E1.1.1.2 Draft Development Control Plans to include flood planning area development controls.	DCP adopted by Council.	Not Progressing	0%	Development Control Plans will be reviewed after the finalisation of the planning proposal that is currently lodged.	

DP Action Name	Target	Status	Progress	Annual Comment	Indicator
E1.1.1.3 Implement Council's Floodplain Risk Management Study.	Number of recommendations and actions completed.	Not Progressing	0%	Development Control Plans will be reviewed after the finalisation of the planning proposal that is currently lodged.	

Coonamble Shire Council Annual Report - Appendix A.

Develop a housing strategy to address affordability and availability of residential land and housing.

DP Action Name	Target	Status	Progress	Annual Comment	Indicator
E1.1.2.1 Prepare housing strategy.	Housing strategy prepared and finalised.	Not Progressing	0%	Grant funding is being sourced to undertake a housing strategy in 2025.	

Implement Planning and Development Approvals Process which enhances operational efficiencies.

DP Action Name	Target	Status	Progress	Annual Comment	Indicator
E1.1.3.1 Deliver the Conditions of Consent Framework.	Conditions of Consent Framework delivered and uploaded to the NSW Planning Portal	Progressing	10%	Standard conditions of consent are being finalised. It is anticpated that conditions will be uploaded to the NSW Planning Portal in early 2025.	

DP Action Name	Target	Status	Progress	Annual Comment	Indicator
E1.1.3.2 Update and establish all Development Control Plans	Finalise Development Control Plans.	Not Progressing	0%	Transition has been completed. Members of the community still experience issues with the e-planning portal.	

We are more sustainable and we contribute to the bigger environmental picture

Support environmental initiatives which grow our contribution to broader environmental outcomes for future generations.

Support stakeholders such as the Macquarie County Council, Local Land Services and Landcare whose plans and operations deliver greater environmental outcomes in our community.

DP Action Name	Target	Status	Progress	Annual Comment	Indicator
E1.2.1.1 Continue our involvement and support with our environmental service partners.	Continued involvement and participation environment stakeholders and groups.	Progressing	80%	Joint work with Waste management partners continues (e.g. NetWaste).	

Coonamble Shire Council Annual Report - Appendix A.

As community expectations evolve, simultaneously evolve our involvement with initiatives which deliver greater environmental outcomes in our community.

DP Action Name	Target	Status	Progress	Annual Comment	Indicator
E1.2.2.1 Engage with community on environmental expectations and adapt to evolving requirements for Local Government's role in delivering environmental outcomes.	Number of engagements offered and participation rate by community in engagements.	Progressing	15%	Waste management initiatives continue to improve environmental outcomes and sustainability.	

We are winning our war on our waste

Improve our strategies, plans and programs so that we successfully balance the sustainable waste expectations of our community within the resources available to us.

Create and adopt new and evolved waste management strategies and operations which reduce the gap between our community's sustainable waste expectations and satisfaction levels.

DP Action Name	Target	Status	Progress	Annual Comment	Indicator
E1.3.1.1 Review the Waste Management Strategy.	Waste Management Strategy revised and adopted as new.	Progressing	100%	The Waste Management Strategy has been implemented in full. Achievements against the strategy include: • Training program 100% completed. • Implementation of Return and Earn scheme at Coonamble and Quambone facilities. • Implementation of recycling. • Major upgrades to all three facilities (Coonamble, Gulargambone, Quambone). • Kerbside rubbish collection transitioned to 100% in-house service. • Implementation of bulky waste pick-up throughout LGA. • Purchase of plant, doing away with plant hire.	

Coonamble Shire Council Annual Report - Appendix A.

Theme: Our Leadership

Our community leaders enrich and empower us

Support and contribute to initiatives which build our capacity within to grow and nurture leadership in our community.

Support and contribute to initiatives which fosters and recognises leadership within our community.

DP Action Name	Target	Status	Progress	Annual Comment	Indicator
L1.1.1.1 Continue Council's involvement with recognising community leadership.	Number of initiatives and programs implemented.	Progressing	70%	The Youth Empowerment Program commenced in 2024, working with local youth and their families and other support agencies to develop leadership potential. Additionally, Council regularly supports and attends events within the LGA that recognise and foster community leadership, such as local awards functions and Australia Day awards.	

Our community believes in the integrity of Council's decision

Strengthen our engagement and consultation with our local community and stakeholders including increasing community participation in decision making.

Employ quality engagement and communication tools and strategies, including Council's Community Engagement Strategy, which achieves increased community's participation in decision making.

DP Action Name	Target	Status	Progress	Annual Comment	Indicator
L1.2.1.1 Evolve community engagement tools and methods to achieve increased community participation.	Number of Community engagement initiatives and programs implemented.	Progressing	80%	A number of community consultation sessions were held throughout the year for major projects and strategy development, according to Council's Community Engagement Strategy.	

Coonamble Shire Council Annual Report - Appendix A.

Page| 25

Deliver successful strategies and operations which increase the community's confidence in the integrity and capability of Coonamble Shire Council.

Complete and adopt the Audit, Risk and Improvement Committee's (ARIC) Strategic Four-Year Plan.

DP Action Name	Target	Status	Progress	Annual Comment	Indicator
L1.3.1.1 The Audit, Risk and Improvement Committee commence review and analysis of the organisation.	Review completed.	Progressing	90%	The Audit, Risk and Improvement Committee is fully appointed with chairperson and two independent members. The Committee is compliant with all OLG requirements and working to annual plans. The four year plan will be developed by the committee in 2025.	

Adopt the eight elements of good governance practices at the essence of operations and decision making.

DP Action Name	Target	Status	Progress	Annual Comment	Indicator
L1.3.2.1 Adopt the eight elements of good	Good governance principles adopted.	Progressing	30%	Council has adopted and follows the eight elements of good governance. Training not yet identified.	
governance and receive adequate training to deliver.	Governance training delivered and attended by all.				

Deliver communication and marketing strategies which achieve brand building and maximises engagement with our community.

DP Action Name	Target	Status	Progress	Annual Comment	Indicator
L1.3.3.1 Develop more inclusive communication outreach to increase engagement and communication with target groups.	Number of engagement and communication to outreach ratio.	Progressing	80%	Facebook, Instagram and the Weekly Connect half- page, paid editorial section in The Coonamble Times continue as the main means of communicating with residents and ratepayers. Face- to-face participation in meetings of the Chamber of Commerce, Coonamble Interagency and Domestic Violence Collective has been sporadic due to staffing issues. Online surveys are utilised as required.	

Coonamble Shire Council Annual Report - Appendix A.

Page|26

Achieve organisational decision making which is strategic and not ad hoc.

DP Action Name	Target	Status	Progress	Annual Comment	Indicator
L1.3.4.1 Continue to review, develop and adopt policies, strategies and plans which gives clear framework and leads to strategic decision making.	Number of policies reviewed and adopted.	Progressing	50%	11 policies and 15 strategic plans reviewed and adopted during the reporting period.	

Achieve redundancy within our organisational structure, and provide effective pathways for our people by successfully becoming a learning organisation.

DP Action Name	Target	Status	Progress	Annual Comment	Indicator
L1.3.5.1 Deliver innovative workplace solutions which increase our attraction and retention of talent.	Attraction and retention rate against State average. Number of solutions and uptake.	Progressing	30%	Council successfully recruited 33 positions during the reporting period. Solutions to attract staff include competitive salary packaging, flexible work arrangements, introduction of a position focused on staff training and development, and use of recruitment software to streamline processes and reach a broader audience.	

DP Action Name	Target	Status	Progress	Annual Comment	Indicator
L1.3.5.2 Resource the Annual Training Plan which facilitates the successful delivery of commitments made in the Delivery Plan and Operational Plan.	Annual Training Plan resourced and delivered.	Progressing	50%	Annual staff appraisals are conducted to identify current training needs. These needs are then compiled to form the Annual Training Plan.	

Coonamble Shire Council Annual Report - Appendix A.

DP Action Name	Target	Status	Progress	Annual Comment	Indicator
L1.3.5.3 Implement WH&S systems and strategies which achieve operational efficiencies and improves our safety culture.	WH&S systems and strategies continuously updated and improved.	Progressing	75%	During the reporting period, Council has appointed a Manager WHS and Risk as well as a Risk Specialist to make progress in this area. Council is now fully compliant with risk framework requirements.	

Complete a Service Delivery Review for the whole of organisation and deliver a full-Service Delivery Review Program for rollout in Jul 2024.

DP Action Name	Target	Status	Progress	Annual Comment	Indicator
L1.3.6.1 Capture existing Service Levels across all relevant operations and functions.	As required by OLG, develop and action the Service Delivery Review and Service Delivery Review Program within required timeframe.	Progressing	20%	A service review program has been developed and first reviews completed. Council has retained the services of a contractor to complete the entire organisation review.	

Succeed in placing customers and the community at the heart of service delivery, and succeed in achieving a culture of continuous improvement.

Develop and adopt strategies including Customer Service Excellence which positively influences the way we think and do business.

DP Action Name	Target	Status	Progress	Annual Comment	Indicator
L1.4.1.1 Develop customer focused procedures including: Customer Service Policy; Complaints Handling; Customer Response System. Deliver a long-term solution to records management.	Relevant customer focused documentation and policies developed.	Progressing	50%	Council continues to have an ongoing focus on continuous improvement with the level of customer service it provides to the community. During the 2023-24 Council commenced the implementation of an EDRMS system, which once completed, will assist Council in further improving its customer service systems and processes.	

Coonamble Shire Council Annual Report - Appendix A.

Page|28

DP Action Name	Target	Status	Progress	Annual Comment	Indicator
L1.4.1.2 Deliver a long-term solution to records management.	Record Management system implemented.	Progressing	70%	The installation of the EDRMS during the second half of the 2023-24 financial year is progressing well. Staff and consultants have continued working on the finalisation of the file structure and have commenced training staff in the utilisation of the EDRMS.	

Coonamble Shire Council Annual Report - Appendix A.

Page| 29

ANNUAL FINANCIAL STATEMENTS for the year ended 30 June 2024



GENERAL PURPOSE FINANCIAL STATEMENTS for the year ended 30 June 2024



General Purpose Financial Statements for the year ended 30 June 2024

Contents	Page
1. Understanding Council's Financial Statements	3
2. Statement by Councillors and Management	4
3. Primary Financial Statements:	
Income Statement	5
Statement of Comprehensive Income	6
Statement of Financial Position	7
Statement of Changes in Equity	8
Statement of Cash Flows	9
4. Contents for the notes to the Financial Statements	10
5. Independent Auditor's Reports:	
On the Financial Statements (Sect 417 [2])	88
On the Financial Statements (Sect 417 [3])	91

Coonamble Shire Council | Page 2 of 96

General Purpose Financial Statements for the year ended 30 June 2024

Understanding Council's Financial Statements

Introduction

Each year NSW local governments are required to present audited financial statements to their council and community.

What you will find in the Statements

The financial statements set out the financial performance, financial position and cash flows of Council for the financial year ended 30 June 2024.

The format of the financial statements is standard across all NSW Councils and complies with both the accounting and reporting requirements of Australian Accounting Standards and requirements as set down by the Office of Local Government.

About the Councillor/Management Statement

The financial statements must be certified by senior staff as 'presenting fairly' the Council's financial results for the year and are required to be adopted by Council – ensuring both responsibility for and ownership of the financial statements.

About the Primary Financial Statements

The financial statements incorporate five "primary" financial statements:

1. The Income Statement

Summarises Council's financial performance for the year, listing all income and expenses. This statement also displays Council's original adopted budget to provide a comparison between what was projected and what actually occurred.

2. The Statement of Comprehensive Income

Primarily records changes in the fair value of Council's Infrastructure, property, plant and equipment.

3. The Statement of Financial Position

A 30 June snapshot of Council's financial position indicating its assets, liabilities and "net wealth".

4. The Statement of Changes in Equity

The overall change for the year (in dollars) of Council's "net wealth".

5. The Statement of Cash Flows

Indicates where Council's cash came from and where it was spent. This statement also displays Council's original adopted budget to provide a comparison between what was projected and what actually occurred.

About the Notes to the Financial Statements

The Notes to the Financial Statements provide greater detail and additional information on the five primary financial statements.

About the Auditor's Reports

Council's financial statements are required to be audited by the NSW Audit Office.

In NSW the auditor provides 2 audit reports:

- 1. an opinion on whether the financial statements present fairly the Council's financial performance and position, and
- 2. their observations on the conduct of the audit, including commentary on the Council's financial performance and financial position.

Who uses the Financial Statements?

The financial statements are publicly available documents and must be presented at a Council meeting between seven days and five weeks after the date of the audit report.

The public can make submissions to Council up to seven days subsequent to the public presentation of the financial statements.

Council is required to forward an audited set of financial statements to the Office of Local Government.

Coonamble Shire Council | Page 3 of 96

General Purpose Financial Statements for the year ended 30 June 2024

Statement by Councillors and Management

Statement by Councillors and Management made pursuant to Section 413 (2c) of the Local Government Act 1993 (NSW)

The attached general purpose financial statements have been prepared in accordance with:

- the Local Government Act 1993 and the regulations made thereunder,
- the Australian Accounting Standards and other pronouncements of the Australian Accounting Standards Board
- the Local Government Code of Accounting Practice and Financial Reporting.

To the best of our knowledge and belief, these statements:

- · present fairly the Council's operating result and financial position for the year
- accord with Council's accounting and other records.

We are not aware of any matter that would render these statements false or misleading in any way.

Signed in accordance with a resolution of Council made on 11 September 2024.

tember 2024

Paul Gallagher General/Manager 11 September 2024

Bill Fisher Councillor 11 September 2024

Bruce Quarryby Responsible Accounting Officer 11 September 2024

Coonamble Shire Council | Page 1 of 1

Coonamble Shire Council | Page 4 of 96

Coonamble Shire Council | Income Statement | for the year ended 30 June 2024

Coonamble Shire Council

Income Statement

for the year ended 30 June 2024

Original unaudited budget 2024			Actual 2024	Actua 2023
\$ '000		Notes	\$ '000	\$ '000
	Income from continuing operations			
7,709	Rates and annual charges	B2-1	7,518	7,076
9.452	User charges and fees	B2-2	7,319	8,082
975	Other revenues	B2-3	1,097	998
13,888	Grants and contributions provided for operating purposes	B2-4	13,459	13,740
5,121	Grants and contributions provided for capital purposes	B2-4	8,904	3,24
1,329	Interest and investment income	B2-5	1,795	1,160
67	Other income	B2-6	82	8
_	Net gain from the disposal of assets	B4-1	835	13
38,541	Total income from continuing operations		41,009	34,52
	Expenses from continuing operations			
10.053	Employee benefits and on-costs	B3-1	9,528	8,14
14,248	Materials and services	B3-2	11,669	10,86
24	Borrowing costs	B3-3	25	2
	Depreciation, amortisation and impairment of non-financial			
6,937	assets	B3-4	7,669	6,76
1,081	Other expenses	B3-5	1,029	1,03
32,343	Total expenses from continuing operations		29,920	26,83
6,198	Operating result from continuing operations		11,089	7,68
6,198	Net operating result for the year attributable to Co	ouncil	11,089	7,68

	Net operating result for the year before grants and contributions		
1,077	provided for capital purposes	2,185	4,442

The above Income Statement should be read in conjunction with the accompanying notes.

Coonamble Shire Council | Page 5 of 96

Coonamble Shire Council | Statement of Comprehensive Income | for the year ended 30 June 2024

Coonamble Shire Council

Statement of Comprehensive Income

for the year ended 30 June 2024

	2024	2023
Notes	\$ '000	\$ '000
	11,089	7,684
C1-6	63,957	23,940
	63,957	23,940
_	63,957	23,940
	75,046	31,624
		Notes \$ '000 11,089 C1-6 63,957 63,957 63,957

The above Statement of Comprehensive Income should be read in conjunction with the accompanying notes.

Coonamble Shire Council | Page 6 of 96

Coonamble Shire Council | Statement of Financial Position | as at 30 June 2024

Coonamble Shire Council

Statement of Financial Position

as at 30 June 2024

	Notes	2024 \$ '000	2023 \$ '000
ASSETS			
Current assets			
Cash and cash equivalents	C1-1	9,713	6,538
Investments	C1-2	19,750	31,250
Receivables	C1-4	14,458	11,477
Inventories	C1-5	1,809	1,529
Other		361	227
Total current assets		46,091	51,021
Non-current assets			
Receivables	C1-4	501	465
Infrastructure, property, plant and equipment (IPPE)	C1-6	424,308	342,707
Right of use assets	C2-1	27	64
Investments accounted for using the equity method	D2-2	102	88
Total non-current assets		424,938	343,324
Total assets		471,029	394,345
LIABILITIES			
Current liabilities			
Payables	C3-1	3,568	2,787
Income received in advance	C3-1	359	397
Contract liabilities	C3-2	8,404	8,081
Lease liabilities	C2-1	29	37
Borrowings	C3-3	49	46
Employee benefit provisions	C3-4	1,911	1,514
Total current liabilities		14,320	12,862
Non-current liabilities			
Lease liabilities	C2-1	-	29
Borrowings	C3-3	354	403
Employee benefit provisions	C3-4	105	77
Provisions	C3-5	779	549
Total non-current liabilities		1,238	1,058
Total liabilities		15,558	13,920
Net assets		455,471	380,425
EQUITY			
Accumulated surplus		207,927	196,838
IPPE revaluation reserve	C4-1	247,544	183,587
Council equity interest	07-1	455,471	380,425
Total equity		,	
rotal equity		455,471	380,425

The above Statement of Financial Position should be read in conjunction with the accompanying notes.

Coonamble Shire Council | Page 7 of 96

Coonamble Shire Council | Statement of Changes in Equity | for the year ended 30 June 2024

Coonamble Shire Council

Statement of Changes in Equity for the year ended 30 June 2024

			2024			2023	
			IPPE			IPPE	
	Notes	Accumulated surplus \$ '000	revaluation reserve \$ '000	Total equity \$ '000	Accumulated surplus \$ '000	revaluation reserve \$ '000	Total equity \$ '000
Opening balance at 1 July		196,838	183,587	380,425	189,154	159,647	348,801
Net operating result for the year		11,089	-	11,089	7,684	-	7,684
Other comprehensive income							
Gain (loss) on revaluation of infrastructure, property, plant and equipment	C1-6	-	63,957	63,957	-	23,940	23,940
Other comprehensive income		-	63,957	63,957	-	23,940	23,940
Total comprehensive income		11,089	63,957	75,046	7,684	23,940	31,624
Closing balance at 30 June		207,927	247,544	455,471	196,838	183,587	380,425

The above Statement of Changes in Equity should be read in conjunction with the accompanying notes.

Coonamble Shire Council | Page 8 of 96

Coonamble Shire Council | Statement of Cash Flows | for the year ended 30 June 2024

Coonamble Shire Council

Statement of Cash Flows

for the year ended 30 June 2024

Original unaudited budget 2024			Actual 2024	Actual 2023
\$ '000		Notes	\$ '000	\$ '000
	Cash flows from operating activities			
	Receipts:			
7,607	Rates and annual charges		7,263	7,060
9,420	User charges and fees		8,854	6,874
1,267	Interest received		1,824	1,143
20,202	Grants and contributions		18,438	18,985
_	Bonds, deposits and retentions received		93	32
2,151	Other		4,407	2,505
	Payments:			
(9,601)	Payments to employees		(9,023)	(8,259)
(12,967)	Payments for materials and services		(15,298)	(13,205
(25)	Borrowing costs		(25)	(28
-	Bonds, deposits and retentions refunded		(100)	(30
(884)	Other		(1,164)	(1,064
17,170	Net cash flows from operating activities	G1-1	15,269	14,013
	Cash flows from investing activities			
	Receipts:			
30,000	Sale of investments		29,500	51,250
50	Sale of real estate assets		48	-
-	Proceeds from sale of IPPE		1,101	414
	Payments:			
(30,000)	Purchase of investments		(18,000)	(54,250
(15,045)	Payments for IPPE		(24,659)	(10,226
(14,995)	Net cash flows from investing activities		(12,010)	(12,812
	Cash flows from financing activities			
	Payments:			
(46)	Repayment of borrowings		(46)	(43
(38)	Principal component of lease payments		(38)	(37
(84)	Net cash flows from financing activities		(84)	(80
2,091	Net change in cash and cash equivalents		3,175	1,12
2,299	Cash and cash equivalents at beginning of year		6,538	5,41
4,390	Cash and cash equivalents at end of year	C1-1	9,713	6,538
26,583	plus: Investments on hand at end of year	C1-2	19,750	31,250

The above Statement of Cash Flows should be read in conjunction with the accompanying notes.

Coonamble Shire Council | Page 9 of 96

Coonamble Shire Council | Notes to the Financial Statements 30 June 2024

Contents for the notes to the Financial Statements for the year ended 30 June 2024 12 A About Council and these financial statements 12 A1-1 Basis of preparation **B** Financial Performance 14 14 **B1** Functions or activities B1-1 Functions or activities - income, expenses and assets 14 B1-2 Components of functions or activities 15 **B2 Sources of income** 16 16 B2-1 Rates and annual charges B2-2 User charges and fees 17 18 **B2-3** Other revenues B2-4 Grants and contributions 19 21 B2-5 Interest and investment income B2-6 Other income 21 22 **B3 Costs of providing services** B3-1 Employee benefits and on-costs 22 23 **B3-2** Materials and services **B3-3** Borrowing costs 23 B3-4 Depreciation, amortisation and impairment of non-financial assets 24 25 **B3-5** Other expenses **B4 Gains or losses** 26 26 B4-1 Gain or loss from the disposal, replacement and de-recognition of assets 27 **B5** Performance against budget B5-1 Material budget variations 27 30 **C** Financial position 30 C1 Assets we manage 30 C1-1 Cash and cash equivalents 30 C1-2 Financial investments 31 C1-3 Restricted and allocated cash, cash equivalents and investments 33 C1-4 Receivables C1-5 Inventories 35 37 C1-6 Infrastructure, property, plant and equipment 41 **C2** Leasing activities C2-1 Council as a lessee 41 C2-2 Council as a lessor 44 C3 Liabilities of Council 47 47 C3-1 Payables C3-2 Contract Liabilities 49 49 C3-3 Borrowings 52 C3-4 Employee benefit provisions 53 C3-5 Provisions

Coonamble Shire Council | Page 10 of 96

Coonamble Shire Council

Contents for the notes to the Financial Statements for the year ended 30 June 2024

C4 Reserves	55
C4-1 Nature and purpose of reserves	55
D Council structure	56
D1 Results by fund	56
D1-1 Income Statement by fund	56
D1-2 Statement of Financial Position by fund	57
D2 Interests in other entities	58
D2-1 Subsidiaries	58
D2-2 Interests in joint arrangements	58
D2-3 Interests in associates	59
D2-4 Unconsolidated structured entities	59
E Risks and accounting uncertainties	60
E1-1 Risks relating to financial instruments held	60
E2-1 Fair value measurement	64
E3-1 Contingencies	71
F People and relationships	74
F1 Related party disclosures	74
F1-1 Key management personnel (KMP)	74
F1-2 Councillor and Mayoral fees and associated expenses	76
F1-3 Other related parties	77
F2 Other relationships	78
F2-1 Audit fees	78
G Other matters	79
G1-1 Statement of Cash Flows information	79
G2-1 Commitments	80
G3-1 Events occurring after the reporting date	81
G4 Statement of performance measures	82
G4-1 Statement of performance measures – consolidated results	82
G4-2 Statement of performance measures by fund	83
H Additional Council disclosures (unaudited)	85
H1-1 Statement of performance measures – consolidated results (graphs)	85
H1-2 Council information and contact details	87

Coonamble Shire Council | Page 11 of 96

A About Council and these financial statements

A1-1 Basis of preparation

These financial statements were authorised for issue by Council on 11 September 2024. Council has the power to amend and reissue these financial statements in cases where critical information is received from public submissions or where the OLG directs Council to amend the financial statements.

The material accounting policy information related to these consolidated financial statements are set out below.

These policies have been consistently applied to all the years presented, unless otherwise stated.

These general purpose financial statements have been prepared in accordance with Australian Accounting Standards and Australian Accounting Interpretations, the *Local Government Act 1993* (Act) and *Local Government (General) Regulation 2021* (Regulation), and the Local Government Code of Accounting Practice and Financial Reporting. Council is a not for-profit entity. The financial statements are presented in Australian dollars and are rounded to the nearest thousand dollars.

Historical cost convention

These financial statements have been prepared under the historical cost convention, as modified by the revaluation of certain financial assets and liabilities and certain classes of infrastructure, property, plant and equipment and investment property.

Significant accounting estimates and judgements

The preparation of financial statements requires the use of certain critical accounting estimates. It also requires management to exercise its judgement in the process of applying the Council's accounting policies. Estimates and judgements are continually evaluated and are based on historical experience and other factors, including expectations of future events that may have a financial impact on the Council and that are believed to be reasonable under the circumstances.

Critical accounting estimates and assumptions

Council makes estimates and assumptions concerning the future.

The resulting accounting estimates will, by definition, seldom equal the related actual results.

The estimates and assumptions that have a significant risk of causing a material adjustment to the carrying amounts of assets and liabilities within the next financial year include:

(i) estimated fair values of infrastructure, property, plant and equipment - refer Note C1-6.

(ii) employee benefit provisions – refer Note C3-4.

(iii) asset remediation/restoration - refer Note C3-5.

Significant judgements in applying the Council's accounting policies

(i) Impairment of receivables

Council has made a significant judgement about the impairment of a number of its receivables - refer Note C1-4.

Monies and other assets received by Council

The Consolidated Fund

In accordance with the provisions of Section 409(1) of the Local Government Act 1993 (NSW), all money and property received by Council is held in the Council's Consolidated Fund unless it is required to be held in the Council's Trust Fund.

Cash and other assets of the following entities have been included as part of the Consolidated Fund:

- General purpose operations
- Water service
- Sewerage service

Volunteer services

Council has no material reliance on volunteer services and there is no financial impact on the financial statements as presented.

New accounting standards and interpretations issued but not yet effective

continued on next page ...

Coonamble Shire Council | Page 12 of 96

A1-1 Basis of preparation (continued)

New accounting standards and interpretations issued but not yet effective

Certain new accounting standards and interpretations have been published that are not mandatory for the 30 June 2024 reporting period. Council has not applied any pronouncements before its operative date in the annual reporting period beginning 1 July 2023.

As at the date of authorisation of these financial statements Council does not consider that any of these new (and still to be applied) standards and interpretations are likely to have a material impact on the Council's future financial statements, financial position, financial performance or cash flows.

New accounting standards adopted during the year

During the year Council adopted all accounting standards and interpretations (as issued by the Australian Accounting Standards Board) which were mandatorily effective from the first time at 30 June 2024.

The following new standard is effective for the first time at 30 June 2024:

- AASB 2021-2 Amendments to Australian Accounting Standards Disclosure of Accounting Policies and Definition of Accounting Estimates
- Equivalent standard for JO's is AASB 2021-6 Disclosure of Accounting Policies: Tier 2 and Other Australian Accounting Standards

The most significant change introduced by this standard is to remove the requirement to disclose significant accounting policies and instead require disclosure of material accounting policy information.

"Accounting policy information is material if, when considered together with other information included in an entity's financial statements, it can reasonably be expected to influence decisions that the primary users of general purpose financial statements make on the basis of those financial statements."

In applying the new requirements, Council has after taking into account the various specific facts and circumstances applied professional judgement to ensure it discloses only material accounting policies as opposed to significant accounting policies throughout these financial statements.

B Financial Performance

B1 Functions or activities

B1-1 Functions or activities - income, expenses and assets

Income, expenses and assets have been directly attributed to the following functions or activities. Details of those functions or activities are provided in Note B1-2.

	Incom	е	Expens	es	Operating	result	Grants and cor	tributions	Carrying amou	nt of assets
	2024	2023	2024	2023	2024	2023	2024	2023	2024	2023
	\$ '000	\$ '000	\$ '000	\$ '000	\$ '000	\$ '000	\$ '000	\$ '000	\$ '000	\$ '000
Functions or activities										
Administration	15,555	13,907	5,197	5,091	10,358	8,816	7,833	4,692	51,057	59,699
Public order and safety	598	945	1,087	970	(489)	(25)	50	400	5,765	4,486
Health	17	7	448	287	(431)	(280)	4	-	-	23
Environment	673	476	2,080	1,383	(1,407)	(907)	16	-	18,633	17,760
Community service and education	673	45	782	140	(109)	(95)	673	40	443	437
Housing and community amenities	257	247	698	563	(441)	(316)	40	40	10,259	8,680
Water supplies	2,057	1,715	1,658	1,782	399	(67)	105	57	24,478	23,664
Sewerage supplies	1,421	1,248	1,231	886	190	362	7	56	19,687	23,415
Recreation and culture	841	488	2,362	2,061	(1,521)	(1,573)	769	426	17,480	11,007
Mining, manufacturing and construction	2,672	2,716	4,529	3,066	(1,857)	(350)	-	-	9,153	9,846
Transport and Communication	15,609	12,078	8,641	9,426	6,968	2,652	12,678	11,248	309,056	230,826
Economic Affairs	636	648	1,207	1,181	(571)	(533)	188	23	4,582	4,502
Other	-	-	-	_			-	-	436	-
Total functions and activities	41,009	34,520	29,920	26,836	11,089	7,684	22,363	16,982	471,029	394,345

Coonamble Shire Council | Page 14 of 96

B1-2 Components of functions or activities

Details relating to the Council's functions or activities as reported in B1-1 are as follows:

Administration

Includes Council's Governance function, Corporate support and other support services, Engineering works and any Council policy compliance.

Public order and safety

Includes Council's Fire and Emergency Services Levy, Fire protection, Emergency services, Animal control and other public order and safety.

Health

Includes administration and inspection costs for Health services.

Environment

Includes Noxious plants and insect/vermin control: other Environmental protection: Solid waste management, including domestic waste; other waste management; other sanitation; and garbage, street cleaning, drainage, and stormwater management.

Community service and education

Includes Administration and education; Aged and disabled services; Youth services and programs; other community services.

Housing and community amenities

Includes Public Cemeteries; Public conveniences; Street lighting; Town planning; other community amenities, including housing development and accommodation.

Water supplies

Includes all Council Water services.

Sewerage supplies

Includes all Council Sewer services.

Recreation and culture

Includes Public Libraries; Museums; Community centres; Public halls and performing arts venues; Sporting grounds and venues; Swimming pools; Parks and gardens; and other sporting, recreational and cultural services.

Mining, manufacturing and construction

Includes Building control; Quarries and pits and mineral resources.

Transport and Communication

Includes Sealed and Unsealed roads, Bridges, Footpaths, Parking areas, and Aerodromes under Council control.

Economic Affairs

Includes Camping areas and Caravan parks; Tourism and area promotion; Industrial development promotion; Saleyards and markets; Real estate development and other business undertakings.

Coonamble Shire Council | Page 15 of 96

B2 Sources of income

B2-1 Rates and annual charges

	2024	2023
	\$ '000	\$ '000
Ordinary rates		
Residential	812	759
Farmland	4,324	4,158
Business	180	167
Less: pensioner rebates (mandatory)	(40)	(44)
Rates levied to ratepayers	5,276	5,040
Pensioner rate subsidies received	22	24
Total ordinary rates	5,298	5,064
Annual charges (pursuant to s496, 496A, 496B, 501 & 611)		
Domestic waste management services	494	396
Water supply services	808	767
Sewerage services	948	874
Less: pensioner rebates (mandatory)	(64)	(61)
Annual charges levied	2,186	1,976
Pensioner annual charges subsidies received:		
– Water	11	13
– Sewerage	10	11
 Domestic waste management 	13	12
Total annual charges	2,220	2,012
Total rates and annual charges	7,518	7,076

Council has used 2022 year valuations provided by the NSW Valuer General in calculating its rates.

Material accounting policy information

Rates and annual charges are recognised as revenue at the beginning of the rating period to which they relate. Prepaid rates are recognised as a financial liability until the beginning of the rating period.

Pensioner rebates relate to reductions in rates and certain annual charges for eligible pensioners' place of residence in the local government council area.

Pensioner rate subsidies are received from the NSW Government to provide a contribution towards the pensioner rebates and are recognised within the underlying revenue item based on their substance.

B2-2 User charges and fees

	2024 \$ '000	2023 \$ '000
	\$ 000	φ 000
Specific user charges (per s502 - specific 'actual use' charges)		
Water supply services	835	763
Sewerage services	137	14
Waste management services (non-domestic)	100	7
Total specific user charges	1,072	988
Other user charges and fees		
i) Fees and charges – statutory and regulatory functions (per s608)		
Building regulation	43	2
Building services – other	4	:
Planning and building regulation	1	
Regulatory/ statutory fees	13	:
Registration fees	11	
Section 10.7 certificates (EP&A Act)	23	19
Section 603 certificates	14	1
Fown planning	64	34
Other	4	
Fotal fees and charges – statutory/regulatory	177	10
(ii) Fees and charges – other (incl. general user charges (per s608))		
Caravan park	30	20
Cemeteries	100	134
Park rents	1	
Quarry revenues	2,629	2,68
Fransport for NSW works (state roads not controlled by Council)	2,924	3,60
Saleyards	64	12
Sundry sales	8	4
Swimming centres	11	1
Vaste disposal tipping fees	49	
Vater connection fees	3	
Private works	149	33
Recreational grounds fees	45	3
Dther	57	2
Fotal fees and charges – other	6,070	6,98
Fotal other user charges and fees	6,247	7,094
Total user charges and fees	7,319	8,082
Total user charges and fees	7,319	8,082

Material accounting policy information

Revenue arising from user charges and fees is recognised when or as the performance obligation is completed and the customer receives the benefit of the goods / services being provided.

The performance obligation relates to the specific services which are provided to the customers and generally the payment terms are within 30 days of the provision of the service or in some cases such as caravan parks, the customer is required to pay on arrival or a deposit in advance. There is no material obligation for Council in relation to refunds or returns.

Where an upfront fee is charged such as joining fees for the leisure centre the fee is recognised on a straight-line basis over the expected life of the membership.

Licences granted by Council are all either short-term or low value and all revenue from licences is recognised at the time that the licence is granted rather than over the term of the licence.

B2-3 Other revenues

		2024	2023
	Timing	\$ '000	\$ '000
Legal fees recovery – rates and charges (extra charges)	1	51	62
Commissions and agency fees	2	109	104
Diesel rebate	1	88	112
Insurance claims recoveries	1	80	58
Recycling income (non-domestic)	2	5	_
Sales – general	2	43	40
Reimbursement – bushfire	2	536	536
Other	1	185	86
Total other revenue		1,097	998
Timing of revenue recognition for other revenue			
Other revenue recognised over time (1)		408	318
Other revenue recognised at a point in time (2)		689	680
Total other revenue		1,097	998

Material accounting policy information for other revenue

Where the revenue is earned for the provision of specified goods / services under an enforceable contract, revenue is recognised when or as the obligations are satisfied.

Statutory fees and fines are recognised as revenue when the service has been provided, the payment is received or when the penalty has been applied, whichever occurs first.

Other revenue is recorded when the payment is due, the value of the payment is notified, or the payment is received, whichever occurs first.

Coonamble Shire Council | Page 18 of 96

B2-4 Grants and contributions

General purpose grants and non-developer			\$ '000	\$ '000
contributions (untied)				
General purpose (untied)				
Current year allocation				
Financial assistance	550	1,466	_	_
Payment in advance - future year allocation		,		
Financial assistance	5,241	5,446	_	_
Amount recognised as income during current year	5,791	6,912		_
Special purpose grants and non-developer contributions (tied)				
Cash contributions				
Water supplies	50	_	55	57
Sewerage services	_	_	7	56
Bushfire and emergency services	_	_	50	400
Employment and training programs	15	28	_	_
Community care	108	58	_	_
Community centres	1	_	_	_
Economic development	2	15	_	_
Environmental programs	16	_	_	_
Library – per capita	72	74	_	_
Recreation and culture	-	_	714	304
Street lighting	40	40	-	_
Storm/flood damage	3,267	647	53	_
Transport (other roads and bridges funding)	73	4.484	5,586	1,910
Community Drought Program	100	49	-	-
Other specific grants	-		2,012	515
Transport (roads to recovery)	1,859	_	_,•	_
Community services	584	7	_	_
Paving	25	, _	360	_
Recreation and culture	39	_	67	_
Transport for NSW contributions (regional roads, block grant)	1.417	1,426	-	
Total special purpose grants and non-developer		1,420		
contributions – cash	7,668	6,828	8,904	3,242
Total special purpose grants and non-developer				
contributions (tied)	7,668	6,828	8,904	3,242
Total grants and non-developer contributions	13,459	13,740	8,904	3,242
Comprising:				
– Commonwealth funding	11,050	6,961	2,293	515
– State funding	2,409	6,779	6,611	2,727
5	13,459	13,740	8,904	3,242

continued on next page ...

Coonamble Shire Council | Page 19 of 96

B2-4 Grants and contributions (continued)

Unspent grants and contributions

Certain grants and contributions are obtained by Council on the condition they be spent in a specified manner or in a future period but which are not yet spent in accordance with those conditions are as follows:

	0	0	0	0
	Operating	Operating	Capital	Capital
	2024	2023	2024	2023
	\$ '000	\$ '000	\$ '000	\$ '000
Unspent grants and contributions				
Unspent funds at 1 July	5,996	1,325	3,820	3,349
Add: Funds received and recognised as				
revenue in the current year	880	5,795	5,594	2,164
Less: Funds recognised as revenue in previous years that have been spent during the	(4 540)	(1.110)		(00)
reporting year	(1,513)	(1,110)	-	(23)
Less: Funds received in prior year but revenue recognised and funds spent in current				
year	(740)	(14)	(3,432)	(1,670)
Unspent funds at 30 June	4,623	5,996	5,982	3,820

Material accounting policy information

Grants and contributions - enforceable agreement with sufficiently specific performance obligations

Grant and contribution revenue from an agreement which is enforceable and contains sufficiently specific performance obligations is recognised as or when control of each performance obligations is transferred.

The performance obligations vary according to the agreement but include achievement of specified levels of service, delivery of specific goods or services.or the completion of agreed asset development. Payment terms vary depending on the terms of the grant, cash is received upfront for some grants and on the achievement of certain payment milestones for others.

Performance obligations may be satisfied either at a point in time or over time and this is reflected in the revenue recognition pattern. Point in time recognition occurs when the beneficiary obtains control of the goods / services at a single time (e.g. completion of the project when a report / outcome is provided), whereas over time recognition is where the control of the services is ongoing throughout the project (e.g. provision of community health services through the year).

Where control is transferred over time, generally the input methods being either costs or time incurred are deemed to be the most appropriate methods to reflect the transfer of benefit.

Capital grants

Capital grants received by Council under an enforceable contract for the acquisition or construction of infrastructure, property, plant and equipment to identified specifications which will be under Council's control on completion are recognised as revenue as and when the obligation to construct or purchase is completed.

For construction projects, this is generally as the construction progresses in accordance with costs incurred since this is deemed to be the most appropriate measure of the completeness of the construction project.

For acquisitions of assets, the revenue is recognised when the asset is acquired and controlled by the Council.

Other grants and contributions

Assets, including cash, received from other grants and contributions are recognised at fair value when the asset is received. Council considers whether there are any related liability or equity items associated with the asset which are recognised in accordance with the relevant accounting standard.

Once the assets and liabilities have been recognised then income is recognised for any remaining asset value at the time that the asset is received.

Coonamble Shire Council | Page 20 of 96

B2-5 Interest and investment income

	2024	2023
	\$ '000	\$ '000
Interest on financial assets measured at amortised cost		
 Overdue rates and annual charges (incl. special purpose rates) 	124	62
 Cash and investments 	1,671	1,104
Total interest and investment income (losses)	1,795	1,166
Interest and investment income is attributable to:		
Unrestricted investments/financial assets:		
Overdue rates and annual charges (general fund)	46	24
General Council cash and investments	1,181	853
Restricted investments/funds – external:		
Water fund operations	233	118
Sewerage fund operations	322	164
Domestic waste management operations	13	7
Total interest and investment income	1,795	1,166

B2-6 Other income

	2024	2023
Notes	\$ '000	\$ '000
Rental income		
Other lease income		
Residential Premises	24	22
Leaseback fees - council vehicles	14	21
Council Land - NEI	27	19
Aerodrome Lease Fees	3	8
Total rental income C2-2	68	70
Net share of interests in joint ventures and associates using the equity method		
Joint ventures	14	13
Total other income	82	83

Coonamble Shire Council | Page 21 of 96

B3 Costs of providing services

B3-1 Employee benefits and on-costs

	2024	2023
	\$ '000	\$ '000
Salaries and wages	7,637	6,067
Employee leave entitlements (ELE)	941	1,107
Superannuation	805	599
Workers' compensation insurance	312	320
Fringe benefit tax (FBT)	72	24
Other	385	331
Total employee costs	10,152	8,448
Less: capitalised costs	(624)	(304)
Total employee costs expensed	9,528	8,144
Number of 'full-time equivalent' employees (FTE) at year end	91	82

Material accounting policy information

Retirement benefit obligations

All employees of the Council are entitled to benefits on retirement, disability or death. Council contributes to various defined benefit plans and defined contribution plans on behalf of its employees.

Superannuation plans

Contributions to defined contribution plans are recognised as an expense as they become payable. Prepaid contributions are recognised as an asset to the extent that a cash refund or a reduction in the future payments is available.

Council participates in a defined benefit plan under the Local Government Superannuation Scheme, however, sufficient information to account for the plan as a defined benefit is not available and therefore Council accounts for its obligations to defined benefit plans on the same basis as its obligations to defined contribution plans, i.e. as an expense when it becomes payable – refer to Note E3-1 for more information.

B3-2 Materials and services

		2024	2023
	Notes	\$ '000	\$ '000
Raw materials and consumables		3,897	4,897
Contractor and consultancy costs		- ,	,
– Administration		204	102
– Building, electrical, plumbing		156	143
– External plant hire		294	772
– Planning		20	31
– Quarry		2,302	1,262
- Water Supply		4	80
– Recreation		178	_
– Waste management		991	491
 Aerodrome Grounds Maintenance 		55	46
Contractor and consultancy costs – other		138	318
Audit Fees	F2-1	101	73
Advertising		91	73
Bank charges		26	20
Computer software charges		204	125
Councillor and Mayoral fees and associated expenses	F1-2	195	199
Electricity and heating		372	372
Insurance		616	541
Office expenses (including computer expenses)		74	75
Postage		26	18
Printing and stationery		33	22
Royalties		137	109
Street Cleaning		307	294
Street lighting		144	124
Subscriptions and publications		117	92
Telephone and communications		64	41
Training costs (other than salaries and wages)		355	160
Travel expenses		231	110
Valuation fees		25	23
Other expenses		97	79
Legal expenses:			
 Legal expenses: planning and development 		4	5
– Legal expenses: other		158	169
Other		53	_
Total materials and services		11,669	10,866

B3-3 Borrowing costs

(i) Interest bearing liability costsInterest on leases1Interest on leases2426Total borrowing costs expensed2528

Coonamble Shire Council | Page 23 of 96

B3-4 Depreciation, amortisation and impairment of non-financial assets

		2024	2023
	Notes	\$ '000	\$ '000
Depreciation and amortisation			
Plant and equipment		1,333	937
Office equipment		59	102
Land improvements (depreciable)		21	19
Infrastructure:	C1-6		
 Buildings – non-specialised 		134	134
 Buildings – specialised 		592	504
- Other structures		552	460
– Roads		3,659	3,425
– Bridges		167	159
– Footpaths		33	31
- Stormwater drainage		180	160
 Water supply network 		462	421
 Sewerage network 		400	370
Right of use assets	C2-1	38	38
Reinstatement, rehabilitation and restoration assets:			
– Quarry assets	C3-5,C1-6	39	
Total depreciation, amortisation and impairment for			
non-financial assets		7,669	6,760

Material accounting policy information

Depreciation and amortisation

Depreciation and amortisation are calculated using the straight line method to allocate their cost over their estimated useful lives. Useful lives are included in Note C1-6 for IPPE assets and Note C2-1 for right of use assets.

Impairment of non-financial assets

Council assets held at fair value that are not held primarily for their ability to generate net cash flow, and that are deemed to be specialised, are no longer required to be tested for impairment under AASB 136. This is because these assets are assessed on an annual basis to ensure that the carrying amount is not materially different from fair value and therefore an impairment loss would be captured during this assessment.

Other assets that do not meet the criteria above are tested for impairment whenever events or changes in circumstances indicate that the carrying amount may not be recoverable. An impairment loss is recognised for the amount by which the asset's carrying amount exceeds its recoverable amount. The recoverable amount is the higher of an asset's fair value less costs to sell and value in use.

For the purposes of assessing impairment, assets are grouped at the lowest levels for which there are separately identifiable cash inflows that are largely independent of the cash inflows from other assets or groups of assets (cash-generating units). Non-financial assets that suffered an impairment are reviewed for possible reversal of the impairment at each reporting date.

Impairment losses for revalued assets are firstly offset against the amount in the revaluation surplus for the class of asset, with only the excess to be recognised in the Income Statement.

B3-5 Other expenses

		2024	2023
	Notes	\$ '000	\$ '000
Impairment of receivables			
Other		-	23
Total impairment of receivables	C1-4	-	23
Other			
Contributions/levies to other levels of government		69	64
 Emergency services levy (includes FRNSW, SES, and RFS levies) 		751	739
 Other contributions/levies 		133	128
Donations, contributions and assistance to other organisations (Section 356)		76	84
Total other		1,029	1,015
Total other expenses		1,029	1,038

Coonamble Shire Council | Page 25 of 96

B4 Gains or losses

B4-1 Gain or loss from the disposal, replacement and de-recognition of assets

	Notes	2024 \$ '000	2023 \$ '000
Gain (or loss) on disposal of plant and equipment	C1-6		
Proceeds from disposal – plant and equipment	010	1,101	407
Less: carrying amount of plant and equipment assets sold/written off		(268)	(281)
Gain (or loss) on disposal		833	126
Gain (or loss) on disposal of infrastructure	C1-6		
Proceeds from disposal – infrastructure			7
Gain (or loss) on disposal			7
Gain (or loss) on disposal of real estate assets held for sale	C1-5		
Proceeds from disposal – real estate assets		48	-
Less: carrying amount of real estate assets sold/written off		(46)	
Gain (or loss) on disposal		2	
Gain (or loss) on disposal of investments	C1-2		
Proceeds from disposal/redemptions/maturities - investments		29,500	51,250
Less: carrying amount of investments sold/redeemed/matured		(29,500)	(51,250)
Gain (or loss) on disposal			
Net gain (or loss) from disposal of assets		835	133

Coonamble Shire Council | Page 26 of 96

B5 Performance against budget

B5-1 Material budget variations

Council's original budget was adopted by the Council on 14 June 2023 and is not required to be audited. The original projections on which the budget was based have been affected by a number of factors. These include state and federal government decisions, including new grant programs, changing economic activity, environmental factors, and by decisions made by Council.

While these General Purpose Financial Statements include the original budget adopted by Council, the Act requires Council to review its financial budget on a quarterly basis, so it is able to manage the variation between actuals and budget that invariably occur during the year.

Material variations of more than 10% between original budget and actual results or where the variance is considered material by nature are explained below.

Variation Key: F = Favourable budget variation, **U** = Unfavourable budget variation.

	2024	2024	202	-	
\$ '000	Budget	Actual	Variar	1C6	
Revenues					
Rates and annual charges	7,709	7,518	(191)	(2)%	U
User charges and fees Council's ability to generate income from User Cha These events and conditions include a reduction in experienced at Council owned quarry, coupled with	the value of state high	way ordered wo	ks, production dif		U /ear
Other revenues Council adopted a conservative approach for estim 2023-2024 financial year.	975 ating the level of other	1,097 revenue that wa	122 s expected to be	13% received in t	F he
Operating grants and contributions	13,888	13,459	(429)	(3)%	U
Capital grants and contributions Council adopted a conservative approach in estima 2023/2024. During the 2023/2024 financial year Co and as such recognise the associated income from	ouncil was able to comp				
Interest and investment revenue Both short and long term factors have combined to 2023/2024 operational budget was prepared and a		1,795 her than anticipa	466 ted to be recieve	35% d at the time	F the
Net gains from disposal of assets In the setting of the 2023/2024 Operational Budge gains from the disposal of assets. Additional revent 2022/2023 financial year.					
Other income Council adopted a conservative approach for estim 2023/2024 financial year.	67 ating the level of other	82 income that was	15 expected to be r	22% ecieved in th	F
Expenses					
Employee benefits and on-costs	10,053	9,528	525	5%	F
Materials and services The delivery of Council's planned 2023/2024 opera			2,579 pacted by a numb	18% per of operat	F iona
constraints whch resulted in a reduction of the plan	inea neme zemig aemie				

continued on next page ...

Coonamble Shire Council | Page 27 of 96

B5-1 Material budget variations (continued)

	2024	2024	202	24	
\$ '000	Budget	Actual	Varia	nce	
Depreciation, amortisation and impairment of non-financial assets	6,937	7,669	(732)	(11)%	U
At the time of preparing the2023/2024 Operational Bu Council's Building and other structures plus the indexa The additional depreciation incurred throughout the year	tion of Council's oth	, ner assets was u	nknown.	the revaluati	on of

Other expenses	1,081	1,029	52	5%	F

continued on next page ...

Coonamble Shire Council | Page 28 of 96

B5-1 Material budget variations (continued)

\$ '000	2024 Budget	2024 Actual	2024		
			Varia	1ce	
Statement of cash flows					
Cash flows from operating activities Throughout the 2023/2024 financial year, prevailing of it's planned operational program.	17,170 g economic and climati	15,269 c conditions adv	(1,901) ersely impacted C	(11)% Council's deli	
Cash flows from investing activities The variation is due to a combination of additional p the acquisiton of term deposits as Council changed					
Cash flows from financing activities	(84)	(84)	_	0%	F

Coonamble Shire Council | Page 29 of 96

C Financial position

C1 Assets we manage

C1-1 Cash and cash equivalents

	2024	2023
	\$ '000	\$ '000
Cash assets		
Cash on hand and at bank	5,713	6,538
Cash equivalent assets		
– Deposits at call	4,000	
Total cash and cash equivalents	9,713	6,538
Reconciliation of cash and cash equivalents		
Total cash and cash equivalents per Statement of Financial Position	9,713	6,538
Balance as per the Statement of Cash Flows	9,713	6,538

C1-2 Financial investments

	2024	2024	2023	2023
	Current	Non-current	Current	Non-current
	\$ '000	\$ '000	\$ '000	\$ '000
Debt securities at amortised cost				
Long term deposits	19,750	-	31,250	-
Total financial investments	19,750	-	31,250	_
Total cash assets, cash equivalents and				
investments	29,463		37,788	

Coonamble Shire Council | Page 30 of 96

C1-3 Restricted and allocated cash, cash equivalents and investments

		2024 \$ '000	2023 \$ '000
(a)	Externally restricted cash, cash equivalents and investments		
Total	cash, cash equivalents and investments	29,463	37,788
Less: E	Externally restricted cash, cash equivalents and investments	(19,775)	(18,701)
· · · · ·	cash equivalents and investments not subject to external ctions	9,688	19,087
Exter	nal restrictions nal restrictions – included in liabilities al restrictions included in cash, cash equivalents and investments above compris	se:	
•	c purpose unexpended grants – general fund c purpose unexpended grants – water fund	8,270	6,630
•	nal restrictions – included in liabilities	8,270	55 6,685
	nal restrictions – other al restrictions included in cash, cash equivalents and investments above se:		
Specifi	c purpose unexpended grants (recognised as revenue) – general fund	2,233	3,023
Specifi	c purpose unexpended grants (recognised as revenue) – water fund	102	52
Specifi	c purpose unexpended grants (recognised as revenue) – sewer fund	-	56
Water	fund	3,654	3,088
Sewer	fund	5,150	4,955
	stic waste management	366	842
Exteri	nal restrictions – other	11,505	12,016
Total	external restrictions	19,775	18,701

Cash, cash equivalents and investments subject to external restrictions are those which are only available for specific use by Council due to a restriction placed by legislation or third-party contractual agreement.

2024	2023 \$ '000
\$ '000	\$ '000

(b) Internal allocations

9,688	19,087
(9,190)	(19,042)
	-,

continued on next page ...

Coonamble Shire Council | Page 31 of 96

C1-3 Restricted and allocated cash, cash equivalents and investments (continued)

	2024	2023
	\$ '000	\$ '000
Internal allocations		
At 30 June, Council has internally allocated funds to the following:		
Building and Premises	571	1,361
Community	156	126
Corporate	1,839	2,214
General	1,583	6,041
Housing	100	117
Mines	1,642	1,661
Public	43	43
Recreation	111	256
Transportation	3,041	6,431
Governance	104	792
Total internal allocations	9,190	19,042

Cash, cash equivalents and investments not subject to external restrictions may be internally allocated by resolution or policy of the elected Council.

		2024 \$ '000	2023 \$ '000
(C)	Unrestricted and unallocated		
Unres	tricted and unallocated cash, cash equivalents and investments	498	45

Coonamble Shire Council | Page 32 of 96

C1-4 Receivables

	2024	2024	2023	2023
	Current	Non-current	Current	Non-curren
	\$ '000	\$ '000	\$ '000	\$ '000
Rates and annual charges	736	451	574	358
Interest and extra charges	58	62	72	77
Jser charges and fees	4,188	123	5,164	16
Accrued revenues				
 Other income accruals 	21	-	86	-
Government grants and subsidies	9,723	-	5,475	-
Net GST receivable			374	-
Total	14,726	636	11,745	600
Less: provision for impairment				
Rates and annual charges	(195)	(100)	(195)	(100)
User charges and fees	(73)	(35)	(73)	(35
Total provision for impairment –				
receivables	(268)	(135)	(268)	(135
Total net receivables	14,458	501	11,477	465
Externally restricted receivables Water supply – Rates and availability charges	229		162	
- Other	450	129	636	- 134
Sewerage services	450	129	030	134
- Rates and availability charges	284	_	264	_
– Other	88	_	103	-
Total external restrictions	1,051	129	1,165	134
Unrestricted receivables	13,407	372	10,312	331
Total net receivables	14,458	501	11,477	465
			2024	2023
			\$ '000	\$ '000
Movement in provision for impairment of				
	of receivables			
Balance at the beginning of the year	of receivables		403	403

Balance at the end of the year

Material accounting policy information

Receivables are included in current assets, except for those with maturities greater than 12 months after the reporting date which are classified as non-current assets.

Receivables are recognised initially at fair value and subsequently measured at amortised cost using the effective interest method, less provision for impairment. Receivables are generally due for settlement within 30 days.

Cash flows relating to short-term receivables are not discounted if the effect of discounting is immaterial.

Impairment

Impairment of financial assets measured at amortised cost is recognised on an expected credit loss (ECL) basis.

When determining whether the credit risk of a financial asset has increased significantly since initial recognition, and when estimating ECL, the Council considers reasonable and supportable information that is relevant and available without undue cost or effort. This includes both quantitative and qualitative information and analysis based on Council's historical experience and informed credit assessment, and including forward-looking information.

continued on next page ...

Coonamble Shire Council | Page 33 of 96

403

403

C1-4 Receivables (continued)

When considering the ECL for rates debtors, Council takes into account that unpaid rates represent a charge against the rateable property that will be recovered when the property is next sold. For non-rates debtors, Council uses the presumption that an asset which is more than 30 days past due has seen a significant increase in credit risk.

The Council uses the presumption that a financial asset is in default when:

- the other party is unlikely to pay its credit obligations to the Council in full, without recourse by the Council to actions such as realising security (if any is held) or
- the financial assets (for non-rates debtors) are more than 90 days past due.

Credit losses are measured as the present value of the difference between the cash flows due to the entity in accordance with the contract, and the cash flows expected to be received. This is applied using a probability weighted approach.

On initial recognition of the asset, an estimate of the expected credit losses for the next 12 months is recognised. Where the asset has experienced significant increase in credit risk then the lifetime losses are estimated and recognised.

Council uses the simplified approach for trade receivables where the expected lifetime credit losses are recognised on day 1.

There has been no change in the estimation techniques or significant assumptions made during the current reporting period.

The Council writes off a trade receivable when there is information indicating that the debtor is in severe financial difficulty and there is no realistic prospect of recovery, e.g. when the debtor has been placed under liquidation or has entered into bankruptcy proceedings, or when the receivables are over 1 year past due, whichever occurs first.

None of the receivables that have been written off are subject to enforcement activity.

Where the Council renegotiates the terms of receivables due from certain customers, the new expected cash flows are discounted at the original effective interest rate and any resulting difference to the carrying value is recognised in profit or loss.

Rates and annual charges outstanding are secured against the property.

Coonamble Shire Council | Page 34 of 96

C1-5 Inventories

2024	2024	2023	2023
Current	Non-current	Current	Non-current
\$ '000	\$ '000	\$ '000	\$ '000
94	-	140	_
243	-	273	_
1,472	-	1,116	_
1,809		1,529	_
1,809	_	1,529	
	Current \$ '000 94 243 1,472 1,809	Current \$ '000 Non-current \$ '000 94 - 243 - 1,472 - 1,809 -	Current \$ '000 Non-current \$ '000 Current \$ '000 94 - 140 243 - 273 1,472 - 1,116 1,809 - 1,529

(ii) Other disclosures

		2024	2024	2023	2023
		Current	Non-current	Current	Non-current
	Notes	\$ '000	\$ '000	\$ '000	\$ '000
(a) Details for real estate development					
Industrial/commercial		94	-	140	_
Total real estate for resale	_	94	_	140	_
(Valued at the lower of cost and net realisable value) Represented by:					
Acquisition costs		94	-	140	_
Total costs	_	94		140	_
Total real estate for resale	_	94		140	
Movements:					
Real estate assets at beginning of the year		140	-	140	-
 WDV of sales (expense) 	B4-1	(46)		_	
Total real estate for resale		94	-	140	_

(b) Current inventories not anticipated to be settled within the next 12 months

The following inventories and other assets, even though classified as current are not expected to be recovered in the next 12 months;

	2024 \$ '000	2023 \$ '000
Real estate for resale	_	54
		54

continued on next page ...

Coonamble Shire Council | Page 35 of 96

C1-5 Inventories (continued)

Material accounting policy information

Raw materials and stores, work in progress and finished goods Costs are assigned to individual items of inventory on the basis of weighted average costs.

Land held for resale

Cost is assigned by specific identification and includes the cost of acquisition, and development and borrowing costs during development.

Coonamble Shire Council | Page 36 of 96

At 1 July 2023 Asset movements during the reporting period At 30 June 2024 Accumulated Net Revaluation Revaluation Accumulated Net Gross carrving carrying amount Additions Additions new Carrying value Depreciation Adjustments and Decapitalisation decrements to increments to Gross carrving depreciation carrying amount depreciation and impairment renewals of disposals WIP transfers transfers of WIP equity (ARR) equity (ARR) amount assets expense amoun and impairment By aggregated \$ '000 \$ '000 \$ '000 \$ '000 \$ '000 \$ '000 \$ '000 \$ '000 \$ '000 \$ '000 \$ '000 \$ '000 \$ '000 \$ '000 \$ '000 asset class Capital work in progress 6,394 6,394 2,918 5,567 (3,397) (208) 11,274 11,274 572 42 11 _ (59) (277) Office equipment 3.333 (2.761)1.138 (849)289 Plant and equipment 12,336 (8,077) 4,259 5,199 743 (268) (1,333) 277 674 16,237 (6,686) 9,551 Land: - Crown land 1,181 1,181 1,181 1,181 - Operational land 3,148 3,148 362 68 3,578 3,578 - Community land 742 742 742 _ 742 36 36 36 36 Land improvements - non-depreciable 871 1,166 980 Land improvements - depreciable 1,036 (165) 130 (21) (186) Infrastructure: - Buildings - non-specialised 6.180 (1,214)4,966 315 408 (134) 65 (610) (297) 4,985 (272) 4,713 _ _ -(14,916) (592) - Buildings - specialised 36,655 21,739 811 826 610 256 40,770 (17, 120)23,650 -- Other structures 29,354 (10,456) 18,898 934 248 (552) 528 30,995 (10,939) 20,056 200 475 5 984 (3,659) 2 351 55,278 - Roads 276.121 (75.646) 294 397 (33.968) 260 429 _ - Bridges 27,903 (4,568) 23,335 14 (167) 33 4,292 32,123 (4,616) 27,507 _ ---- Footpaths 1,950 (602) 1,348 80 351 _ (33) 331 _ 2,381 5,100 (642) 4,458 - Bulk earthworks (non-depreciable) 9,269 9,269 9,269 9,269 - Stormwater drainage 13,564 (5,508) 8.056 (180) (130) 13,136 (5,355) 7.781 35 _ _ - Water supply network 29,406 (10,339) 19,067 443 67 (462) 466 90 31,294 (11,623) 19,671 -63 817 Sewerage network 30,180 (12,378) 17,802 (400) 151 32,208 (13,775) 18,433 Reinstatement, rehabilitation and restoration assets (refer Note C3-5): - Quarry assets 549 549 (39) 200 749 (39) 710 _ Total infrastructure, property, plant (7,631) 64,384 and equipment 489,337 (146,630) 342,707 16,803 8,748 (268) 200 (208) (427) 530,378 (106,070) 424,308

C1-6 Infrastructure, property, plant and equipment

(1) Renewals are defined as the replacement of existing assets (as opposed to the acquisition of new assets).

continued on next page ...

Coonamble Shire Council | Page 37 of 96

Net

carrying

amount

\$ '000

6,394

4,259

3,148

1,181

36

871

4.966

21,739

18,898

200,475

23,335

1,348

9,269

8,056

19.067

17,802

549

342.707

742

572

Coonamble Shire Council | Notes to the Financial Statements 30 June 2024

At 1 July 2022 Asset movements during the reporting period At 30 June 2023 Accumulated Net Revaluation Accumulated Gross carrying depreciation Additions Additions new Carrying value Depreciation Adjustments increments to Gross carrying depreciation carrying renewals WIP transfers equity (ARR) amount and impairment assets of disposals expense and transfers and impairment amount amount By aggregated \$ '000 \$ '000 \$ '000 \$ '000 \$ '000 \$ '000 \$ '000 \$ '000 \$ '000 \$ '000 \$ '000 \$ '000 asset class Capital work in progress 3,266 _ 3,266 3,484 1,442 _ _ (1,797)_ 6,394 _ Plant and equipment 11,646 3,758 1,688 31 (937) 12,336 (7,888)(281) (8,077) Office equipment 3,256 (2,658)598 77 (102) 3,333 (2,761) _ Land: - Operational land 2,498 2,498 29 621 3,148 _ - Community land 633 633 109 742 _ _ _ _ _ - Crown land 860 _ 860 321 1,181 Land improvements non-depreciable 36 36 36 _ Land improvements - depreciable 964 (146) 818 72 (19) 1,036 (165) _ _ _ -Infrastructure: - Buildings - non-specialised 5.393 118 (134) 50 489 (1,031) 4.362 81 6.180 (1, 214)_ _ - Buildings - specialised 34,421 (13,669) 20,752 119 56 (504) 105 1,260 36,655 (14,916) (50) - Other structures 23,231 (7,721) 15,510 63 (460) 576 3,208 29,354 (10,456) _ - Roads 255,738 1,103 828 (3,425) 851 (67, 597)188,141 _ 12,978 276,121 (75,646) _ Bridges 26,466 (4,177) 22,289 (159) _ 1,205 27,903 (4,568) _ _ _ _ - Footpaths 1,841 (544) 1,297 _ _ (31) 19 63 1,950 (602) - Bulk earthworks (non-depreciable) 8,503 8,503 765 9,269 _ _ _ _ _ -_ - Stormwater drainage 12,228 (4,833) 7,395 41 (160) 781 13,564 (5,508) _ _ _ - Water supply network 26.607 (9,139) 17.468 485 44 (421) 58 1.433 29.406 (10, 339)- Sewerage network 43 (370) 107 28,534 (11, 228)17,306 8 707 30,180 (12, 378)Reinstatement, rehabilitation and restoration assets (refer Note C3-5): - Quarry assets 549 549 Total infrastructure, property, plant and equipment 446.121 (130,631) 315.490 7.252 2.479 (281) (6,722) 549 23.940 489.337 (146,630)

C1-6 Infrastructure, property, plant and equipment (continued)

(1) Renewals are defined as the replacement of existing assets (as opposed to the acquisition of new assets).

continued on next page ...

Coonamble Shire Council | Page 38 of 96

C1-6 Infrastructure, property, plant and equipment (continued)

Material accounting policy information

Infrastructure, property, plant and equipment are held at fair value. Independent comprehensive valuations are performed at least every five years, however, the carrying amount of assets is assessed by Council at each reporting date to confirm that it is not materially different from current fair value.

Water and sewerage network assets are indexed at each reporting period in accordance with the Rates Reference Manual issued by DCCEEW.

Land is not depreciated. Depreciation on other assets is calculated using the straight-line method to allocate their cost, net of their residual values, over their estimated useful lives as follows:

Plant and equipment Office equipment Office furniture Computer equipment Vehicles Heavy plant/road making equipment	Years 5 to 10 10 to 20 4 5 to 8 5 to 8	Other equipment Playground equipment Benches, seats etc. Buildings Buildings: masonry	Years 5 to 15 10 to 20 50 to 100
Other plant and equipment	5 to 15	Buildings: other	20 to 40
Water and sewer assets Dams and reservoirs Bores Reticulation pipes: PVC Reticulation pipes: other Pumps and telemetry	80 to 100 20 to 40 70 to 100 25 to 80 15 to 20	Stormwater assets Drains Culverts Flood control structures	80 to 100 50 to 80 80 to 100
Transportation assets		Other infrastructure assets	
Formation	Infinite	Bulk earthworks	Infinite
Sub-Base	100 to 200	Swimming pools	50
Base	45 to 60	Unsealed roads	20
Sealed roads: surface Unsealed roads: surface Bridge: Box Culvert Bridge: Standard Road pavements Kerb, gutter and footpaths	20 to 30 20 to 30 60 to 100 100 to 175 45 to 60 40 to 100	Other open space/recreational assets	20 to 50

The assets' residual values and useful lives are reviewed, and adjusted if appropriate, at each reporting date.

continued on next page ...

Coonamble Shire Council | Page 39 of 96

C1-6 Infrastructure, property, plant and equipment (continued)

Land under roads

Land under roads is land under roadways and road reserves including land under footpaths, nature strips and median strips.

Council has elected not to recognise land under roads acquired before 1 July 2008. Land under roads acquired after 1 July 2008 is recognised in accordance with the IPPE accounting policy.

Crown reserves

Crown reserves under Council's care and control are recognised as assets of the Council. While ownership of the reserves remains with the Crown, Council retains operational control of the reserves and is responsible for their maintenance and use in accordance with the specific purposes to which the reserves are dedicated.

Improvements on Crown reserves are also recorded as assets, while maintenance costs incurred by Council and revenues relating to the reserves are recognised within Council's Income Statement.

Rural Fire Service assets

Under Section 119 of the Rural Fire Services Act 1997 (NSW), "all firefighting equipment purchased or constructed wholly or from money to the credit of the Fund is to be vested in the council of the area for or on behalf of which the firefighting equipment has been purchased or constructed".

Council has assessed the value of the rural fire service plant and equipment "Red Fleet" and determined the value of these assets are not material and have not recognised them in the financial statements.

Externally restricted infrastructure, property, plant and equipment

	as at 30/06/24			as at 30/06/23		
—	Gross	Accumulated	Net	Gross	Accumulated	Net
	carrying	depn. and	carrying	carrying	depn. and	carrying
	amount	impairment	amount	amount	impairment	amount
	\$ '000	\$ '000	\$ '000	\$ '000	\$ '000	\$ '000
Water supply						
WIP	16	-	16	469	_	469
Infrastructure	31,294	11,623	19,671	29,406	10,339	19,067
Total water supply	31,310	11,623	19,687	29,875	10,339	19,536
Sewerage services						
WIP	523	_	523	235	_	235
Infrastructure	32,208	13,775	18,433	30,180	12,378	17,802
Total sewerage services	32,731	13,775	18,956	30,415	12,378	18,037
Domestic waste management						
WIP	229	_	229	_	_	_
Land						
– Operational land	139	_	139	71	_	71
 Improvements non-depreciable 	66	_	66	62	_	62
Infrastructure	1,604	489	1,115	1,325	406	919
Total domestic waste	· · ·		· · · · ·	· · · ·		
management	2,038	489	1,549	1,458	406	1,052
Total restricted						
infrastructure, property, plant						
and equipment	66,079	25,887	40,192	61,748	23,123	38,625
	00,070	20,007		01,740	20,120	00,020

Coonamble Shire Council | Page 40 of 96

C2 Leasing activities

C2-1 Council as a lessee

Office equipment

Leases for office equipment are generally for low value assets, except for significant items such as photocopiers. The leases are for between 1 and 3 years with no renewal option, the payments are fixed, however some of the leases include variable payments based on usage.

(a) Right of use assets

	Office Equipment \$ '000	Total \$ '000
2024 Opening balance at 1 July	64	64
Depreciation charge Balance at 30 June	(38)	(38) 27
2023 Opening balance at 1 July	102	102
Depreciation charge Balance at 30 June	(38) 64	(38) 64

(b) Lease liabilities

	2024	2024	2023	2023
	Current	Non-current	Current	Non-current
	\$ '000	\$ '000	\$ '000	\$ '000
Lease liabilities	29	-	37	29
Total lease liabilities	29	-	37	29

continued on next page ...

Coonamble Shire Council | Page 41 of 96

C2-1 Council as a lessee (continued)

(c) The maturity analysis

The maturity analysis of lease liabilities based on contractual undiscounted cash flows is shown in the table below:

	< 1 year \$ '000	1 – 5 years \$ '000	> 5 years \$ '000	Total \$ '000	Total per Statement of Financial Position \$ '000
2024 Cash flows	29	-	-	29	29
2023 Cash flows	38	29	_	67	66

	2024 Current \$ '000	2024 Non-current \$ '000	2023 Current \$ '000	2023 Non-current \$ '000
Total lease liabilities relating to unrestricted assets	29	-	37	29
Total lease liabilities	29		37	29

(d) Income Statement

The amounts recognised in the Income Statement relating to leases where Council is a lessee are shown below:

	2024 \$ '000	2023 \$ '000
Interest on lease liabilities	1	2
Depreciation of right of use assets	38	38
	39	40

(e) Statement of Cash Flows

Total cash outflow for leases	38	38
	38	38

(f) Leases at significantly below market value – concessionary / peppercorn leases

Material accounting policy information

Council has elected not to separate non-lease components from lease components for any class of asset and has accounted for payments as a single component.

The right-of-use asset is measured using the cost model where cost on initial recognition comprises: the lease liability, initial direct costs, prepaid lease payments, estimated cost of removal and restoration, less any lease incentives received. The right-of-use asset is depreciated over the lease term on a straight-line basis and assessed for impairment in accordance with the impairment of asset accounting policy.

continued on next page ...

Coonamble Shire Council | Page 42 of 96

C2-1 Council as a lessee (continued)

Exceptions to lease accounting

Council has applied the exceptions to lease accounting for both short-term leases (i.e. leases with a term of less than or equal to 12 months) and leases of low-value assets. Council recognises the payments associated with these leases as an expense on a straight-line basis over the lease term.

Leases at significantly below market value / Concessionary leases

Council has elected to measure the right of use asset arising from the concessionary leases at cost which is based on the associated lease liability at initial recognition.

Coonamble Shire Council | Page 43 of 96

C2-2 Council as a lessor

Operating leases

Council leases out a number of properties and /or plant and equipment to community groups; these leases have been classified as operating leases for financial reporting purposes and the assets are included in the Statement of Financial Position as:

- property, plant and equipment - where the rental is incidental, or the asset is held to meet Council's service delivery objective (refer note C1-6).

The amounts recognised in the Income Statement relating to operating leases where Council is a lessor are shown below:

	2024 \$ '000	2023 \$ '000
Lease income (excluding variable lease payments not dependent on an index or rate)	68	70
Total income relating to operating leases for Council assets	68	70

continued on next page ...

Coonamble Shire Council | Page 44 of 96

C2-2 Council as a lessor (continued)

Reconciliation of IPPE assets leased out as operating leases

	Plant & Equipment 2024 \$ '000	Plant & Equipment 2023 \$ '000	Buildings 2024 \$ '000	Buildings 2023 \$ '000	Land 2024 \$ '000	Land 2023 \$ '000	Other Structures 2024 \$ '000	Other Structures 2023 \$ '000
Opening balance as at 1 July	439	198	2,214	1,433	1,103	888	258	163
Additions renewals	227	355	_	52	_	-	-	_
Additions new assets	230	-	-	-	-	-	167	-
Carrying value of disposals	(62)	(106)	-	-	-	-	-	-
Depreciation expense	(104)	(52)	(62)	(20)	-	-	(25)	(20)
Adjustments and transfers Revaluation increments to equity	56	44	382	590	-	-	-	-
(ARR)	-	-	168	159	-	215	29	115
Closing balance as at 30 June	786	439	2,702	2,214	1,103	1,103	429	258

continued on next page ...

Coonamble Shire Council | Page 45 of 96

> 5 years

75

430

Coonamble Shire Council | Notes to the Financial Statements 30 June 2024

90

518

C2-2 Council as a lessor (continued)

Total undiscounted lease payments to be received

	2024	2023
	\$ '000	\$ '000
(iii) Maturity analysis of undiscounted lease payments to be received after reporting date for all operating leases:		
Maturity analysis of future lease income receivable showing the undiscounted lease payments to be received after reporting date for operating leases:		
< 1 year	82	68
1–2 years	84	70
2–3 years	86	71
3–4 years	87	72
4–5 years	89	74

Coonamble Shire Council | Page 46 of 96

C3 Liabilities of Council

C3-1 Payables

	2024	2024	2023	2023
	Current	Non-current	Current	Non-current
	\$ '000	\$ '000	\$ '000	\$ '000
Payables				
Goods and services – operating expenditure	1,398	-	1,388	_
Goods and services – capital expenditure	989	-	335	_
Accrued expenses:				
 Salaries and wages 	375	-	264	_
 Other expenditure accruals 	7	-	4	_
Other payables	174	-	601	_
Security bonds, deposits and retentions	188	-	195	_
ATO – net GST payable	437	_		_
Total payables	3,568	-	2,787	_
Income received in advance				
Payments received in advance	359	-	397	_
Total income received in advance	359	_	397	_
Total payables	3,927	_	3,184	_
Total payables	3,927		3,184	

Payables relating to restricted assets

0004	000.1	0000	0000
	2024	2023	2023
Current	Non-current	Current	Non-current
\$ '000	\$ '000	\$ '000	\$ '000
188	-	250	_
71	-	48	_
259	-	298	-
3,668	_	2,886	_
3,927	-	3,184	_
	\$ '000 188 71 259 3,668	Current \$ '000 Non-current \$ '000 188 - 71 - 259 - 3,668 -	Current \$'000 Non-current \$'000 Current \$'000 188 - 250 71 - 48 259 - 298 3,668 - 2,886

continued on next page ...

Coonamble Shire Council | Page 47 of 96

C3-1 Payables (continued)

Current payables not anticipated to be settled within the next twelve months

	2024	2023
	\$ '000	\$ '000
The following liabilities, even though classified as current, are not expected to be settled in the next 12 months.		
Payables – security bonds, deposits and retentions	139	160
Total payables	139	160

Payables

These amounts represent liabilities for goods and services provided to the council prior to the end of financial year that are unpaid. The amounts are unsecured and are usually paid within 30 days of recognition.

Coonamble Shire Council | Page 48 of 96

C3-2 Contract Liabilities

		2024	2024	2023	2023
		Current	Non-current	Current	Non-current
	Notes	\$ '000	\$ '000	\$ '000	\$ '000
Grants and contributions received in advance:					
Unexpended capital grants (to construct Council controlled assets)	(i)	8,217	_	7.939	_
Unexpended operating grants (received prior to performance	()	-,		.,	
obligation being satisfied)	(ii)	187	-	142	-
Total contract liabilities		0.404		0.001	
I Otal COntract IIdDIIItleS		8,404		8,081	

Notes

(i) Council has received funding to construct assets including sporting facilities, water supply and other infrastructure. The funds received are under an enforceable contract which require Council to construct an identified asset which will be under Council's control on completion. The revenue is recognised as Council constructs the asset and the contract liability reflects the funding received which cannot yet be recognised as revenue. The revenue is expected to be recognised in the next 12 months.

(ii) The contract liability relates to grants received prior to the revenue recognition criteria in AASB 15 being satisfied since the performance obligations are ongoing.

Contract liabilities relating to restricted assets

	2024	2024	2023	2023
	Current	Non-current	Current	Non-current
	\$ '000	\$ '000	\$ '000	\$ '000
Externally restricted assets				
Water	-	-	55	-
Unspent grants held as contract liabilities (excl. Water & Sewer)	8,270	_	6.630	_
Contract liabilities relating to externally	0,210		0,000	
restricted assets	8,270	-	6,685	-
			- /	

Revenue recognised that was included in the contract liability balance at the beginning of the period

	2024	2023
	\$ '000	\$ '000
Grants and contributions received in advance:		
Capital grants (to construct Council controlled assets)	3,376	1,670
Operating grants (received prior to performance obligation being satisfied)	740	11
Total revenue recognised that was included in the contract liability		
balance at the beginning of the period	4,116	1,681

Significant changes in contract liabilities

The contract liabilities have arisen on adoption of AASB 15 and AASB 1058. Previously income received in advance was recognised for reciprocal contracts. The increase in a contract liability is primarily due to grants in the scope of AASB 15 and capital grants received by Council to acquire or construct assets which will be under Council's control. Previously, revenue was recognised on receipt of the funds.

C3-3 Borrowings

2024	2024	2023	2023
Current	Non-current	Current	Non-current
\$ '000	\$ '000	\$ '000	\$ '000

continued on next page ...

Coonamble Shire Council | Page 49 of 96

C3-3 Borrowings (continued)

	2024	2024	2023	2023
	Current	Non-current	Current	Non-current
	\$ '000	\$ '000	\$ '000	\$ '000
Loans – unsecured	49	354	46	403
Total borrowings	49	354	46	403

Borrowings relating to restricted assets

	2024 Current	2024 Non-current	2023 Current	2023 Non-current
Total borrowings relating to unrestricted assets	\$ '000 49	\$ '000 	\$ '000 	403
Total borrowings	49	354	46	403

(a) Changes in liabilities arising from financing activities

	2023			Non-cash	movements		2024
	Opening Balance \$ '000	Cash flows \$ '000	Acquisition \$ '000	Fair value changes \$ '000	Acquisition due to change in accounting policy \$ '000	Other non-cash movement	Closing balance \$ '000
Loan – unsecured	449	(46)	-	-	-	-	403
Lease liability (Note C2-1b) Total liabilities from financing activities	<u>66</u> 515	(37)		-	-		29 432

	2022			Non-cash m	ovements		2023
					Acquisition due to change in		
	Opening	O h flamm	A	Fair value	accounting	Other non-cash	
	Balance	Cash flows	Acquisition	changes	policy	movement	Closing balance
	\$ '000	\$ '000	\$ '000	\$ '000	\$ '000	\$ '000	\$ '000
Loan – unsecured	492	(43)	_	_	_	_	449
Lease liability (Note C2-1b)	103	(37)	-	-	-	-	66
Total liabilities from financing							
activities	595	(80)	-	-	-	-	515

continued on next page ...

Coonamble Shire Council | Page 50 of 96

C3-3 Borrowings (continued)

(b) Financing arrangements

	2024	2023
	\$ '000	\$ '000
Total facilities		
Total financing facilities available to Council at the reporting date are:		
Bank overdraft facilities 1	500	250
Credit cards/purchase cards	35	35
Total financing arrangements	535	285
Drawn facilities		
Financing facilities drawn down at the reporting date are:		
Undrawn facilities		
Undrawn financing facilities available to Council at the reporting date are:		
– Bank overdraft facilities	500	250
 Credit cards/purchase cards 	35	35
Total undrawn financing arrangements	535	285

Additional financing arrangements information

Breaches and defaults

During the current and prior year, there were no defaults or breaches on any of the loans.

(1) The bank overdraft facility may be drawn at any time and may be terminated by the bank without notice.

Coonamble Shire Council | Page 51 of 96

C3-4 Employee benefit provisions

2024	2024	2023	2023
Current	Non-current	Current	Non-current
\$ '000	\$ '000	\$ '000	\$ '000
847	-	736	_
1,064	105	778	77
1,911	105	1,514	77
	Current \$ '000 847 1,064	Current Non-current \$ '000 \$ '000 847 - 1,064 105	Current \$ '000 Non-current \$ '000 Current \$ '000 847 - 736 1,064 105 778

Employee benefit provisions relating to restricted assets

There are no restricted assets (external or internal) applicable to the above provisions

Current employee benefit provisions not anticipated to be settled within the next twelve months

	2024 \$ '000	2023 \$ '000
The following provisions, even though classified as current, are not expected to be settled in the next 12 months.		
Provisions – employees benefits	943	709
	943	709

Description of and movements in provisions

	ELE provisions				
	Long service				
	Annual leave	leave	Total		
	\$ '000	\$ '000	\$ '000		
2024					
At beginning of year	736	855	1,591		
Additional provisions	575	404	979		
Amounts used (payments)	(464)	(90)	(554)		
Total ELE provisions at end of year	847	1,169	2,016		
2023					
At beginning of year	764	1,033	1,797		
Additional provisions	466	117	583		
Amounts used (payments)	(494)	(295)	(789)		
Total ELE provisions at end of year	736	855	1,591		

continued on next page ...

Coonamble Shire Council | Page 52 of 96

C3-4 Employee benefit provisions (continued)

Material accounting policy information

Long-term employee benefit obligations

The liability for long-service leave and annual leave that is not expected to be wholly settled within 12 months after the end of the period in which the employees render the related service is recognised in the provision for employee benefits and measured as the present value of expected future payments to be made in respect of services provided by employees up to the end of the reporting period using the projected unit credit method. Consideration is given to expected future wage and salary levels, experience of employee departures, and periods of service. Expected future payments are discounted using market yields at the end of the reporting period on national government bonds with terms to maturity and currency that match, as closely as possible, the estimated future cash outflows.

C3-5 Provisions

	2024	2024	2023	2023
	Current \$ '000	Non-Current \$ '000	Current \$ '000	Non-Current 000 \$
Asset remediation/restoration: Asset remediation/restoration (future works)		779	_	549
Total provisions	_	779		549

Description of and movements in provisions

	Other prov	visions
	Asset remediation \$ '000	Total \$ '000
2024	÷ • • • •	
At beginning of year	549	549
Additional provisions	230	230
Total other provisions at end of year	779	779
2023		
Additional provisions	549	549
Total other provisions at end of year	549	549

Material accounting policy information

Provisions are recognised when Council has a present legal or constructive obligation as a result of past events, it is probable that an outflow of resources will be required to settle the obligation, and the amount has been reliably estimated.

Where there are a number of similar obligations, the likelihood that an outflow will be required in settlement is determined by considering the class of obligations as a whole. A provision is recognised even if the likelihood of an outflow with respect to any one item included in the same class of obligations may be small.

Provisions are measured at the present value of management's best estimate of the expenditure required to settle the present obligation at the reporting date. The discount rate used to determine the present value reflects current market assessments of the time value of money and the risks specific to the liability. The increase in the provision due to the passage of time is recognised as a borrowing cost.

Nature and purpose of provisions

Asset remediation

The asset remediation provision represents the present value estimate of future costs Council will incur to restore, rehabilitate and reinstate the tip and quarry as a result of past operations.

continued on next page ...

Coonamble Shire Council | Page 53 of 96

C3-5 Provisions (continued)

Asset remediation – quarries

Restoration

Close-down and restoration costs include the dismantling and demolition of infrastructure, and the removal of residual materials and remediation of disturbed areas. Estimated close-down and restoration costs are provided for in the accounting period when the obligation arising from the related disturbance occurs, whether this occurs during the development or during the operation phase, based on the net present value of estimated future costs.

Provisions for close-down and restoration costs do not include any additional obligations which are expected to arise from future disturbance. The costs are estimated on the basis of a closure plan. The cost estimates are calculated annually during the life of the operation to reflect known developments, e.g. updated cost estimates and revisions to the estimated lives of operations, and are subject to formal review at regular intervals.

Rehabilitation

Where rehabilitation is conducted systematically over the life of the operation, rather than at the time of closure, provision is made for the estimated outstanding continuous rehabilitation work at each reporting date, and the cost is charged to the Income Statement.

Provision is made for the estimated present value of the costs of environmental clean-up obligations outstanding at the reporting date. These costs are charged to the Income Statement. Movements in the environmental clean-up provisions are presented as an operating cost, except for the unwinding of the discount which is shown as a borrowing cost.

Remediation procedures generally commence soon after the time the damage, remediation process, and estimated remediation costs become known, but may continue for many years depending on the nature of the disturbance and the remediation techniques.

As noted above, the ultimate cost of environmental remediation is uncertain and cost estimates can vary in response to many factors, including changes to the relevant legal requirements, the emergence of new restoration techniques, or experience at other locations. The expected timing of expenditure can also change, for example in response to changes in quarry reserves or production rates. As a result, there could be significant adjustments to the provision for close down and restoration and environmental clean-up, which would affect future financial results.

Other movements in the provisions for close-down and restoration costs, including those resulting from new disturbance, updated cost estimates, changes to the estimated lives of operations, and revisions to discount rates, are capitalised within property, plant and equipment. These costs are then depreciated over the lives of the assets to which they relate.

Close-down and restoration costs are a normal consequence of tip and quarry operations, and the majority of close-down and restoration expenditure is incurred at the end of the life of the operations. Although the ultimate cost to be incurred is uncertain, Council estimates the respective costs based on feasibility and engineering studies using current restoration standards and techniques.

Coonamble Shire Council | Page 54 of 96

C4 Reserves

C4-1 Nature and purpose of reserves

IPPE Revaluation reserve

The infrastructure, property, plant and equipment revaluation reserve is used to record increments / decrements of non-current asset values due to their revaluation.

Coonamble Shire Council | Page 55 of 96

D Council structure

D1 Results by fund

General fund refers to all Council activities other than water and sewer. All amounts disclosed in this note are gross i.e. inclusive of internal charges and recoveries made between the funds. Assets and liabilities shown in the water and sewer columns are restricted for use for these activities.

D1-1 Income Statement by fund

	General 2024 \$ '000	Water 2024 \$ '000	Sewer 2024 \$ '000
Income from continuing operations			
Rates and annual charges	5,648	920	950
User charges and fees	6,215	936	168
Interest and investment revenue	1,240	233	322
Other revenues	1,006	81	10
Grants and contributions provided for operating purposes	13,409	50	_
Grants and contributions provided for capital purposes	8,842	55	7
Net gains from disposal of assets	835	_	_
Other income	82		_
Total income from continuing operations	37,277	2,275	1,457
Expenses from continuing operations			
Employee benefits and on-costs	9,343	78	107
Materials and services	9,821	1,120	728
Borrowing costs	25	_	_
Depreciation, amortisation and impairment of non-financial assets	6,807	462	400
Other expenses	1,029	_	_
Total expenses from continuing operations	27,025	1,660	1,235
Operating result from continuing operations	10,252	615	222
Net operating result for the year	10,252	615	222
Net operating result attributable to each council fund	10,252	615	222
Net operating result for the year before grants and contributions provided for capital purposes	1,410	560	215

Coonamble Shire Council | Page 56 of 96

D1-2 Statement of Financial Position by fund

	General 2024	Water 2024	Sewer 2024
	\$ '000	\$ '000	\$ '000
ASSETS			
Current assets			
Cash and cash equivalents	7,789	1,011	913
Investments	12,768	2,745	4,237
Receivables	13,407	679	372
Inventories	1,809	_	-
Other	361	_	-
Total current assets	36,134	4,435	5,522
Non-current assets			
Receivables	372	129	-
nfrastructure, property, plant and equipment	385,665	19,687	18,956
Investments accounted for using the equity method	102	_	-
Right of use assets	27		
Total non-current assets	386,166	19,816	18,956
Total assets	422,300	24,251	24,478
LIABILITIES			
Current liabilities			
Payables	3,434	63	71
Income received in advance	234	125	-
Contract liabilities	8,404	_	-
Lease liabilities	29	_	-
Borrowings	49	_	-
Employee benefit provision	1,911		-
Total current liabilities	14,061	188	71
Non-current liabilities			
Borrowings	354	_	-
Employee benefit provision	105	-	-
Provisions	779		-
Total non-current liabilities	1,238	-	-
Total liabilities	15,299	188	71
Net assets	407,001	24,063	24,407
EQUITY			
Accumulated surplus	179,192	15,645	13,090
Revaluation reserves	227,809	8,418	11,317
Council equity interest	407,001	24,063	24,407
Total equity	407,001	24,063	24,407
		,	.,

Coonamble Shire Council | Page 57 of 96

D2 Interests in other entities

D2-1 Subsidiaries

Council has no interest in any controlled entities (subsidiaries).

	Council's share of net assets		
	2024	2023	
	\$ '000	\$ '000	
Council's share of net assets			
Net share of interests in joint ventures and associates using the equity method – assets			
Joint ventures	102	88	
Total net share of interests in joint ventures and associates using the			
equity method – assets	102	88	
Total Council's share of net assets	102	88	

D2-2 Interests in joint arrangements

Net carrying amounts - Council's share

	Place of	Interest in ace of Nature of ownership				
	business	relationship	2024	2023	2024 \$ '000	2023 \$ '000
North Western Library Serivce Total carrying amounts –	Coonamble	Joint venture	25.0%	25.0% _	102	88
material joint ventures					102	88

Material joint ventures

Council has incorporated the following joint venture into it's consolidated financial statements.

Details

	Principal activity	Measurement method
North Western Library Serivce	Provision of Library Services	At cost

Relevant interests and fair values

	Interest in outputs		Proportion of voting power	
	2024	2023	2024	2023
North Western Library Serivce	25.0%	25.0%	25.0%	25.0%

continued on next page ...

Coonamble Shire Council | Page 58 of 96

D2-2 Interests in joint arrangements (continued)

Summarised financial information for joint ventures

	Northern Western Library Seriv		
	2024	2023	
	\$ '000	\$ '000	
Statement of financial position			
Current assets			
Cash and cash equivalents	152	100	
Non-current assets	258	254	
Net assets	410	354	
Statement of comprehensive income			
Income	267	259	
Other expenses	(210)	(206)	
Profit/(loss) from continuing operations	57	53	
Profit/(loss) for the period	57	53	
Total comprehensive income	57	53	
Share of income – Council (%)	25.0%	25.0%	
Profit/(loss) – Council (\$)	14	13	
Total comprehensive income – Council (\$)	14	13	
Reconciliation of the carrying amount			
Opening net assets (1 July)	313	300	
Profit/(loss) for the period	14	13	
Closing net assets	327	313	
Council's share of net assets (%)	25.0%	25.0%	
Council's share of net assets (\$)	102	88	

County Councils

Council is a member of the Castlereagh Macquarie County Council, a body corporate established under the Local Government Act 1993 (NSW) to control noxious weeds. Council is one of five constituent members and does not have significant influence over the County Council.

Accordingly, the County Council has not been consolidated in the financial statements.

D2-3 Interests in associates

Council has no interest in any associates.

D2-4 Unconsolidated structured entities

Council has no interest in any unconsolidated structured entities.

E Risks and accounting uncertainties

E1-1 Risks relating to financial instruments held

Council's activities expose it to a variety of financial risks including (1) price risk, (2) credit risk, (3) liquidity risk and (4) interest rate risk.

The Council's overall risk management program focuses on the unpredictability of financial markets and seeks to minimise potential adverse effects on the financial performance of the Council.

Council does not engage in transactions expressed in foreign currencies and is therefore not subject to foreign currency risk.

Financial risk management is carried out by Council's finance section under policies approved by the Council.

The fair value of Council's financial assets and financial liabilities approximates their carrying amount.

A comparison by category of the carrying amounts and fair values of Council's financial assets are recognised in the financial statements is presented below.

	Carrying value	Carrying value	Fair value	Fair value
	2024	2023	2024	2023
	\$ '000	\$ '000	\$ '000	\$ '000
Financial assets				
Measured at amortised cost				
Cash and cash equivalents	9,713	6,538	9,713	6,538
Receivables	14,959	11,942	14,959	11,942
Investments				
 Debt securities at amortised cost 	19,750	31,250	19,750	31,250
Total financial assets	44,422	49,730	44,422	49,730
Financial liabilities				
Payables	3,568	2,787	3,568	2,787
Loans/advances	403	449	403	449
Total financial liabilities	3,971	3,236	3,971	3,236

Council's objective is to maximise its return on cash and investments whilst maintaining an adequate level of liquidity and preserving capital.

Council's finance area manages the cash and Investments portfolio with the assistance of independent advisors.

Council has an investment policy which complies with the Local Government Act 1993 and Minister's investment order 625. This policy is regularly reviewed by Council and it's staff and an investment report is tabled before Council on a monthly basis setting out the portfolio breakup and its performance as required by Local Government regulations.

The risks associated with the instruments held are:

- **Price risk** the risk that the capital value of Investments may fluctuate due to changes in market prices, whether there changes are caused by factors specific to individual financial instruments or their issuers or are caused by factors affecting similar instruments traded in a market.
- Interest rate risk the risk that movements in interest rates could affect returns and income.
- Liquidity risk the risk that Council will not be able to pay its debts as and when they fall due.
- **Credit risk** the risk that the investment counterparty will not complete their obligations particular to a financial instrument, resulting in a financial loss to Council be it of a capital or income nature.

Council manages these risks (amongst other measures) by diversifying its portfolio and only purchasing investments with high credit ratings or capital guarantees.

continued on next page ...

Coonamble Shire Council | Page 60 of 96

E1-1 Risks relating to financial instruments held (continued)

(a) Market risk – interest rate and price risk

	2024 \$ '000	2023 \$ '000
The impact on result for the year and equity of a reasonably possible movement in the price of investments held and interest rates is shown below. The reasonably possible movements were determined based on historical movements and economic conditions in place at the reporting date.		
Impact of a 1% movement in interest rates		
– Equity / Income Statement	303	349
Impact of a 10% movement in price of investments		
 Equity / Income Statement 	-	_

continued on next page ...

Coonamble Shire Council | Page 61 of 96

E1-1 Risks relating to financial instruments held (continued)

(b) Credit risk

Council's major receivables comprise (i) rates and annual charges and (ii) user charges and fees.

Council manages the credit risk associated with these receivables by monitoring outstanding debt and employing stringent debt recovery procedures. Council also encourages ratepayers to pay their rates by the due date through incentives.

The credit risk for liquid funds and other short-term financial assets is considered negligible, since the counterparties are reputable banks with high quality external credit ratings.

There are no significant concentrations of credit risk, whether through exposure to individual customers, specific industry sectors and/or regions.

The level of outstanding receivables is reported to Council monthly and benchmarks are set and monitored for acceptable collection performance.

Council makes suitable provision for doubtful receivables as required and carries out credit checks on most non-rate debtors.

There are no material receivables that have been subjected to a re-negotiation of repayment terms.

Credit risk profile

Receivables – rates and annual charges

Credit risk on rates and annual charges is minimised by the ability of Council to recover these debts as a secured charge over the land; that is, the land can be sold to recover the debt. Council is also able to charge interest on overdue rates and annual charges at higher than market rates which further encourages payment.

Not yet overdue rates and annual charges				
overdue	< 5 years	≥ 5 years	Total	
\$ '000	\$ '000	\$ '000	\$ '000	
-	1,064	123	1,187	
	813	119	932	
	overdue \$ '000	overdue < 5 years \$ '000 \$ '000 - 1,064	overdue < 5 years ≥ 5 years \$ '000 \$ '000 \$ '000 – 1,064 123	

Receivables - non-rates and annual charges and contract assets

Council applies the simplified approach for non-rates and annual charges debtors and contract assets to provide for expected credit losses, which permits the use of the lifetime expected loss provision at inception. To measure the expected credit losses, non-rates and annual charges debtors and contract assets have been grouped based on shared credit risk characteristics and the days past due.

The loss allowance provision is determined as follows. The expected credit losses incorporate forward-looking information.

	Not yet	vet Overdue debts				
	overdue	0 - 30 days	31 - 60 days	61 - 90 days	> 91 days	Total
	\$ '000	\$ '000	\$ '000	\$ '000	\$ '000	\$ '000
2024						
Gross carrying amount	13,433	474	25	48	195	14,175
Expected loss rate (%)	0.60%	1.82%	3.29%	4.50%	7.50%	0.75%
ECL provision	81	9	1	2	15	108
2023						
Gross carrying amount	8,916	231	180	1,395	691	11,413
Expected loss rate (%)	0.93%	0.02%	1.37%	0.38%	2.63%	0.95%
ECL provision	83	_	2	5	18	108

continued on next page ...

Coonamble Shire Council | Page 62 of 96

E1-1 Risks relating to financial instruments held (continued)

(c) Liquidity risk

Payables, lease liabilities and borrowings are both subject to liquidity risk; that is, the risk that insufficient funds may be on hand to meet payment obligations as and when they fall due.

Council manages this risk by monitoring its cash flow requirements and liquidity levels, and by maintaining an adequate cash buffer. Payment terms can be extended, and overdraft facilities drawn upon in extenuating circumstances.

Borrowings are also subject to interest rate risk: the risk that movements in interest rates could adversely affect funding costs. Council manages this risk through diversification of borrowing types, maturities and interest rate structures.

The finance team regularly reviews interest rate movements to determine if it would be advantageous to refinance or renegotiate part or all of the loan portfolio.

The timing of cash flows presented in the table below to settle financial liabilities reflects the earliest contractual settlement dates. The timing of expected outflows is not expected to be materially different from contracted cashflows.

The amounts disclosed in the table are the undiscounted contracted cash flows for non-lease liabilities (refer to Note C2-1(b) for lease liabilities) and therefore the balances in the table may not equal the balances in the Statement of Financial Position due to the effect of discounting.

	Weighted average	Subject		payable in:		Actual	
	interest rate	to no maturity	≤ 1 Year	1 - 5 Years	> 5 Years	Total cash outflows	carrying values \$ '000
	%	\$ '000	\$ '000	\$ '000	\$ '000	\$ '000	
2024							
Payables	0.00%	188	3,380	-	-	3,568	3,568
Borrowings	5.40%	-	49	286	68	403	403
Total financial liabilities		188	3,429	286	68	3,971	3,971
2023							
Payables	0.00%	195	2,592	_	_	2,787	2,787
Borrowings	5.40%	_	46	212	191	449	449
Total financial liabilities		195	2,638	212	191	3,236	3,236

Coonamble Shire Council | Page 63 of 96

E2-1 Fair value measurement

The Council measures the following asset and liability classes at fair value on a recurring basis:

- Infrastructure, property, plant and equipment

The fair value of assets and liabilities must be estimated in accordance with various accounting standards for either recognition and measurement requirements or for disclosure purposes.

AASB 13 Fair Value Measurement requires all assets and liabilities measured at fair value to be assigned to a 'level' in the fair value hierarchy as follows:

Level 1: Unadjusted quoted prices in active markets for identical assets or liabilities that the entity can access at the measurement date.

Level 2: Inputs other than quoted prices included within level 1 that are observable for the asset or liability, either directly or indirectly.

Level 3: Inputs for the asset or liability that are not based on observable market data (unobservable inputs).

\$ '000	Fair value measurement hierarchy									
		Date of latest valuation		Level 2 Significant observable inputs		Level 3 Significant unobservable inputs		Total		
	Notes	2024	2023	2024	2023	2024	2023	2024	2023	
Recurring fair value meas	urements	s								
Infrastructure, property,		-								
plant and equipment	C1-6									
Plant and equipment				-	-	9,551	4,259	9,551	4,259	
Office Equipment				-	-	289	572	289	572	
Crown land	(01/07/2022	01/07/2022	-	-	1,181	1,181	1,181	1,181	
Operational land	(01/07/2022	01/07/2022	-	-	3,578	3,148	3,578	3,148	
Community land	(01/07/2022	01/07/2022	-	-	742	742	742	742	
Buildings – non-specialised	3	30/06/2023	30/06/2023	1,774	1,417	2,939	3,549	4,713	4,966	
Buildings – specialised	3	30/06/2023	30/06/2023	-	-	23,650	21,739	23,650	21,739	
Other Structures	3	30/06/2023	30/06/2023	-	-	20,056	18,898	20,056	18,898	
Roads	3	30/06/2024	30/06/2020	-	-	260,429	200,475	260,429	200,475	
Bridges	3	30/06/2024	30/06/2020	-	-	27,507	23,335	27,507	23,335	
Footpaths	3	30/06/2024	30/06/2020	-	_	4,458	1,348	4,458	1,348	
Stormwater Drainage	3	30/06/2024	30/06/2020	-	_	7,781	8,056	7,781	8,056	
Water Supply network	3	30/06/2022	30/06/2022	-	_	19,671	19,067	19,671	19,067	
Sewerage network	3	30/06/2022	30/06/2022	-	_	18,433	17,802	18,433	17,802	
Bulk Earthworks	3	30/06/2022	30/06/2022	-	_	9,269	9,269	9,269	9,269	
Land Improvements	3	30/06/2022	30/06/2022	-	_	1,016	907	1,016	907	
Quarry Assets	3	30/06/2023	30/06/2023	-	_	710	549	710	549	
Total infrastructure,										
property, plant and										
equipment				1,774	1,417	411,260	334,896	413,034	336,313	

Transfers between level 1 and level 2 fair value hierarchies

During the year, there were no transfers between level 1 and level 2 fair value hierarchies for recurring fair value measurements.

E2-1 Fair value measurement (continued)

Valuation techniques

Infrastructure, property, plant and equipment (IPPE)

Plant and Equipment, Office Equipment and Furniture and Fittings

Plant and Equipment, Office Equipment and Furniture and Fittings are valued at cost but are disclosed at fair value in the notes. The carrying amount of these assets is assumed to approximate fair value due to the nature of the items. Examples of assets within these classes are as follows:

- Plant and Equipment Graders, trucks, rollers, tractors and motor vehicles.
- · Office Equipment Computers, photocopiers, calculators etc.
- Furniture & Fittings Chairs, desks and display boards.

There has been no change to the valuation process during the reporting period.

Operational and Community Land

Operational and Community Land are based on either the Land Value provided by the Valuer-General or where the Valuer-General did not provide a Land Value having regard to the highest and best use for the land. Operational Land is based on the Valuer value as these are representative of the actual market values in the Coonamble Shire LGA. As these rates were not considered to be observable market evidence they have been classified as level 3.

There has been no change to the valuation process during the reporting period.

Buildings - Non-Specialised and Specialised

Non-Specialised and Specialised Buildings were revalued utilising APV Valuers & Asset Management consultants during the 2022/2023 financial year with an effective date of 30/06/2023. To ensure the appropriate carrying fair value, Council have applied the indicies as provided by APV Valuers and Asset Management Consultants, to the desktop valuation completed at 30/06/2024.

Depending on the specific asset the valuation approach may have included the adoption of a singular or multiple techniques. - The Market approach has been applied where there is a principal market which provides observable evidence of the Fair Value of the asset

- The income approach has been applied for assets where the income generating capability of the asset provides the best estimate of the assets Fair Value

- The Cost approach was used for assets which are not commonly traded. Typically, these include assets that public and not-for-profit sector entities use to provide services to the public for no or minimal charge

There has been no change to the valuation process during the reporting period

Other Structures

Other Structures were also revalued utilising APV Valuers & Asset Management consultants during the 2022/2023 financial year with an effective date of 30/06/2023. To ensure the appropriate carrying fair value, Council has applied the indicies as provided by APV Valuers and Asset Management Consultants, to the desktop valuation completed at 30/06/2024.

The various asset types identified included Airport Assets, Fences, Hardstand and Internal Roads, Landscaping, Lighting, Miscellaneous, Park Assets, Pool Assets, Saleyards and Sporting Equipment.

Depending on the specific asset the valuation approach may have included the adoption of a singular or multiple techniques. - The Market approach has been applied where there is a principal Market which provides observable evidence of the Fair Value of the asset

- The income approach has been applied for assets where the income generating capability of the asset provides the best estimate of the assets Fair Value

- The Cost approach was used for assets which are not commonly traded. Typically these include assets that public and notfor-profit sector entities use to provide services to the public for no or minimal charge

There has been no change to the valuation process during the reporting period.

Roads

Roads were revalued utilising APV Valuers & Asset Management consultants during the 2023/2024 financial year with an effective date of 30/06/2024.

continued on next page ...

Coonamble Shire Council | Page 65 of 96

E2-1 Fair value measurement (continued)

Roads comprise road carriageway, roadside shoulders and kerb and gutter. No market-based evidence (Level 2) inputs are available therefore Level 3 valuation inputs were used for this class.

Bridges

Bridges were also revalued utilising APV Valuers & Asset Management consultants during the 2023/2024 financial year with an effective date of 30/06/2024.

While all bridges were physically inspected and unit rates based on square metres were used there was no reliable market evidence (Level 2) as other inputs (such as estimates of residual value and pattern of consumption) require extensive professional judgement that impacts significantly on the final determination of fair value.

There has been no change to the valuation process during the reporting period.

Footpaths

Footpaths were also revalued utilising APV Valuers & Asset Management consultants during the 2023/2024 financial year with an effective date of 30/06/2024.

There has been no change to the valuation process during the reporting period.

Drainage Infrastructure

Drainage Infrastructure Assets were revluaed utilising APV Valuers & Asset Management consultants during the 2023/2024 financial year with an effective date of 30/06/2024.

Assets within this class comprise culverts, open channels, storm water pipes, pits and other storm water structures.

The 'Cost Approach' estimated the replacement cost for each asset by componentising the assets into significant parts with different useful lives and taking into account a range of factors. While the unit rates based on linear metres of certain diameter pipes and prices per pit or similar could be supported from market evidence (Level 2) other inputs (such as estimates of pattern of consumption, residual value, asset condition and useful life) required extensive professional judgement and impacted significantly on the final determination of fair value. Additionally due to limitations in the historical records of very long lived assets there is uncertainty regarding the actual design, specifications and dimensions of some assets.

There has been no change to the valuation process during the reporting period.

Water Supply Network

Assets within this class comprise reservoirs, pumping stations and, water pipelines.

The 'Cost Approach' estimated the replacement cost for each asset by componentising the assets into significant parts with different useful lives and taking into account a range of factors. While the unit rates based on linear metres of certain diameter pipes and prices per pit or similar may be supported from market evidence (Level 2) other inputs (such as estimates of pattern of consumption, residual value, asset condition and useful life) required extensive professional judgement and impacted significantly on the final determination of fair value. Additionally due to limitations in the historical records of very long lived assets there is uncertainty regarding the actual design, specifications and dimensions of some assets.

These assets were revalued by APV Valuers Pty Ltd with effective date of 30 June 2022. To ensure the appropriate carrying fair value, Council have applied the indicies as provided by APV Valuers and Asset Management consultants, to the desktop valuation complated at 30/06/2024.

Sewerage Network

Assets within this class comprise treatment works, pumping stations and, sewerage mains.

The 'Cost Approach' estimated the replacement cost for each asset by componentising the assets into significant parts with different useful lives and taking into account a range of factors. While the unit rates based on linear metres of certain diameter pipes and prices per pit or similar may be supported from market evidence (Level 2) other inputs (such as estimates of pattern of consumption, residual value, asset condition and useful life) required extensive professional judgement and impacted significantly on the final determination of fair value. Additionally due to limitations in the historical records of very long lived assets there is uncertainty regarding the actual design, specifications and dimensions of some assets.

These assets were revalued by APV Valuers Pty Ltd with effective date of 30 June 2022. To ensure the appropriate carrying fair value Council have applied the indicies as provided by APV Valuers and Asset Management consultants, to the desktop valuation completed at 30/06/2024.

continued on next page ...

Coonamble Shire Council | Page 66 of 96

E2-1 Fair value measurement (continued)

Swimming Pools

Assets within this class comprise Council's outdoor swimming pool. The swimming pool was valued externally by APV Valuers & Asset Management with an effective date of 30/06/2023. The approach estimated the replacement cost for each pool by componentising its significant parts.

While some elements of gross replacement values may be supported from market evidence (Level 2 input) other inputs (such as estimates of pattern of consumption, residual value, asset condition and useful life) required extensive professional judgement and impacted significantly on the final determination of fair value.

Previously these assets had been valued internally by Council staff.

Bulk Earthworks/Land Improvements

Assets within this class comprise Bulk Earthworks, turf surfaces, irrigation and other miscellaneous land improvements. All assets in this class were valued in-house by experienced engineering staff. To ensure fair value of these assets are recorded, these assets were indexed by the appropriate indices as supplied to Council by APV Vaulers & Asset Management.

While some elements of gross replacement values may be supported from market evidence (Level 2 input) other inputs (such as estimates of pattern of consumption, residual value, asset condition and useful life) required extensive professional judgement and impacted significantly on the final determination of fair value.

This asset class will be revalued through the 2024/2025 financial year, with any change in value recorded to ensure the fair value of the assets is recorded.

continued on next page ...

Coonamble Shire Council | Page 67 of 96

E2-1 Fair value measurement (continued)

Fair value measurements using significant unobservable inputs (level 3)

Significant unobservable valuation inputs used (for level 3 asset classes) and their relationship to fair value.

The following table summarises the quantitative information relating to the significant unobservable inputs used in deriving the various level 3 asset class fair values.

	Valuation technique/s	Unobservable inputs
Infrastructure, property, plant and	equipment	
Buildings non specialised	A combination of the market approach and the cost approach has been used by external consultants to approximate fair value	Gross replacement cost, Asset condition, Remaining useful life, Residual value
Buildings Specialised	A combination of the market approach and the cost approach has been used by external consultants to approximate fair value	Gross replacement cost, Asset condition, Remaining useful life, Residual value
Other Structures	Cost approach has been used to approximate fair value	Gross replacement cost, Asset condition, Remaining useful life, Residual value
Road Infrastructure	Cost approach used to approximate fair value	Gross replacement cost, Asset condition, Remaining useful life, Residual value
Stormwater drainage	Cost approach used to approximate fair value	Gross replacement cost, Asset condition, Remaining useful life, Residual value
Water Supply	Cost approach used to approximate fair value	Gross replacement cost, Asset condition, Remaining useful life, Residual value
Sewerage network	Cost approach used to approximate fair value	Gross replacement cost, Asset condition, Remaining useful life, Residual value
Plant & Equipment	Cost approach used to approximate fair value	Gross replacement cost, Remaining useful life, Residual value
Operational land	Land values obtained from the NSW Valuer General	Land value based on price per square meter
Community land	Land values obtained from the NSW Valuer General	Land value based on price per square meter
Crown Land	Land values obtained from the NSW Valuer General	Land value based on price per square meter
Bulk Earthworks	Cost approach used to approximate fair value	Gross replacement cost, Asset condition, Remaining useful life, Residual value
Land Improvements	Cost approach used to approximate fair value.	Gross replacement cost, Asset condition, Remaining useful life, Residual value
Quarry Assets	Cost approach used to approximate fair value.	Gross replacement cost, Asset condition, Remaining useful life, Residual value

continued on next page ...

Coonamble Shire Council | Page 68 of 96

E2-1 Fair value measurement (continued)

A reconciliation of the movements in recurring fair value measurements allocated to Level 3 of the hierarchy is provided below:

	Water supply network		Sewerage network P		Plant and equipment		Operational / Crown Land	
	2024	2023	2024	2023	2024	2023	2024	2023
	\$ '000	\$ '000	\$ '000	\$ '000	\$ '000	\$ '000	\$ '000	\$ '000
Opening balance	19,067	17,468	17,802	17,306	4,831	4,356	3,148	2,498
Total gains or losses for the period			·				-	
Other movements								
Purchases (GBV)	976	587	214	158	5,995	1,796	362	29
Disposals (WDV)	-	_	_	_	(268)	(248)	-	-
Depreciation and impairment	(462)	(421)	(400)	(370)	(1,392)	(1,072)	-	-
Revaluation increment to			. ,	()				
ARR	90	1,433	817	707	674	_	68	621
Rounding & other movement	-	_	-	1	-	(1)	-	-
Closing balance	19,671	19,067	18,433	17,802	9,840	4,831	3,578	3,148

	Community	/ Crown	Land imp	prove-			Buildii non	0
	Lan		ments		Bulk earth	works	specialised	
	2024	2023	2024	2023	2024	2023	2024	2023
	\$ '000	\$ '000	\$ '000	\$ '000	\$ '000	\$ '000	\$ '000	\$ '000
Opening balance	1,923	1,493	907	854	9,269	8,503	3,549	2,999
Total gains or losses for the period								
Other movements								
Transfers from/(to) another								
asset class	-	_	-	_	-	_	(566)	50
Purchases (GBV)	_	_	130	72	-	_	339	97
Depreciation and impairment	_	_	(21)	(19)	_	_	(86)	(86)
Revaluation increment to			()	()			()	()
ARR	-	430	-	-	-	765	(297)	489
Rounding & other movement		-	-	-	-	1	-	-
Closing balance	1,923	1,923	1,016	907	9,269	9,269	2,939	3,549

continued on next page ...

Coonamble Shire Council | Page 69 of 96

E2-1 Fair value measurement (continued)

	Building sp	Building specialised		Other structures		Roads infrastructure		Stormwater drainage	
	2024	2023	2024	2023	2024	2023	2024	2023	
	\$ '000	\$ '000	\$ '000	\$ '000	\$ '000	\$ '000	\$ '000	\$ '000	
Opening balance	21,739	20,752	18,898	15,510	225,158	211,727	8,056	7,395	
Total gains or losses for the period	-		·				-		
Other movements									
Transfers from/(to) another									
asset class	610	(50)	-	_	-	-	-	-	
Purchases (GBV)	1,637	280	1,182	639	9,144	2,801	35	41	
Depreciation and impairment	(592)	(504)	(552)	(460)	(3,859)	(3,615)	(180)	(160)	
Revaluation increment to	(<i>'</i>	()	()				· · · ·	()	
ARR	256	1,260	528	3,208	61,951	14,246	(130)	781	
Rounding & other movement	-	1	_	1	-	(1)	_	(1)	
Closing balance	23,650	21,739	20.056	18.898	292.394	225.158	7.781	8.056	

	Quarry assets		Total	
	2024	2023	2024	2023
	\$ '000	\$ '000	\$ '000	\$ '000
Opening balance	549	_	334,896	310,861
Transfers from/(to) another asset class	-	_	44	_
Purchases (GBV)	-	_	20,014	6,500
Disposals (WDV)	-	_	(268)	(248)
Depreciation and impairment	(39)	_	(7,583)	(6,707)
Revaluation increment to ARR	-	_	63,957	23,940
Rounding & other movement	200	549	200	550
Closing balance	710	549	411,260	334,896

Information relating to the transfers into and out of the level 3 fair valuation hierarchy includes:

Following the desktop revaluation of Council Buildings and other structures as at 30/6/2019 by external consultants a number of buildings, 8 in total, were valued based on observable market evidence (level 2). Level 2 input was adjusted in line with the basis of valuation.

Highest and best use

All of Council's non-financial assets are considered as being utilised for their highest and best use.

Coonamble Shire Council | Page 70 of 96

E3-1 Contingencies

The following assets and liabilities do not qualify for recognition in the Statement of Financial Position, but their knowledge and disclosure is considered relevant to the users of Council's financial report.

LIABILITIES NOT RECOGNISED

1. Guarantees

(i) Defined benefit superannuation contribution plans

Council is party to an Industry Defined Benefit Plan under the Local Government Superannuation Scheme, named The Local Government Superannuation Scheme – Pool B (the Scheme) which is a defined benefit plan that has been deemed to be a 'multi-employer fund' for purposes of AASB119 Employee Benefits for the following reasons:

- Assets are not segregated within the sub-group according to the employees of each sponsoring employer.

- The contribution rates have been the same for all sponsoring employers. That is, contribution rates have not varied for each sponsoring employer according to the experience relating to the employees of that sponsoring employer.

- Benefits for employees of all sponsoring employers are determined according to the same formulae and without regard to the sponsoring employer.

- The same actuarial assumptions are currently used in respect of the employees of each sponsoring employer.

Given the factors above, each sponsoring employer is exposed to the actuarial risks associated with current and former employees of other sponsoring employers, and hence shares in the associated gains and losses (to the extent that they are not borne by members).

Description of the funding arrangements.

Pooled Employers are required to pay future service employer contributions and past service employer contributions to the Fund.

The future service employer contributions were determined using the new entrant rate method under which a contribution rate sufficient to fund the total benefits over the working life-time of a typical new entrant is calculated. The current future service employer contribution rates are:

Division B	1.9 times member contributions for non-180 Point Members; Nil for 180 Point Members*
Division C	2.5% salaries
Division D	1.64 times member contributions

* For 180 Point Members, Employers are required to contribute 8.5% of salaries for the year ending 30 June 2024 (increasing to 9.0% in line with the increase in Superannuation Guarantee) to these members' accumulation accounts, which are paid in addition to members' defined benefits.

The past service contribution for each Pooled Employer is a share of the total past service contributions of \$20.0 million per annum for 1 January 2022 to 31 December 2024, apportioned according to each employer's share of the accrued liabilities as at 30 June 2024. These past service contributions are used to maintain the adequacy of the funding position for the accrued liabilities.

The adequacy of contributions is assessed at each triennial actuarial investigation and monitored annually between triennials.

Description of the extent to which Council can be liable to the plan for other Council's obligations under the terms and conditions of the multi-employer plan

As stated above, each sponsoring employer (Council) is exposed to the actuarial risks associated with current and former employees of other sponsoring employers and hence shares in the associated gains and losses.

However, there is no relief under the Fund's trust deed for employers to walk away from their defined benefit obligations. Under limited circumstances, an employer may withdraw from the plan when there are no active members, on full payment of outstanding additional contributions. There is no provision for allocation of any surplus which may be present at the date of withdrawal of the Council.

There are no specific provisions under the Fund's trust deed dealing with deficits or surplus on wind-up.

continued on next page ...

Coonamble Shire Council | Page 71 of 96

E3-1 Contingencies (continued)

The amount of Council employer contributions to the defined benefit section of the Local Government Superannuation Scheme and recognised as an expense for the year ending 30 June 2024 was \$75,597.62. The last formal valuation of the Scheme was performed by the Fund Actuary, Richard Boyfield FIAA as at 30 June 2023.

The amount of additional contributions included in the total employer contribution advised above is \$18,676.18. Council's expected contribution to the plan for the next annual reporting period is \$55,983.34.

The estimated employer reserves financial position for the Pooled Employers at 30 June 2024 is:

Employer reserves only *	\$millions	Asset Coverage
Assets	2,237.5	
Past Service Liabilities	2,141.9	104.5%
Vested Benefits	2,159.8	103.6%

* excluding member accounts and reserves in both assets and liabilities.

The share of any funding surplus or deficit that is broadly attributed to Council is estimated to be in the order of 0.19% as at 30 June 2024.

Council's share of that deficiency cannot be accurately calculated as the Scheme is a mutual arrangement where assets and liabilities are pooled together for all member councils. For this reason, no liability for the deficiency has been recognised in Council's accounts. Council has a possible obligation that may arise should the Scheme require immediate payment to correct the deficiency.

The key economic long term assumptions used to calculate the present value of accrued benefits are:

Investment return	6.0% per annum
Salary inflation *	3.5% per annum
Increase in CPI	3.5% for FY23/24
	2.5% per annum thereafter

* Plus promotional increases

The contribution requirements may vary from the current rates if the overall sub-group experience is not in line with the actuarial assumptions in determining the funding program; however, any adjustment to the funding program would be the same for all sponsoring employers in the Pooled Employers group.

(ii) Statewide Limited

Council is a member of Statewide Mutual, a mutual pool scheme providing liability insurance to local government.

Membership includes the potential to share in either the net assets or liabilities of the fund depending on its past performance. Council's share of the net assets or liabilities reflects Council's contributions to the pool and the result of insurance claims within each of the fund years.

The future realisation and finalisation of claims incurred but not reported to 30 June this year may result in future liabilities or benefits as a result of past events that Council will be required to fund or share in respectively.

(iii) StateCover Limited

Council is a member of StateCover Mutual Limited and holds a partly paid share in the entity.

StateCover is a company providing workers compensation insurance cover to the NSW local government industry and specifically Council.

Council has a contingent liability to contribute further equity in the event of the erosion of the company's capital base as a result of the company's past performance and/or claims experience or as a result of any increased prudential requirements from APRA.

These future equity contributions would be required to maintain the company's minimum level of net assets in accordance with its licence requirements.

(iv) Other guarantees

Council has provided no other guarantees other than those listed above.

continued on next page ...

Coonamble Shire Council | Page 72 of 96

E3-1 Contingencies (continued)

2. Other liabilities

(i) Third party claims

The Council is involved from time to time in various claims incidental to the ordinary course of business including claims for damages relating to its services.

Council believes that it is appropriately covered for all claims through its insurance coverage and does not expect any material liabilities to eventuate.

(ii) Garbage Depot Reinstatement

Garbage is disposed of in pits at the Coonamble Depot. When a new pit is required the old pit is reinstated at the same time as the digging of the new pit. As a result reinstatement costs are expensed each year. Should current practices change, it will be necessary to consider the need to establish a Garbage Depot Remediation provision.

(iii) Gravel Pits Reinstatement

Council's practice with regard to remediation of road reserve and private property gravel pits to construct water storage for future road maintenance or a farm dam in return for the use of material where feasible. If this is not feasible for whatever reason then the pit is scarified and seeded upon completion of works undertaken and expensed accordingly, therefor future remediation costs are zero.

ASSETS NOT RECOGNISED

(i) Infringement notices/fines

Fines and penalty income, the result of Council issuing infringement notices is followed up and collected by the Infringement Processing Bureau.

Council's revenue recognition policy for such income is to account for it as revenue on receipt.

Accordingly, at year end, there is a potential asset due to Council representing issued but unpaid infringement notices.

Due to the limited information available on the status, value and duration of outstanding notices, Council is unable to determine the value of outstanding income.

F People and relationships

- F1 Related party disclosures
- F1-1 Key management personnel (KMP)

Key management personnel (KMP) of the council are those persons having the authority and responsibility for planning, directing and controlling the activities of the council, directly or indirectly.

The aggregate amount of KMP compensation included in the Income Statement is:

	2024	2023
	\$ '000	\$ '000
	+ ••••	
Compensation:		
Short-term benefits	783	580
Post-employment benefits	74	59
Other long-term benefits	27	35
Termination benefits	-	13
Total	884	687

continued on next page ...

Coonamble Shire Council | Page 74 of 96

F1-1 Key management personnel (KMP) (continued)

Other transactions with KMP and their related parties

Council has determined that transactions at arm's length between KMP and Council as part of Council delivering a public service objective (e.g. access to library or Council swimming pool by KMP) will not be disclosed.

Nature of the transaction	Ref	Transactions during the year \$ '000	Outstanding balances including commitments \$'000	Terms and conditions	Impairment provision on outstanding balances \$ '000	Impairment expense \$ '000
2024						
Provision of Contract Services	3	203	-		-	_
Provision of Information Technology Equipment	4	42	-		-	_
Provision of long-term accommodation	5	14	-		-	-
2023						
Quarry Sales	1	11	-		-	_
Provision of short-term accommodation	2	31	-		-	_
Provision of Contract Services	3	12	-		-	_
Provision of Information Technology Equipment	4	32	_		_	_

1 Council supplies various materials from its Quarry operations to the public. A KMP is an owner operator of a business that purchases product from the Quarry. All product is sold as per Council's adopted fees and charges

- 2 During the 2022/23 Financial year, Council was required to source short term accommodation as part of its operations . In accordance with Council's procurement policy quotations were sought and quotations received with the works awarded in accordance with normal commercial terms. A KMP is an owner of one of the businesses that provided Council with accommodation.
- 3 As per Council's Operational Budget and Plan, Council was required to engage contractors to provide various contract services for Council throughout the year. In accordance with Council's adopted procurement policy quotations were sought and received with the works awarded in accordance with normal commercial terms. Of these contractors awarded works one (1) was controlled by either a KMP or a close relative of a KMP.
- 4 As per Council's Operational Budget and Plan, Council was required to procure quantities of I.T equipment from various suppliers throughout the year. In accordance with Council's adopted procurement policy quotations were sought and received with the works awarded in accordance with normal commercial terms. Of these suppliers awarded Council orders, one (1) was controlled by a close relative of a KMP.
- 5 During the 2023/2024 Operational year, due to a shortfall in Council provided accommodation, Council was required to source additional housing to accommodate Council staff. A KMP is the owner of one the premises rented by Council.

Coonamble Shire Council | Page 75 of 96

F1-2 Councillor and Mayoral fees and associated expenses

	2024	2023
	\$ '000	\$ '000
The aggregate amount of Councillor and Mayoral fees and associated expenses included in materials and services expenses in the Income Statement are:		
Mayoral fee	23	22
Councillors' fees	88	104
Other Councillors' expenses (including Mayor)	84	73
Total	195	199

Coonamble Shire Council | Page 76 of 96

F1-3 Other related parties

	Ref	Transactions during the year \$ '000	Outstanding balances including commitments \$ '000	Terms and conditions	Impairment provision on outstanding balances \$ '000	Impairment expense \$ '000
2024						
Library Services 2023	1	14	-	Membership of Library Co-op	-	-
Library Services	1	13	-	Membership of Library Co-op	-	_

1 Council is a member of a Joint venture being the North Western Library Co-operative with three other Councils, each council contributes and equal amount to the joint venture each year for the operation of the service which is to purchase books and e-resources for the benefit of the residents and ratepayers in the four local government areas.

Coonamble Shire Council | Page 77 of 96

F2 Other relationships

F2-1 Audit fees

	2024 \$ '000	2023 \$ '000
During the year, the following fees were incurred for services provided by the auditor of Council, related practices and non-related audit firms		
Auditors of the Council - NSW Auditor-General:		
(i) Audit services		
Audit of financial statements	101	73

Coonamble Shire Council | Page 78 of 96

G Other matters

G1-1 Statement of Cash Flows information

Reconciliation of Operating Result

	2024	2023
	\$ '000	\$ '000
Net operating result from Income Statement	11,089	7,684
Add / (less) non-cash items:	·	
Depreciation and amortisation	7,669	6,760
(Gain) / loss on disposal of assets	(835)	(133)
Share of net (profits)/losses of associates/joint ventures using the equity method	(14)	(13)
Movements in operating assets and liabilities and other cash items:		
(Increase) / decrease of receivables	(3,017)	(4,600)
(Increase) / decrease of inventories	(326)	(588)
(Increase) / decrease of other current assets	(134)	(99)
Increase / (decrease) in payables	10	304
Increase / (decrease) in other accrued expenses payable	114	113
Increase / (decrease) in other liabilities	(35)	94
Increase / (decrease) in contract liabilities	323	4,697
Increase / (decrease) in employee benefit provision	425	(206)
Net cash flows from operating activities	15,269	14,013

Coonamble Shire Council | Page 79 of 96

G2-1 Commitments

Capital commitments (exclusive of GST)

	2024 \$ '000	2023 \$ '000
Capital expenditure committed for at the reporting date but not recognised in the financial statements as liabilities:		
Property, plant and equipment		
Buildings	2,453	1,339
Plant and equipment	50	3,929
Water Infrastructure	178	80
Sewer Infrastructure	583	210
Other Structures	1,115	1,237
Road infrastructure	10,086	7,867
Total commitments	14,465	14,662
These expenditures are payable as follows:		
Within the next year	10,614	14,662
Later than one year and not later than 5 years	3,851	_
Total payable	14,465	14,662
Sources for funding of capital commitments:		
Unrestricted general funds	380	72
Future grants and contributions	4,245	2,593
Unexpended grants	8,282	6,960
Externally restricted reserves	881	290
Internally restricted reserves	477	4,310
Unexpended loans	200	437
Total sources of funding	14,465	14,662

Details of capital commitments

The capital commitments relate primarily to the completion of the following grant funded programslisted below, coupled with the completion of planned upgrades to Council's water and sewer infrastructure.

• Regional Emergency Road Repair Fund.

- Regional and Local Roads Repair Program.
- Local Roads and Community Infrastructure Program.
- Roads of Strategic Importance Program.
- Stronger Country Communities Fund Program.

Coonamble Shire Council | Page 80 of 96

G3-1 Events occurring after the reporting date

There are no other known events after the reporting period which would give rise to a material impact on the reported results or financial position.

Coonamble Shire Council | Page 81 of 96

G4 Statement of performance measures

G4-1 Statement of performance measures - consolidated results

	Amounts	ounts Indicator		ators	Benchmark	
\$ '000	2024	2024	2023	2022		
1. Operating performance ratio						
Total continuing operating revenue excluding capital grants and contributions less operating expenses ^{1, 2}	1,336	4.27%	13.80%	13.33%	> 0.00%	
Total continuing operating revenue excluding capital grants and contributions ¹	31,256					
2. Own source operating revenue ratio						
Total continuing operating revenue excluding all grants and contributions ¹ Total continuing operating revenue ¹	<u> </u>	44.32%	50.60%	52.20%	> 60.00%	
3. Unrestricted current ratio						
Current assets less all external restrictions	25,265	5.37x	6.21x	7.09x	> 1.50x	
Current liabilities less specific purpose liabilities	4,709	0.01X	0.217	1.00X	F 1.00X	
4. Debt service cover ratio						
Operating result before capital excluding interest and depreciation/impairment/amortisation ¹ Principal repayments (Statement of Cash Flows) plus borrowing costs (Income Statement)	<u> </u>	82.84x	102.63x	112.93x	> 2.00x	
5. Rates and annual charges outstanding						
percentage Rates and annual charges outstanding	1,012					
Rates and annual charges collectable	8,479	11.94%	9.89%	9.97%	< 10.00%	
6. Cash expense cover ratio						
Current year's cash and cash equivalents plus all term deposits	29,463	13.76	20.01	24.21	> 3.00	
Monthly payments from cash flow of operating and financing activities	2,141	months	months	months	months	

(1) Excludes fair value increments on investment properties, reversal of revaluation decrements, reversal of impairment losses on receivables, net gain on sale of assets and net share of interests in joint ventures and associates using the equity method and includes pensioner rate subsidies

⁽²⁾ Excludes impairment/revaluation decrements of IPPE, fair value decrements on investment properties, net loss on disposal of assets and net loss on share of interests in joint ventures and associates using the equity method

Coonamble Shire Council | Page 82 of 96

G4-2 Statement of performance measures by fund

	General In	dicators ³	Water In	dicators	Sewer In	dicators	Benchmark
\$ '000	2024	2023	2024	2023	2024	2023	
1. Operating performance ratio							
Total continuing operating revenue excluding capital grants and contributions less operating expenses ^{1.2}	2.03%	13.71%	25.23%	8.24%	14.83%	26.54%	> 0.00%
Total continuing operating revenue excluding capital grants and contributions ¹							
2. Own source operating revenue ratio							
Total continuing operating revenue excluding capital grants and contributions ¹	- 38.92%	45.76%	95.38%	97.15%	99.52%	95.61%	> 60.00%
Total continuing operating revenue 1	50.5276	40.7070	55.56 /6	57.1070	33.3270	00.0170	- 00.0070
3. Unrestricted current ratio							
Current assets less all external restrictions	– 5.37x	6.21x	23.59x	13.09x	77.77x	112.04x	> 1.50x
Current liabilities less specific purpose liabilities	0.07X	0.217	20.000	10.000		112.047	F 1.00X
4. Debt service cover ratio							
Operating result before capital excluding interest and							
depreciation/impairment/amortisation ¹ Principal repayments (Statement of Cash Flows) plus borrowing costs (Income	- 67.83x	91.04x	00	∞	00	00	> 2.00x
Statement)							
5. Rates and annual charges outstanding percentage							
Rates and annual charges outstanding	0.40%	= 0004	45 400/	15 0000	05.00%	10.110	10.000
Rates and annual charges collectable	- 9.42%	7.29%	15.19%	15.69%	25.00%	19.41%	< 10.00%
6. Cash expense cover ratio							
Current year's cash and cash equivalents plus all term deposits	10.43	16.68	37.62	60.09	74.01	80.18	> 3.00
Monthly payments from cash flow of operating and financing activities	months	months	months	months	months	months	months
(1) (2) Defer to Notes at Note C4.1 above							

(1) - (2) Refer to Notes at Note G4-1 above.

(3) General fund refers to all of Council's activites except for its water and sewer activities which are listed separately.

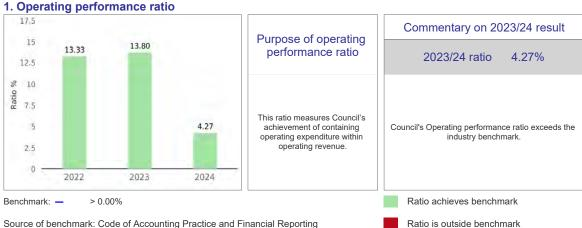
Coonamble Shire Council | Page 83 of 96

End of the audited financial statements

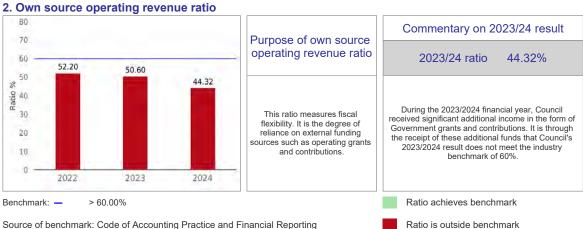
Coonamble Shire Council | Page 84 of 96

Н Additional Council disclosures (unaudited)

Statement of performance measures - consolidated results (graphs) H1-1



Source of benchmark: Code of Accounting Practice and Financial Reporting



Source of benchmark: Code of Accounting Practice and Financial Reporting

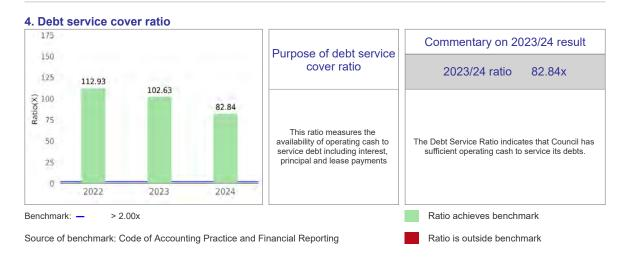


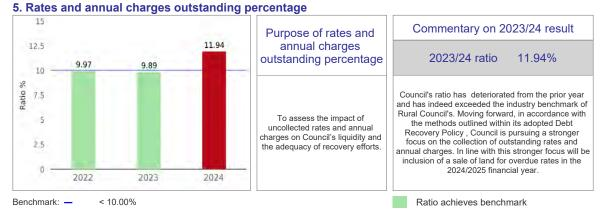
3. Unrestricted current ratio

continued on next page ...

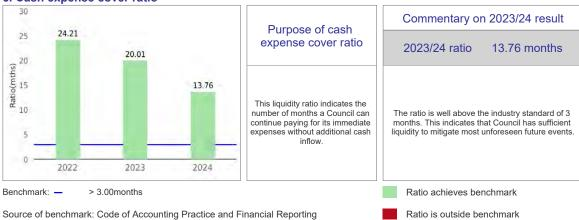
Coonamble Shire Council | Page 85 of 96

H1-1 Statement of performance measures – consolidated results (graphs) (continued)





Source of benchmark: Code of Accounting Practice and Financial Reporting



6. Cash expense cover ratio

Coonamble Shire Council | Page 86 of 96

Ratio is outside benchmark

H1-2 Council information and contact details

Principal place of business: 80 Castlereagh Street Coonamble NSW 2829

Contact details

Mailing Address: PO Box 249 Coonamble NSW 2829

Telephone: 02 68271900 **Facsimile:** 02 68221626

Officers

Paul Gallagher General Manager

Bruce Quarmby Responsible Accounting Officer

Auditors Auditor General of NSW

Other information

ABN: 19 499 848 443

Opening hours: 8:30am - 5:00pm Monday to Friday

Internet: www.coonambleshire.nsw.gov.au Email: council@coonambleshire.nsw.gov.au

Elected members

Cr. Tim Horan Mayor

Councillors Cr. Adam Cohen (Deputy Mayor) Cr. Pat Cullen Cr. Barbara Deans

- Cr. Bill Fisher (Deputy Mayor)
- Cr. Terry Lees
- Cr. Brian Sommerville

Coonamble Shire Council | Page 87 of 96

OFFICIAL



INDEPENDENT AUDITOR'S REPORT

Report on the general purpose financial statements

Coonamble Shire Council

To the Councillors of Coonamble Shire Council

Opinion

I have audited the accompanying financial statements of Coonamble Shire Council (the Council), which comprise the Statement by Councillors and Management, the Income Statement and Statement of Comprehensive Income for the year ended 30 June 2024, the Statement of Financial Position as at 30 June 2024, the Statement of Changes in Equity and Statement of Cash Flows for the year then ended, and notes to the financial statements, including material accounting policy information and other explanatory information.

In my opinion:

- the Council's accounting records have been kept in accordance with the requirements of the *Local Government Act 1993*, Chapter 13, Part 3, Division 2 (the Division)
- the financial statements:
 - have been prepared, in all material respects, in accordance with the requirements of this Division
 - are consistent with the Council's accounting records
 - present fairly, in all material respects, the financial position of the Council as at 30 June 2024, and of its financial performance and its cash flows for the year then ended in accordance with Australian Accounting Standards
- all information relevant to the conduct of the audit has been obtained
- no material deficiencies in the accounting records or financial statements have come to light during the audit.

My opinion should be read in conjunction with the rest of this report.

Basis for Opinion

I conducted my audit in accordance with Australian Auditing Standards. My responsibilities under the standards are described in the 'Auditor's Responsibilities for the Audit of the Financial Statements' section of my report.

I am independent of the Council in accordance with the requirements of the:

- Australian Auditing Standards
- Accounting Professional and Ethical Standards Board's APES 110 'Code of Ethics for Professional Accountants (including Independence Standards)' (APES 110).

Level 19, Darling Park Tower 2, 201 Sussex Street, Sydney NSW 2000 GPO Box 12, Sydney NSW 2001 | t 02 9275 7101 | mail@audit.nsw.gov.au | audit.nsw.gov.au

OFFICIAL

Coonamble Shire Council | Page 88 of 96

OFFICIAL

Parliament promotes independence by ensuring the Auditor-General and the Audit Office of New South Wales are not compromised in their roles by:

- providing that only Parliament, and not the executive government, can remove an Auditor-General
- mandating the Auditor-General as auditor of councils
- precluding the Auditor-General from providing non-audit services.

I have fulfilled my other ethical responsibilities in accordance with APES 110.

I believe the audit evidence I have obtained is sufficient and appropriate to provide a basis for my audit opinion.

Other Information

The Council's annual report for the year ended 30 June 2024 includes other information in addition to the financial statements and my Independent Auditor's Report thereon. The Councillors are responsible for the other information. At the date of this Independent Auditor's Report, the other information I have received comprise the special purpose financial statements and Special Schedules (the Schedules).

My opinion on the financial statements does not cover the other information. Accordingly, I do not express any form of assurance conclusion on the other information. However, as required by the *Local Government Act 1993*, I have separately expressed an opinion on the special purpose financial statements and Special Schedule - Permissible income for general rates.

In connection with my audit of the financial statements, my responsibility is to read the other information and, in doing so, consider whether the other information is materially inconsistent with the financial statements or my knowledge obtained in the audit, or otherwise appears to be materially misstated.

If, based on the work I have performed, I conclude there is a material misstatement of the other information, I must report that fact.

I have nothing to report in this regard.

The Councillors' Responsibilities for the Financial Statements

The Councillors are responsible for the preparation and fair presentation of the financial statements in accordance with Australian Accounting Standards and the *Local Government Act 1993* and for such internal control as the Councillors determine is necessary to enable the preparation and fair presentation of the financial statements that are free from material misstatement, whether due to fraud or error.

In preparing the financial statements, the Councillors are responsible for assessing the Council's ability to continue as a going concern, disclosing, as applicable, matters related to going concern and using the going concern basis of accounting.

Auditor's Responsibilities for the Audit of the Financial Statements

My objectives are to:

- obtain reasonable assurance about whether the financial statements as a whole are free from material misstatement, whether due to fraud or error
- issue an Independent Auditor's Report including my opinion.

Reasonable assurance is a high level of assurance, but does not guarantee an audit conducted in accordance with Australian Auditing Standards will always detect material misstatements. Misstatements can arise from fraud or error. Misstatements are considered material if, individually or in aggregate, they could reasonably be expected to influence the economic decisions users take based on the financial statements.

OFFICIAL

Coonamble Shire Council | Page 89 of 96

OFFICIAL

A description of my responsibilities for the audit of the financial statements is located at the Auditing and Assurance Standards Board website at: www.auasb.gov.au/auditors responsibilities/ar4.pdf. The description forms part of my auditor's report.

The scope of my audit does not include, nor provide assurance:

- that the Council carried out its activities effectively, efficiently and economically
- on the Original Budget information included in the Income Statement, Statement of Cash Flows, and Note B5-1 'Material budget variations
- on the Special Schedules. A separate opinion has been provided on Special Schedule Permissible income for general rates
- about the security and controls over the electronic publication of the audited financial statements on any website where they may be presented
- about any other information which may have been hyperlinked to/from the financial statements.

Hong Wee Soh Delegate of the Auditor-General for New South Wales

31 October 2024 SYDNEY

OFFICIAL

Coonamble Shire Council | Page 90 of 96



Cr Daniel Keady Mayor Coonamble Shire Council PO BOX 249 COONAMBLE NSW 2829

Contact: Hong Wee Soh Phone no: 02 9275 7397 R008-2124742775-8826 Our ref:

31 October 2024

Dear Mayor

Report on the Conduct of the Audit

for the year ended 30 June 2024

Coonamble Shire Council

I have audited the general purpose financial statements (GPFS) of the Coonamble Shire Council (the Council) for the year ended 30 June 2024 as required by section 415 of the Local Government Act 1993 (the Act).

I expressed an unmodified opinion on the Council's GPFS.

This Report on the Conduct of the Audit (the Report) for the Council for the year ended 30 June 2024 is issued in accordance with section 417 of the Act. This Report should be read in conjunction with my audit opinion on the GPFS issued under section 417(2) of the Act.

INCOME STATEMENT

Operating result

	2024	2023	Variance
	\$m	\$m	%
Rates and annual charges revenue	7.5	7.1	5.6
Grants and contributions revenue	22.4	17.0	31.8
Operating result from continuing operations	11.1	7.7	44.2
Net operating result before capital grants and contributions	2.2	4.4	50.0

Level 19, Darling Park Tower 2, 201 Sussex Street, Sydney NSW 2000 GPO Box 12, Sydney NSW 2001 | 1 02 9275 7101 | mail@audit.nsw.gov.au | audit.nsw.gov.au

Coonamble Shire Council | Page 91 of 96

Rates and annual charges revenue (\$7.5 million) increased by \$0.4 million (5.6 per cent) in 2023–2024.

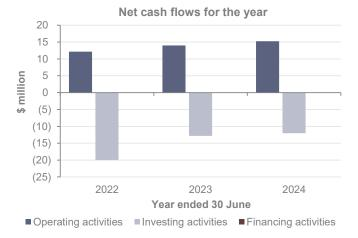
Grants and contributions revenue (\$22.4 million) increased by \$5.4 million (31.8 per cent) in 2024–2025. This was mainly due to an increase of \$5.7 million in the recognition of income for grant funded capital projects.

Council's operating result from continuing operations (\$11.1 million including the effect of depreciation and amortisation expense of \$7.7 million) was \$3.4 million higher than the 2022–23 result. This was mainly due to increased revenue from capital grants.

The net operating result before capital grants and contributions (\$2.2 million) was \$2.2 million lower than the 2022–23 result, which was mainly due to receiving 85 per cent of the financial assistance grants for 2024-25 in advance compared to 100 per cent in 2022-23.

STATEMENT OF CASH FLOWS

 The Statement of Cash Flows illustrates the movement of cash and cash equivalents during the year. Total cash increased by \$3.2 million to \$9.7 million at the end of the year.



FINANCIAL POSITION

Cash and investments

Cash and investments	2024	2023	Commentary
	\$m	\$m	
Total cash, cash equivalents and investments	29.5	37.8	Externally restricted balances comprise mainly of specific purpose unexpended grants – general fund, and water and sewerage funds.
Restricted cash and investments:			Internal allocations are determined by council policies
External restrictions	19.8	18.7	or decisions, which are subject to change.
Internal allocations	9.2	19.0	

PERFORMANCE

Performance measures

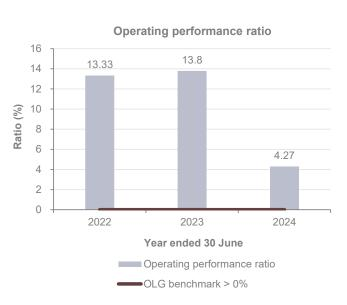
The following section provides an overview of the Council's performance against the performance measures and performance benchmarks set by the Office of Local Government (OLG) within the Department of Planning, Housing and Infrastructure.

2

Coonamble Shire Council | Page 92 of 96

Operating performance ratio

The Council met the OLG benchmark for the current reporting period. The 'operating performance ratio' measures how well council contained operating expenditure within operating revenue (excluding capital grants and contributions, fair value adjustments, and reversal of revaluation decrements). The benchmark set by OLG is greater than zero per cent.




Own source operating revenue ratio

The Council did not meet the OLG benchmark for the current reporting period.

The 'own source operating revenue ratio' measures council's fiscal flexibility and the degree to which it relies on external funding sources such as operating grants and contributions. The benchmark set by OLG is greater than 60 per cent.

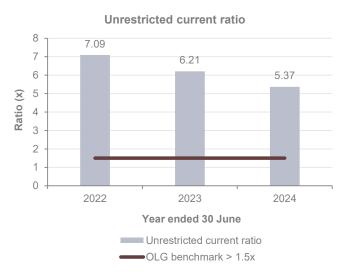
Own source operating revenue ratio



Own source operating revenue ratio
 OLG benchmark > 60%

Unrestricted current ratio


The Council met the OLG benchmark for the current reporting period. The 'unrestricted current ratio' is specific to local government and represents council's ability to meet its short-term obligations as they fall due. The benchmark set by OLG is greater than 1.5 times.



Debt service cover ratio

The Council met the OLG benchmark for the current reporting period.

The 'debt service cover ratio' measures the operating cash to service debt including interest, principal and lease payments. The benchmark set by OLG is greater than two times.




Coonamble Shire Council | Page 94 of 96

Rates and annual charges outstanding percentage

The Council did not meet the OLG benchmark for the current reporting period.

The 'rates and annual charges outstanding percentage' assesses the impact of uncollected rates and annual charges on council's liquidity and the adequacy of debt recovery efforts. The benchmark set by OLG is less than 10 per cent for regional councils.




OLG benchmark < 10%

Cash expense cover ratio

The Council met the OLG benchmark for the current reporting period.

This liquidity ratio indicates the number of months the council can continue paying for its immediate expenses without additional cash inflow. The benchmark set by OLG is greater than three months.



Infrastructure, property, plant and equipment renewals

- Council's asset renewal additions for the year were \$16.8 million compared to \$7.3 million for the prior year.
- The level of asset renewals during the year represented 220 per cent of the total depreciation expense (\$7.7 million) for the year.

Legislative compliance

My audit procedures did not identify any instances of non-compliance with the financial reporting requirements in Chapter 13, Part 3, Division 2 of the LG Act and the associated regulation or a material deficiency in the Council's accounting records or financial statements. The Council's:

- accounting records were maintained in a manner and form to allow the GPFS to be prepared and effectively audited
- staff provided all accounting records and information relevant to the audit.

5

Coonamble Shire Council | Page 95 of 96

The Council's:

- accounting records were maintained in a manner and form that facilitated the preparation and the effective audit of the GPFS
- staff provided all accounting records and information relevant to the audit.

Hong Wee Soh Associate Director, Financial Audit

Delegate of the Auditor-General for New South Wales

Coonamble Shire Council | Page 96 of 96

Coonamble Shire Council

SPECIAL PURPOSE FINANCIAL STATEMENTS for the year ended 30 June 2024



Coonamble Shire Council

Special Purpose Financial Statements for the year ended 30 June 2024

Contents	Page
Statement by Councillors and Management	3
Special Purpose Financial Statements:	
Income Statement of water supply business activity Income Statement of sewerage business activity Income Statement of Quarry	4 5 6
Statement of Financial Position of water supply business activity Statement of Financial Position of sewerage business activity Statement of Financial Position of Quarry	7 8 9
Note – Material accounting policy information	10
Auditor's Report on Special Purpose Financial Statements	13

Background

- i. These Special Purpose Financial Statements have been prepared for the use by both Council and the Office of Local Government in fulfilling their requirements under National Competition Policy.
- ii. The principle of competitive neutrality is based on the concept of a 'level playing field' between persons/entities competing in a market place, particularly between private and public sector competitors.

Essentially, the principle is that government businesses, whether Commonwealth, state or local, should operate without net competitive advantages over other businesses as a result of their public ownership.

iii. For Council, the principle of competitive neutrality and public reporting applies only to declared business activities.

These include (a) those activities classified by the Australian Bureau of Statistics as business activities being water supply, sewerage services, abattoirs, gas production and reticulation, and (b) those activities with a turnover of more than \$2 million that Council has formally declared as a business activity (defined as Category 1 activities).

iv. In preparing these financial statements for Council's self-classified Category 1 businesses and ABS-defined activities, councils must (a) adopt a corporatisation model and (b) apply full cost attribution including tax-equivalent regime payments and debt guarantee fees (where the business benefits from Council's borrowing position by comparison with commercial rates).

Coonamble Shire Council | Page 2 of 15

Coonamble Shire Council | Special Purpose Financial Statements 2024

Coonamble Shire Council

Special Purpose Financial Statements for the year ended 30 June 2024

Statement by Councillors and Management

Statement by Councillors and Management made pursuant to the Local Government Code of Accounting Practice and Financial Reporting

The attached special purpose financial statements have been prepared in accordance with:

- NSW Government Policy Statement, Application of National Competition Policy to Local Government
- Division of Local Government Guidelines, Pricing and Costing for Council Businesses: A Guide to Competitive Neutrality
- The Local Government Code of Accounting Practice and Financial Reporting
- Sections 3 and 4 of the NSW Department of Climate Change, Energy, the Environment and Water's (DCCEEW)
 Regulatory and assurance framework for local water utilities, July 2022

To the best of our knowledge and belief, these statements:

- · present fairly the operating result and financial position for each of Council's declared business activities for the year,
- · accord with Council's accounting and other records; and
- present overhead reallocation charges to the water and sewerage businesses as fair and reasonable.

We are not aware of any matter that would render these statements false or misleading in any way.

Signed in accordance with a resolution of Council made on 11 September 2024,

ptember 2024 Paul Gallagher

Paul Gallagher General Manager 11 September 2024

Bill Fisher Councillor 11 September 2024

Bruce Quarmay Responsible Accounting Officer 11 September 2024

Coonamble Shire Council | Page 1 of 1

Coonamble Shire Council | Page 3 of 15

Coonamble Shire Council | Income Statement of water supply business activity | for the year ended 30 June 2024

Coonamble Shire Council

Income Statement of water supply business activity for the year ended 30 June 2024

	2024 \$ '000	2023 \$ '000
	\$ 000	\$ 000
Income from continuing operations		
Access charges	920	880
User charges	933	925
Fees	3	6
Interest and investment income	233	118
Grants and contributions provided for operating purposes	50	_
Other income	81	12
Total income from continuing operations	2,220	1,941
Expenses from continuing operations		
Employee benefits and on-costs	78	38
Materials and services	1,108	1,312
Depreciation, amortisation and impairment	462	421
Water purchase charges	12	10
Total expenses from continuing operations	1,660	1,781
Surplus (deficit) from continuing operations before capital amounts	560	160
Grants and contributions provided for capital purposes	55	57
Surplus (deficit) from continuing operations after capital amounts	615	217
Surplus (deficit) from all operations before tax	615	217
Less: corporate taxation equivalent (25%) [based on result before capital]	(140)	(40)
Surplus (deficit) after tax	475	177
Plus accumulated surplus	15,030	14,813
Plus adjustments for amounts unpaid: – Corporate taxation equivalent	140	40
Closing accumulated surplus	15,645	15,030
Return on capital %	2.8%	0.8%
Subsidy from Council	287	625
Calculation of dividend payable:		
Surplus (deficit) after tax	475	177
Less: capital grants and contributions (excluding developer contributions)	(55)	(57)
Surplus for dividend calculation purposes	420	120
Potential dividend calculated from surplus	210	60

Coonamble Shire Council | Page 4 of 15

Coonamble Shire Council | Income Statement of sewerage business activity | for the year ended 30 June 2024

Coonamble Shire Council

Income Statement of sewerage business activity

for the year ended 30 June 2024

	2024 \$ '000	2023 \$ '000
Income from continuing operations		
Access charges	950	876
User charges	164	161
Fees	4	6
Interest and investment income	322	164
Other income	10	14
Total income from continuing operations	1,450	1,221
Expenses from continuing operations		
Employee benefits and on-costs	107	26
Materials and services	728	501
Depreciation, amortisation and impairment	400	370
Total expenses from continuing operations	1,235	897
Surplus (deficit) from continuing operations before capital amounts	215	324
Grants and contributions provided for capital purposes	7	56
Surplus (deficit) from continuing operations after capital amounts	222	380
Surplus (deficit) from all operations before tax	222	380
Less: corporate taxation equivalent (25%) [based on result before capital]	(54)	(81)
Surplus (deficit) after tax	168	299
Plus accumulated surplus Plus adjustments for amounts unpaid:	12,868	12,488
– Corporate taxation equivalent	54	81
Closing accumulated surplus	13,090	12,868
Return on capital %	1.1%	1.8%
Subsidy from Council	600	401
Calculation of dividend payable:		
Surplus (deficit) after tax	168	299
Less: capital grants and contributions (excluding developer contributions)	(7)	(56)
Surplus for dividend calculation purposes	161	243
Potential dividend calculated from surplus	81	122

Coonamble Shire Council | Page 5 of 15

Coonamble Shire Council | Income Statement of Quarry | for the year ended 30 June 2024

Coonamble Shire Council

Income Statement of Quarry for the year ended 30 June 2024

	2024	2023
	Category 2	Category 2
	\$ '000	\$ '000
Income from continuing operations		
User charges	4,031	3,401
Other income	355	_
Total income from continuing operations	4,386	3,401
Expenses from continuing operations		
Employee benefits and on-costs	425	355
Materials and services	3,841	2,554
Depreciation, amortisation and impairment	264	160
Total expenses from continuing operations	4,530	3,069
Surplus (deficit) from continuing operations before capital amounts	(144)	332
Surplus (deficit) from continuing operations after capital amounts	(144)	332
Surplus (deficit) from all operations before tax	(144)	332
Less: corporate taxation equivalent (25%) [based on result before capital]		(83)
Surplus (deficit) after tax	(144)	249
Plus accumulated surplus Plus adjustments for amounts unpaid:	9,297	8,965
– Corporate taxation equivalent	-	83
Closing accumulated surplus	9,153	9,297
Return on capital %	(5.2)%	19.5%
Subsidy from Council	264	_

Coonamble Shire Council | Page 6 of 15

Coonamble Shire Council | Statement of Financial Position of water supply business activity | as at 30 June 2024

Coonamble Shire Council

Statement of Financial Position of water supply business activity as at 30 June 2024

	2024	2023
	\$ '000	\$ '000
ASSETS		
Current assets		
Cash and cash equivalents	1,011	450
Investments	2,745	2,745
Receivables	679	798
Total current assets	4,435	3,993
Non-current assets		
Receivables	129	134
Infrastructure, property, plant and equipment	19,687	19,536
Total non-current assets	19,816	19,670
Total assets	24,251	23,663
LIABILITIES		
Current liabilities		
Contract liabilities	-	55
Payables	63	119
Income received in advance	125	131
Total current liabilities	188	305
Total liabilities	188	305
Net assets	24,063	23,358
EQUITY		
Accumulated surplus	15,645	15,030
Revaluation reserves	8,418	8,328
Total equity	24,063	23,358

Coonamble Shire Council | Page 7 of 15

Coonamble Shire Council | Statement of Financial Position of sewerage business activity | as at 30 June 2024

Coonamble Shire Council

Statement of Financial Position of sewerage business activity as at 30 June 2024

	2024	2023
	\$ '000	\$ '000
ASSETS		
Current assets		
Cash and cash equivalents	913	774
Investments	4,237	4,237
Receivables	372	367
Total current assets	5,522	5,378
Non-current assets		
Infrastructure, property, plant and equipment	18,956	18,037
Total non-current assets	18,956	18,037
Total assets	24,478	23,415
LIABILITIES		
Current liabilities		
Payables	71	48
Total current liabilities	71	48
Total liabilities	71	48
Net assets	24,407	23,367
EQUITY		
Accumulated surplus	13,090	12,868
Revaluation reserves	11,317	10,499
Total equity	24,407	23,367
		_0,001

Coonamble Shire Council | Page 8 of 15

Coonamble Shire Council | Statement of Financial Position of Quarry | as at 30 June 2024

Coonamble Shire Council

Statement of Financial Position of Quarry

as at 30 June 2024

	2024	2023
	Category 2	Category 2
	\$ '000	\$ '000
ASSETS		
Current assets		
Cash and cash equivalents	5,423	6,771
Inventories	1,459	1,104
Receivables	263	270
Total current assets	7,145	8,145
Non-current assets		
Infrastructure, property, plant and equipment	2,787	1,701
Total non-current assets	2,787	1,701
Total assets	9,932	9,846
LIABILITIES		
Current liabilities		
Provisions	779	549
Total current liabilities	779	549
Total liabilities	779	549
Net assets	9,153	9,297
EQUITY		
Accumulated surplus	9,153	9,297
Total equity	9,153	9,297

Coonamble Shire Council | Page 9 of 15

Coonamble Shire Council | Special Purpose Financial Statements 2024

Note - Material accounting policy information

A statement summarising the supplemental accounting policies adopted in the preparation of the special purpose financial statements (SPFS) for National Competition Policy (NCP) reporting purposes follows.

These financial statements are SPFS prepared for use by Council and the Office of Local Government. For the purposes of these statements, the Council is a non-reporting not-for-profit entity.

The figures presented in these special purpose financial statements have been prepared in accordance with the recognition and measurement criteria of relevant Australian Accounting Standards, other authoritative pronouncements of the Australian Accounting Interpretations.

The disclosures in these special purpose financial statements have been prepared in accordance with the *Local Government Act 1993* (Act), the *Local Government (General) Regulation 2021* (Regulation) and the Local Government Code of Accounting Practice and Financial Reporting.

The statements are prepared on an accruals basis. They are based on historic costs and do not take into account changing money values or, except where specifically stated, fair value of non-current assets. Certain taxes and other costs, appropriately described, have been imputed for the purposes of the National Competition Policy.

The Statement of Financial Position includes notional assets/liabilities receivable from/payable to Council's general fund. These balances reflect a notional intra-entity funding arrangement with the declared business activities.

National Competition Policy

Council has adopted the principle of 'competitive neutrality' in its business activities as part of the National Competition Policy which is being applied throughout Australia at all levels of government. The framework for its application is set out in the June 1996 NSW Government Policy statement titled 'Application of National Competition Policy to Local Government'. *The Pricing and Costing for Council Businesses – A Guide to Competitive Neutrality* issued by the Office of Local Government in July 1997 has also been adopted.

The pricing and costing guidelines outline the process for identifying and allocating costs to activities and provide a standard for disclosure requirements. These disclosures are reflected in Council's pricing and/or financial reporting systems and include taxation equivalents, Council subsidies, and returns on investments (rate of return and dividends paid).

Declared business activities

In accordance with Pricing and Costing for Council Businesses – A Guide to Competitive Neutrality, Council has declared that the following are to be considered as business activities:

Category 1

(where gross operating turnover is over \$2 million)

Council does not operate any Category 1 business activities.

Category 2

(where gross operating turnover is less than \$2 million)

a. Water Supply Service

Comprising the whole of the water supply operations and net assets servicing Coonamble Shire.

b. Sewerage Service

Comprising the whole of the sewerage reticulation and treatment operations and net assets system servicing Coonamble Shire.

c. Quarry Operations

Extraction and production of road making materials.

Taxation equivalent charges

Council is liable to pay various taxes and financial duties. Where this is the case, they are disclosed as a cost of operations just like all other costs.

However, where Council does not pay some taxes which are generally paid by private sector businesses, such as income tax, these equivalent tax payments have been applied to all Council-nominated business activities and are reflected in Special Purpose Finanncial Statements.

continued on next page ...

Coonamble Shire Council | Page 10 of 15

Coonamble Shire Council | Special Purpose Financial Statements 2024

Note - Material accounting policy information (continued)

For the purposes of disclosing comparative information relevant to the private sector equivalent, the following taxation equivalents have been applied to all Council-nominated business activities (this does not include Council's non-business activities):

Notional rate applied (%)

Corporate income tax rate - 25% (22/23 25%)

Land tax – the first \$1,075,000 of combined land values attracts **0%**. For the combined land values in excess of \$1,075,000 up to \$6,571,000 the rate is **1.6% + \$100**. For the remaining combined land value that exceeds \$6,571,000 a premium marginal rate of **2.0%** applies.

Payroll tax – 5.45% on the value of taxable salaries and wages in excess of \$1,200,000.

In accordance with the DCCEEW's regulatory and assurnace framework, a payment for the amount calculated as the annual tax equivalent charges (excluding income tax) must be paid from water supply and sewerage business activities.

The payment of taxation equivalent charges, referred to in the regulatory and assurance framework as a 'dividend for taxation equivalent', may be applied for any purpose allowed under the *Local Government Act, 1993*.

Achievement of substantial compliance to DCCEEW's regulatory and assurance framework is not a prerequisite for the payment of the tax equivalent charges, however the payment must not exceed \$3 per assessment.

Income tax

An income tax equivalent has been applied on the profits of the business activities.

Whilst income tax is not a specific cost for the purpose of pricing a good or service, it needs to be taken into account in terms of assessing the rate of return required on capital invested.

Accordingly, the return on capital invested is set at a pre-tax level - gain/(loss) from ordinary activities before capital amounts, as would be applied by a private sector competitor. That is, it should include a provision equivalent to the corporate income tax rate, currently 25% (22/23 25%).

Income tax is only applied where a gain/ (loss) from ordinary activities before capital amounts has been achieved.

Since the taxation equivalent is notional – that is, it is payable to Council as the 'owner' of business operations - it represents an internal payment and has no effect on the operations of the Council. Accordingly, there is no need for disclosure of internal charges in the SPFS.

The rate applied of 25% is/is not the equivalent company tax rate prevalent at reporting date. No adjustments have been made for variations that have occurred during the year.

Local government rates and charges

A calculation of the equivalent rates and charges for all Category 1 businesses has been applied to all assets owned, or exclusively used by the business activity.

Loan and debt guarantee fees

The debt guarantee fee is designed to ensure that Council business activities face 'true' commercial borrowing costs in line with private sector competitors. In order to calculate a debt guarantee fee, Council has determined what the differential borrowing rate would have been between the commercial rate and Council's borrowing rate for its business activities.

(i) Subsidies

Government policy requires that subsidies provided to customers, and the funding of those subsidies, must be explicitly disclosed. Subsidies occur where Council provides services on a less than cost recovery basis. This option is exercised on a range of services in order for Council to meet its community service obligations. The overall effect of subsidies is contained within the Income Statements of business activities.

(ii) Return on investments (rate of return)

The NCP policy statement requires that councils with Category 1 businesses 'would be expected to generate a return on capital funds employed that is comparable to rates of return for private businesses operating in a similar field'.

continued on next page ...

Coonamble Shire Council | Page 11 of 15

Coonamble Shire Council | Special Purpose Financial Statements 2024

Note - Material accounting policy information (continued)

Funds are subsequently available for meeting commitments or financing future investment strategies. The rate of return is disclosed for each of Council's business activities on the Income Statement.

The rate of return is calculated as follows:

Operating result before capital income + interest expense

Written down value of I,PP&E as at 30 June

As a minimum, business activities should generate a return equal to the Commonwealth 10 year bond rate which is 4.30% at 30/6/24.

(iii) Dividends

Council is not required to pay dividends to either itself (as owner of a range of businesses) or to any external entities.

Local government water supply and sewerage businesses are permitted to pay an annual dividend from its water supply or sewerage business surplus.

Each dividend must be calculated and approved in accordance with the DCCEEW's regulatory and assurnace framework and must not exceed:

- 50% of this surplus in any one year, or
- the number of water supply or sewerage assessments at 30 June 2024 multiplied by \$30 (less the payment for tax equivalent charges, not exceeding \$3 per assessment).

In accordance with the DCCEEW's regulatory and assurance framework a Dividend Payment form, Statement of Compliance, Unqualified Independent Financial Audit Report and Compliance Audit Report are required to be submitted to DCCEEW.

Coonamble Shire Council | Page 12 of 15



INDEPENDENT AUDITOR'S REPORT

Report on the special purpose financial statements

Coonamble Shire Council

To the Councillors of Coonamble Shire Council

Opinion

I have audited the accompanying special purpose financial statements (the financial statements) of Coonamble Shire Council's (the Council) Declared Business Activities, which comprise the Statement by Councillors and Management, the Income Statement of each Declared Business Activity for the year ended 30 June 2024, the Statement of Financial Position of each Declared Business Activity as at 30 June 2024 and the Material accounting policy information note.

The Declared Business Activities of the Council are:

- water supply
- sewerage
- quarry

In my opinion, the financial statements present fairly, in all material respects, the financial position of the Council's declared Business Activities as at 30 June 2024, and their financial performance for the year then ended, in accordance with the Australian Accounting Standards described in the Material accounting policy information note and the Local Government Code of Accounting Practice and Financial Reporting 2023–24 (LG Code).

My opinion should be read in conjunction with the rest of this report.

Basis for Opinion

I conducted my audit in accordance with Australian Auditing Standards. My responsibilities under the standards are described in the 'Auditor's Responsibilities for the Audit of the Financial Statements' section of my report.

I am independent of the Council in accordance with the requirements of the:

- Australian Auditing Standards
- Accounting Professional and Ethical Standards Board's APES 110 'Code of Ethics for Professional Accountants (including Independence Standards)' (APES 110).

Parliament promotes independence by ensuring the Auditor-General and the Audit Office of New South Wales are not compromised in their roles by:

- providing that only Parliament, and not the executive government, can remove an Auditor-General
- mandating the Auditor-General as the auditor of councils
- precluding the Auditor-General from providing non-audit services.

I have fulfilled my other ethical responsibilities in accordance with APES 110.

Level 19, Darling Park Tower 2, 201 Sussex Street, Sydney NSW 2000 GPO Box 12, Sydney NSW 2001 | t 02 9275 7101 | mail@audit.nsw.gov.au | audit.nsw.gov.au

OFFICIAL

Item 10.7 - Annexure 1

Coonamble Shire Council | Page 13 of 15

I believe the audit evidence I have obtained is sufficient and appropriate to provide a basis for my audit opinion.

Emphasis of Matter - Basis of Accounting

Without modifying my opinion, I draw attention to the Material accounting policy information note to the financial statements which describes the basis of accounting. The financial statements have been prepared for the purpose of fulfilling the Council's financial reporting responsibilities under the LG Code. As a result, the financial statements may not be suitable for another purpose.

Other Information

The Council's annual report for the year ended 30 June 2024 includes other information in addition to the financial statements and my Independent Auditor's Report thereon. The Councillors are responsible for the other information. At the date of this Independent Auditor's Report, the other information I have received comprise the general purpose financial statements and Special Schedules (the Schedules).

My opinion on the financial statements does not cover the other information. Accordingly, I do not express any form of assurance conclusion on the other information. However, as required by the *Local Government Act 1993*, I have separately expressed an opinion on the general purpose financial statements and Special Schedule 'Permissible income for general rates.

In connection with my audit of the financial statements, my responsibility is to read the other information and, in doing so, consider whether the other information is materially inconsistent with the financial statements or my knowledge obtained in the audit, or otherwise appears to be materially misstated.

If, based on the work I have performed, I conclude there is a material misstatement of the other information, I must report that fact.

I have nothing to report in this regard.

The Councillors' Responsibilities for the Financial Statements

The Councillors are responsible for the preparation and fair presentation of the financial statements and for determining that the accounting policies, described in the Material accounting policy information note to the financial statements, are appropriate to meet the requirements in the LG Code. The Councillors' responsibility also includes such internal control as the Councillors determine is necessary to enable the preparation and fair presentation of the financial statements that are free from material misstatement, whether due to fraud or error.

In preparing the financial statements, the Councillors are responsible for assessing the Council's ability to continue as a going concern, disclosing, as applicable, matters related to going concern and using the going concern basis of accounting.

Auditor's Responsibilities for the Audit of the Financial Statements

My objectives are to:

- obtain reasonable assurance about whether the financial statements as a whole are free from material misstatement, whether due to fraud or error
- issue an Independent Auditor's Report including my opinion.

Reasonable assurance is a high level of assurance, but does not guarantee an audit conducted in accordance with Australian Auditing Standards will always detect material misstatements. Misstatements can arise from fraud or error. Misstatements are considered material if, individually or in aggregate, they could reasonably be expected to influence the economic decisions users take based on the financial statements.

A description of my responsibilities for the audit of the financial statements is located at the Auditing and Assurance Standards Board website at: www.auasb.gov.au/auditors_responsibilities/ar4.pdf. The description forms part of my auditor's report.

OFFICIAL

Coonamble Shire Council | Page 14 of 15

The scope of my audit does not include, nor provide assurance:

- that the Council carried out its activities effectively, efficiently and economically
- about the security and controls over the electronic publication of the audited financial statements on any website where they may be presented
- about any other information which may have been hyperlinked to/from the financial statements.

Hong Wee Soh Delegate of the Auditor-General for New South Wales

31 October 2024 SYDNEY

OFFICIAL

Coonamble Shire Council | Page 15 of 15

Coonamble Shire Council

SPECIAL SCHEDULES for the year ended 30 June 2024



Coonamble Shire Council

Special Schedules for the year ended 30 June 2024

Contents	Page
Special Schedules:	
Permissible income for general rates	3
Report on infrastructure assets as at 30 June 2024	7

Coonamble Shire Council | Page 2 of 11

Coonamble Shire Council | Permissible income for general rates | for the year ended 30 June 2024

Coonamble Shire Council

Permissible income for general rates

		Calculation 2023/24	Calculation 2024/25
	Notes	\$ '000	\$ '000
Notional general income calculation ¹			
Last year notional general income yield	а	5,132	5,377
Plus or minus adjustments ²	b	2	(7)
Notional general income	c = a + b	5,134	5,370
Permissible income calculation			
Percentage increase	d	3.70%	4.50%
Plus percentage increase amount ³	f = d x (c + e)	190	242
Sub-total	g = (c + e + f)	5,324	5,612
Plus (or minus) last year's carry forward total	h	33	(20)
Sub-total	j = (h + i)	33	(20)
Total permissible income	k = g + j	5,357	5,592
Less notional general income yield	Ι	5,377	5,581
Catch-up or (excess) result	m = k – l	(20)	11
Carry forward to next year ⁴	p = m + n + o	(20)	11

Notes

⁽¹⁾ The notional general income will not reconcile with rate income in the financial statements in the corresponding year. The statements are reported on an accrual accounting basis which include amounts that relate to prior years' rates income.

⁽²⁾ Adjustments account for changes in the number of assessments and any increase or decrease in land value occurring during the year. The adjustments are called 'supplementary valuations' as defined in the Valuation of Land Act 1916 (NSW).

(3) The 'percentage increase' is inclusive of the rate-peg percentage, and/or special variation and/or Crown land adjustment (where applicable).

(4) Carry-forward amounts which are in excess (an amount that exceeds the permissible income) require Ministerial approval by order published in the NSW Government Gazette in accordance with section 512 of the Act. The OLG will extract these amounts from Council's Permissible income for general rates Statement in the financial data return (FDR) to administer this process.

Coonamble Shire Council | Page 3 of 11

Coonamble Shire Council Permissible income for general rates | for the year ended 30 June 2024



INDEPENDENT AUDITOR'S REPORT

Special Schedule - Permissible income for general rates

Coonamble Shire Council

To the Councillors of Coonamble Shire Council

Opinion

I have audited the accompanying Special Schedule – Permissible income for general rates (the Schedule) of Coonamble Shire Council (the Council) for the year ending 30 June 2025.

In my opinion, the Schedule is prepared, in all material respects in accordance with the requirements of the Local Government Code of Accounting Practice and Financial Reporting 2023–24 (LG Code) and is in accordance with the books and records of the Council.

My opinion should be read in conjunction with the rest of this report.

Basis for Opinion

I conducted my audit in accordance with Australian Auditing Standards. My responsibilities under the standards are described in the 'Auditor's Responsibilities for the Audit of the Schedule' section of my report.

I am independent of the Council in accordance with the requirements of the:

- Australian Auditing Standards
- Accounting Professional and Ethical Standards Board's APES 110 'Code of Ethics for Professional Accountants (including Independence Standards)' (APES 110).

Parliament promotes independence by ensuring the Auditor-General and the Audit Office of New South Wales are not compromised in their roles by:

- providing that only Parliament, and not the executive government, can remove an Auditor-General
- mandating the Auditor-General as auditor of councils
- precluding the Auditor-General from providing non-audit services.

I have fulfilled my other ethical responsibilities in accordance with APES 110.

I believe that the audit evidence I have obtained is sufficient and appropriate to provide a basis for my audit opinion.

Emphasis of Matter - Basis of Accounting

Without modifying my opinion, I draw attention to the special purpose framework used to prepare the Schedule. The Schedule has been prepared for the purpose of fulfilling the Council's reporting obligations under the LG Code. As a result, the Schedule may not be suitable for another purpose.

Level 19, Darling Park Tower 2, 201 Sussex Street, Sydney NSW 2000 GPO Box 12, Sydney NSW 2001 | t 02 9275 7101 | mail@audit.nsw.gov.au | audit.nsw.gov.au

Coonamble Shire Council | Page 4 of 11

OFFICIAL

Item 10.7 - Annexure 1

Coonamble Shire Council | Permissible income for general rates | for the year ended 30 June 2024

Other Information

The Council's annual report for the year ended 30 June 2024 includes other information in addition to the Schedule and my Independent Auditor's Report thereon. The Councillors are responsible for the other information. At the date of this Independent Auditor's Report, the other information I have received comprise the general purpose financial statements, special purpose financial statements and Special Schedule 'Report on infrastructure assets as at 30 June 2024.

My opinion on the Schedule does not cover the other information. Accordingly, I do not express any form of assurance conclusion on the other information. However, as required by the *Local Government Act 1993*, I have separately expressed an opinion on the general purpose financial statements and the special purpose financial statements.

In connection with my audit of the Schedule, my responsibility is to read the other information and, in doing so, consider whether the other information is materially inconsistent with the Schedule or my knowledge obtained in the audit, or otherwise appears to be materially misstated.

If, based on the work I have performed, I conclude there is a material misstatement of the other information, I must report that fact.

I have nothing to report in this regard.

The Councillors' Responsibilities for the Schedule

The Councillors are responsible for the preparation of the Schedule in accordance with the LG Code. The Councillors' responsibility also includes such internal control as the Councillors determine is necessary to enable the preparation of the Schedule that is free from material misstatement, whether due to fraud or error.

In preparing the Schedule, the Councillors are responsible for assessing the Council's ability to continue as a going concern, disclosing, as applicable, matters related to going concern and using the going concern basis of accounting.

Auditor's Responsibilities for the Audit of the Schedule

My objectives are to:

- obtain reasonable assurance whether the Schedule as a whole is free from material misstatement, whether due to fraud or error
- issue an Independent Auditor's Report including my opinion.

Reasonable assurance is a high level of assurance, but does not guarantee an audit conducted in accordance with Australian Auditing Standards will always detect material misstatements. Misstatements can arise from fraud or error. Misstatements are considered material if, individually or in aggregate, they could reasonably be expected to influence the economic decisions users take based on the Schedule.

A description of my responsibilities for the audit of the Schedule is located at the Auditing and Assurance Standards Board website at: www.auasb.gov.au/auditors_responsibilities/ar8.pdf. The description forms part of my auditor's report.

OFFICIAL

Coonamble Shire Council | Page 5 of 11

Coonamble Shire Council | Permissible income for general rates | for the year ended 30 June 2024

The scope of my audit does not include, nor provide assurance:

- that the Council carried out its activities effectively, efficiently and economically
- about the security and controls over the electronic publication of the audited Schedule on any website where it may be presented
- about any other information which may have been hyperlinked to/from the Schedule.

Hong Wee Soh Delegate of the Auditor-General for New South Wales

31 October 2024 SYDNEY

OFFICIAL

Coonamble Shire Council | Page 6 of 11

Coonamble Shire Council

Report on infrastructure assets as at 30 June 2024

Asset Class	Asset Category	E Estimated cost t to bring assets a to satisfactory s standard	greed level of service set by	2023/24	2023/24 Actual maintenance	Net carrying amount	Gross replacement cost (GRC)	Assets		ition as a eplacem		
		\$ '000	\$ '000	\$ '000	\$ '000	\$ '000	\$ '000	1	2	3	4	5
Buildings	Buildings – non-specialised	205	205	57	62	4,713	4,985	32.6%	37.0%	24.3%	6.1%	0.0%
	Buildings – specialised	938	938	258	153	23,650	40,770	21.9%	28.7%	30.7%	18.8%	0.0%
	Other	_	_		_	_	_	0.0%	0.0%	0.0%	0.0%	0.0%
	Sub-total	1,143	1,143	315	215	28,363	45,755	23.1%	29.6%	30.0%	17.4%	0.0%
Other structure	esOther structures	1,143	1,143	110	126	20,056	30,995	50.6%	10.3%	21.8%	17.3%	0.0%
	Sub-total	1,143	1,143	110	126	20,056	30,995	50.6%	10.3%	21.8%	17.3%	0.0%
Roads	Roads	2,334	3,421	1,591	2,009	255,392	287,262	18.4%	46.6%	33.2%	1.8%	0.1%
	Bridges	_	_	27	4	27,507	32,123	76.6%	23.5%	0.0%	0.0%	0.0%
	Footpaths	13	19	60	46	4,458	5,100	54.5%	23.4%	21.8%	0.0%	0.3%
	Kerb & Gutter	360	445	13	14	5,037	7,135	59.8%	27.1%	12.4%	0.7%	0.0%
	Bulk earthworks	-	-	5	_	9,269	9,269	0.0%	0.0%	0.0%	0.0%	100.0%
	Other	-	_	-	_	_	_	0.0%	0.0%	0.0%	0.0%	0.0%
	Sub-total	2,707	3,885	1,696	2,073	301,663	340,889	24.8%	42.4%	28.6%	1.5%	2.7%
Water supply	Water supply network	1,049	2,094	286	455	19,671	31,294	45.6%	32.0%	17.8%	4.6%	0.0%
network	Other	-	-	-	-	_	-	0.0%	0.0%	0.0%	0.0%	0.0%
	Sub-total	1,049	2,094	286	455	19,671	31,294	45.6%	32.0%	17.8%	4.6%	0.0%
Sewerage	Sewerage network	2,079	3,741	316	431	18,433	32,208	36.7%	11.0%	51.0%	1.4%	0.0%
network	Other	_	-	-	_	_	_	0.0%	0.0%	0.0%	0.0%	0.0%
	Sub-total	2,079	3,741	316	431	18,433	32,208	36.7%	11.0%	51.0%	1.4%	0.0%
Stormwater	Stormwater drainage	1,096	1,517	25	18	7,781	13,136	0.2%	36.7%	59.5%	0.3%	3.3%
drainage	Other	_	-	_	_	_	_	0.0%	0.0%	0.0%	0.0%	0.0%
	Sub-total	1,096	1,517	25	18	7,781	13,136	0.2%	36.7%	59.5%	0.3%	3.3%
	Total – all assets	9,217	13,523	2,748	3,318	395,967	494,277	27.7%	36.3%	29.9%	4.1%	2.0%

(a) Required maintenance is the amount identified in Council's asset management plans.

Infrastructure asset condition assessment 'key'

1 Excellent/very good No work required (normal maintenance)

continued on next page ...

Coonamble Shire Council | Page 7 of 11

Coonamble Shire Council

Report on infrastructure assets as at 30 June 2024 (continued)

- 2 Good Only minor maintenance work required
- Maintenance work required 3 Satisfactory
- Poor Renewal required 4 Urgent renewal/upgrading required
- Very poor 5

Coonamble Shire Council | Page 8 of 11

Coonamble Shire Council

Report on infrastructure assets as at 30 June 2024

Infrastructure asset performance indicators (consolidated) *

	Amounts	Indicator	Indic	ators	Benchmarl
\$ '000	2024	2024	2023	2022	
Buildings and infrastructure renewals ratio					
Asset renewals 1	11,467	185.58%	95.60%	88.36%	> 100.00%
Depreciation, amortisation and impairment	6,179	105.50 /6	95.00%	00.30%	> 100.00%
Infrastructure backlog ratio					
Estimated cost to bring assets to a satisfactory standard	9,217	2.26%	3.25%	3.78%	< 2.00%
Net carrying amount of infrastructure assets	407,241				
Asset maintenance ratio					
Actual asset maintenance	3,318	400 740/	404 000/	106 14%	- 100 000/
Required asset maintenance	2,748	120.74%	161.22%	106.14%	> 100.00%
Cost to bring assets to agreed service level					
Estimated cost to bring assets to					
an agreed service level set by Council	13,523	2.74%	4.72%	5.50%	
Gross replacement cost	494,277				

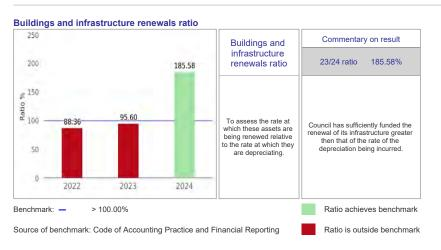
(*) All asset performance indicators are calculated using classes identified in the previous table.

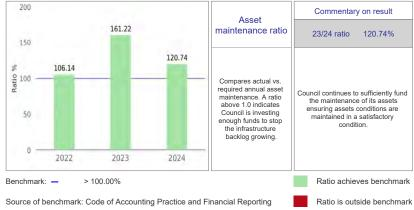
(1) Asset renewals represent the replacement and/or refurbishment of existing assets to an equivalent capacity/performance as opposed to the acquisition of new assets (or the refurbishment of old assets) that increases capacity/performance.

Coonamble Shire Council | Page 9 of 11

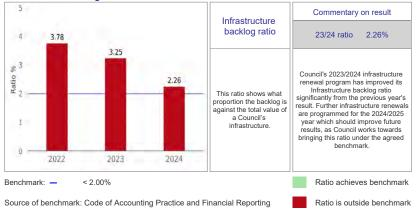
Coonamble Shire Council

Report on infrastructure assets as at 30 June 2024



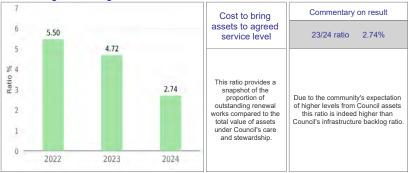


Infrastructure backlog ratio



Cost to bring assets to agreed service level

Asset maintenance ratio



Coonamble Shire Council | Page 10 of 11

Coonamble Shire Council

Report on infrastructure assets as at 30 June 2024

Infrastructure asset performance indicators (by fund)

	Gener	al fund	Wate	r fund	Sewe	r fund	Benchmark
\$ '000	2024	2023	2024	2023	2024	2023	
Buildings and infrastructure renewals ratio Asset renewals 1 Depreciation, amortisation and impairment	204.51%	85.84%	99.57%	226.37%	33.25%	75.41%	> 100.00%
Infrastructure backlog ratio Estimated cost to bring assets to a satisfactory standard Net carrying amount of infrastructure assets	1.65%	3.07%	5.33%	3.81%	11.28%	5.61%	< 2.00%
Asset maintenance ratio Actual asset maintenance Required asset maintenance	113.33%	170.29%	159.09%	206.67%	136.39%	56.52%	> 100.00%
Cost to bring assets to agreed service level Estimated cost to bring assets to an agreed service level set by Council Gross replacement cost	1.78%	4.52%	6.69%	5.09%	11.62%	7.09%	

(1) Asset renewals represent the replacement and/or refurbishment of existing assets to an equivalent capacity/performance as opposed to the acquisition of new assets (or the refurbishment of old assets) that increases capacity/performance.

Coonamble Shire Council | Page 11 of 11



MODERN SLAVERY PREVENTION POLICY

1. BACKGROUND

Modern slavery is a serious violation of an individual's dignity and human rights. Exploitative practices including human trafficking, slavery, servitude, forced labour, debt bondage and forced marriage are all considered modern slavery and are serious crimes under Australian law.

The commencement of the *Modern Slavery Act 2018 (NSW)* has introduced new obligations for Council's under the *Local Government Act 1993* relating to modern slavery.

2. PURPOSE

To ensure Coonamble Shire Council's operations and supply chains do not cause, involve, or contribute to modern slavery. Whilst at the same time seeking to ensure its suppliers, relevant stakeholders, and others with whom Council does business, respect and share its commitment regarding minimising the risk of modern slavery.

3. POLICY OBJECTIVE

Coonamble Shire Council is committed to combating modern slavery by:

- Identifying where our modern slavery risks are in our supply chain and assessing the degree of those risks.
- Engaging with our suppliers to identify which are committed to minimising the risk of modern slavery in their own supply chains and operations. This will primarily be done by asking suppliers to complete a Modern Slavery Questionnaire.
- Requiring all suppliers of goods and services to complete a modern slavery risk checklist as part of the suppliers registration process with Council.
- Including modern slavery criteria in RFQ documents and Contracts.
- Providing adequate training for all staff to ensure they are aware of what modern slavery is, what Council's modern slavery risks are and how to raise any identified or potential concerns.
- Establishing a complaint process enabling staff and others to raise concerns about modern slavery.

4. LEGISLATION

This policy is to be read in conjunction with the following:

- Local Government Act 1993.
- Modern Slavery Act 2018 (NSW).
- Local Government (General) Regulation 2005.
- Division of Local Government Circulars.

5. APPLICATION/SCOPE

The General Manager has overall responsibility for ensuring this policy complies with Council's legal and ethical obligations, and that all those under Council's control comply with it.

Council's managers have primary and day-to-day responsibility for implementing this policy and ensuring all employees are given adequate and regular training on it and the issue of modern slavery in supply chains.

This policy applies to all persons employed by Council or on Council's behalf in any capacity. The prevention, detection, and reporting of modern slavery in any part of Council's operations or supply chain is their responsibility.

6. POLICY REVIEW

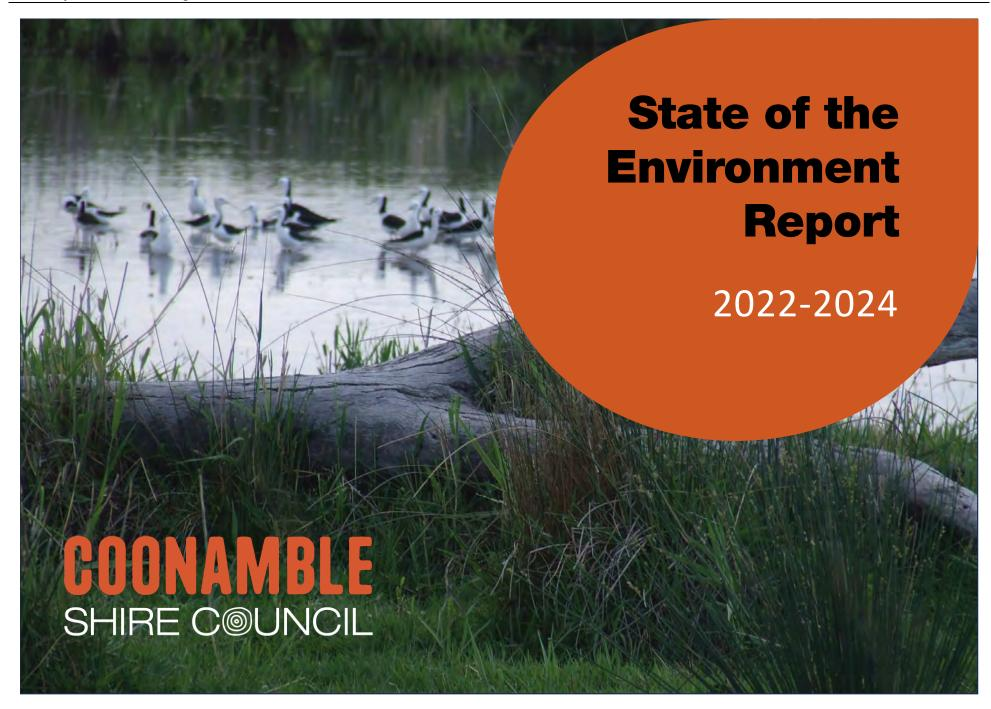
Review of this policy will incorporate relevant legislation, documentation released from relevant state agencies and best practice guidelines.

The standard review period will be every three (3) years from the effective date. The Director – Corporate Services will be responsible for the review of this policy.

7. DEFINITION

Term	Definition
Act	Local Government Act 1993
Modern Slavery	Modern slavery (as defined in the Modern Slavery Act 2018 (NSW)) is any conduct constituting a modern slavery offence within the meaning of that Act and any conduct involving the use of any form of slavery, servitude or forced labour to exploit children or other persons taking place in the supply chains of organisations.
General Manager	Refers to the statutory executive of the Council as defined in section 335 of the Act, including where on an Interim or Acting basis, and under any alternative titles.

Title: Modern Slavery P		
Department: Corporate	Services	
Version	Date	Author
V1.0	9 October 2023	B Quarmby
Review Date: 2026		
		ent). The Director - Corporate
Services will be responsi	ble for the review of this po	
	ble for the review of this po	olicy.
Services will be responsi	ble for the review of this po	
Services will be responsi Amendments in the rele	ible for the review of this po	olicy.
Services will be responsi Amendments in the rele Amendment History	ease:	Detail
Services will be responsi Amendments in the rele Amendment History Adopted	ease:	Detail
Services will be responsi Amendments in the rele Amendment History Adopted	ease:	Detail



This page was intentionally left blank.

The State of the Environment (SoE) Report is an important management tool which aims to provide the community and local council with information on the condition of the environment in the local area to assist in decision making.

Councils are required to produce a SoE Report every four (4) years in the year of a local government election and is required to report on environmental indicators that they have been established in the Community Strategic Plan.

In the Coonamble Shire Community Strategic Plan, there are three environmental goals under the Our Environment theme:



E1 Planning and Development







E3 Sustainable Waste

INTRODUCTION

E1 Planning and Development

CSP Goal 1.1 Our community has confidence in our strategic land use planning framework

CSPEI.I

Amend and create planning frameworks that strengthen the balance of competing land use interests, and minimises risks to our community including the availability of suitable residential land and adequate affordable housing



Х



Delivery Program Action

1.1.1 Achieve flood risk management strategies and project

MEASURE

Delivery of DCP

Stage 5 Coonamble Levee Completed

The Coonamble Flood Levee was successfully completed in 2022. This project involved refurbishing and raising the existing earthen levee, beginning at 'The Cutting' on the western end of Tooloon Street and extending along the northern and eastern peripheries of the town down to Coonamble Hospital in the south. The final construction phase elevated the concrete levee along the top of the Castlereagh River bank, stretching from the hospital to the bridge, and then from the bridge to the northern end of Namoi Street. The height of the added concrete varies from just a few millimetres to nearly a metre, depending on the natural elevation of the riverbank. This levee has been engineered to comply with NSW Government Standards, designed to endure a flood event with a 1% Annual Exceedance Probability (AEP). (Coonamble Times, 2022)

Stage 5, the concluding phase of the levee project, is centred on land-related issues, including the establishment of easements and the finalisation of land acquisitions.





The review of the Council's Development Control Plans (DCPs) has not been completed to date. The West Coonamble Flood Study makes recommendations on the flood related development controls that will be included in a new DCP.

The Development Control Plans will be reviewed once review of the Coonamble Local Environment Plan 2011 has concluded.



Delivery Program Action



Develop a housing strategy to address affordability and availability of residential land and housing

MEASURE

Development of successful strategies and frameworks including conditions of consent framework

There is a recognised housing shortage nationwide, and the Coonamble Local Government Area (LGA) is also affected, with rental availability at record lows. The Council has acknowledged its role as a community leader in tackling this issue and has made a significant decision to identify its own land for residential development, as well as purchasing suitable land for this purpose.

Additionally, the Council sees the importance of partnering with a Community Housing Provider (CHP) to apply for the "Housing Australia Future Fund Facility and National Housing Accord Facility" (HAFF). This funding supports housing for 25 years, starting from the application approval through to the completion of the housing development.

Three CHPs were invited to a market sounding session organised by Astrolabe Group, leading to discussions with:

- **Orana Support Services** (based in Dubbo) ready for the first round of HAFF and able to meet the Council's immediate needs.
- **Housing Plus** not ready for the first round but willing to partner for the second.
- **CHL/AAHS** also not ready for the first round but open to partnering for the second.





Orana Support Services was chosen as the preferred CHP, and the Council decided to support their application due to their clear understanding and commitment to the HAFF program, their financial stability, and their extensive experience as a CHP. The application seeks funding for 50 dwellings, which will include a mix of affordable and social housing, featuring two, three, and four-bedroom houses, as well as three-bedroom townhouses. Ten of these homes will be allocated to the Council for low-income staff.



Delivery Program Action

1.1.3 Implement planning and development approvals process which enhances operational efficiencies

MEASURE

Delivery of Development Control Plans



There are currently four DCPs that related to development in the Coonamble Local Government Area. These are:


- DCP 1 Coonamble Township and Surrounds
- DCP 1 Annexure Development Requirements for Industrial Land Use
- DCP 2 Rural Small Holdings
- DCP 3 Small Cattle Feedlots

These documents are now out of date and refer to land use zones that are no longer in use.

Further to this, it is now best practice to have only one Development Control Plan that relates to the whole of the local government area.

A planning proposal was lodged in August 2022 that includes a number of housekeeping matters, but also seeks to change the minimum lot size for a dwelling in the RU1 zone from 1000 hectares to 600 hectares.

DEVELOPMENT CONTROL PLANS



As this will have a significant impact on land use planning in the LGA it is considered that this matter should be finalised prior to updating the development control plans.

To progress this matter Council has prepared a Rural Land Use Strategy which includes a number of actions that once completed will provide a robust strategic land use planning framework for rural land in the LGA.

Once these activities have been completed, review of the Development Control Plans will be finalised.

E2 Sustainable Environment

CSP Goal 12 We are more sustainable and we contribute to the bigger environmental picture

CSPEI.2

Support environmental initiatives which grow our contribution to broader environmental outcomes for future generations.

1.2.1



Support Stakeholders such as the Castlereagh Macquarie County Council, Local Land Services and Landcare whose plans and operations deliver greater environmental outcomes in our community

MEASURE

Sustained relationship with partners



Council continues to participate in the Castlereagh Macquarie County Council (CMCC), which is a local government authority for weed management control in the Walgett, Coonamble, Warren, Gilgandra and Warrumbungle Shire Council areas.

The CMCC work with landowners and occupiers to help them meet their general biosecurity obligations under the *Biosecurity Act 2015.* This includes:

- Helping to identify priority weeds
- Providing advice and information on ways to manage weeds
- Providing displays at community events about weeds
- An ongoing program of private property inspections to check for priority weeds

A list of priority weeds for Coonamble LGA is included in Appendix A.

Weeds of National Significance are listed in Appendix B.

PARTNER Castlereagh Macquarie County Council





E3 Sustainable Waste

CSP Goal 13 We are winning our war on waste

CSPEI.3

Improve out strategies, plans and programs so that we successfully balance the sustainable waste expectations of our community within the resources available to us.



Delivery Program Action

1.3.1

Create and adopt new and evolved waste management strategies and operations which reduce the gap between our community's sustainable waste expectations and satisfaction levels

MEASURE

Delivery of Waste Management Strategy

In 2023 Council took over management of the Coonamble Shire waste facilities and transfer stations after 20 years of contractor management.

Council is continuing to operate, develop and improve the three waste facility sites at Coonamble, Gulargambone and Quambone.

Implementation of recycling is continuing to reduce landfill deposits and keeps existing resources circulating in the economy thereby reducing the need to use new resources.

There were significant issues at the Coonamble landfill when Council took control. Initially Council had no staff, with two staff transferring from the previous contractor to Council's employment. There were major issues across the board with its condition, including non-compliance with EPA requirements.


The operation of the Coonamble LGAs waste facilities are driven by the 7 Rs of Waste Management.




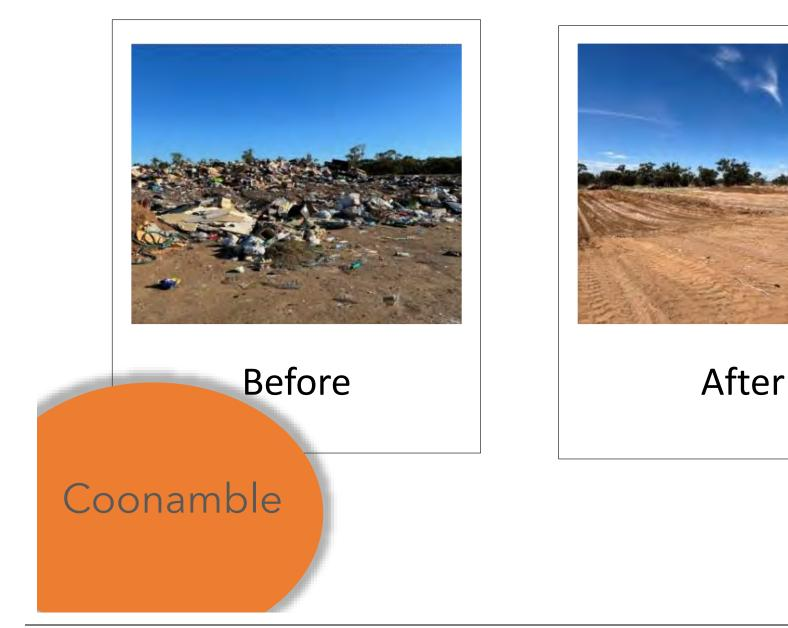
7 Rs of Waste Management

Rethink	Encourage the community to become more conscious consumers		
Refuse	Educate the community to say no to products they don't need or won't use		
Reduce	e Encourage the community to reduce the amount they buy & how often they buy		
Reuse	Convince the community to recycle items they would typically throw away		
Repair	pair Provide support for local businesses that provide repair services		
Regift	Introduce the concept of regifting items rather than disposing of them		
Recycle	Educate the community to use recycling facilities in the local community		

Waste Management



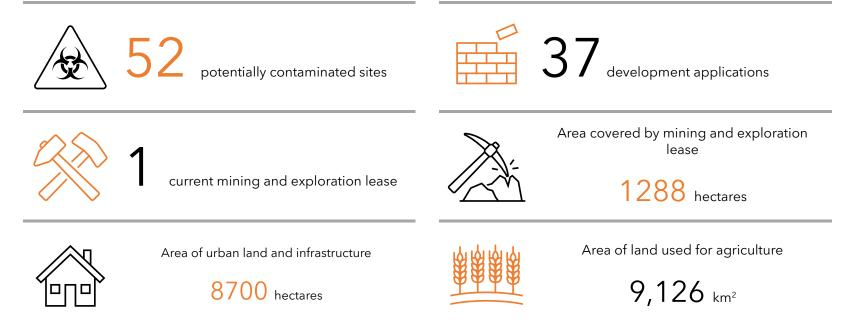




Land Biodiversity Water & Waterways People & Communities Towards Sustainability

Indicators

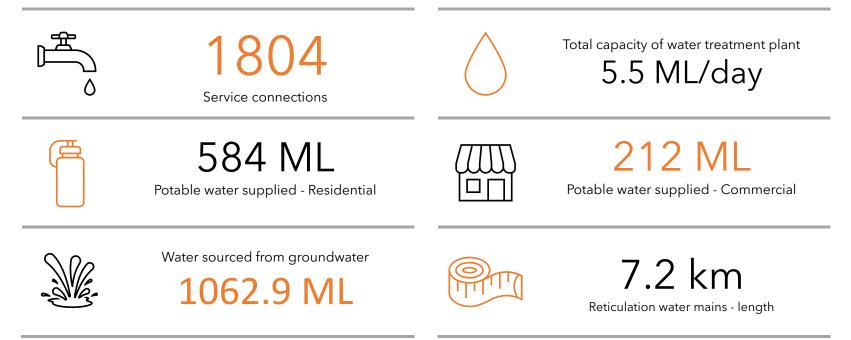
Land



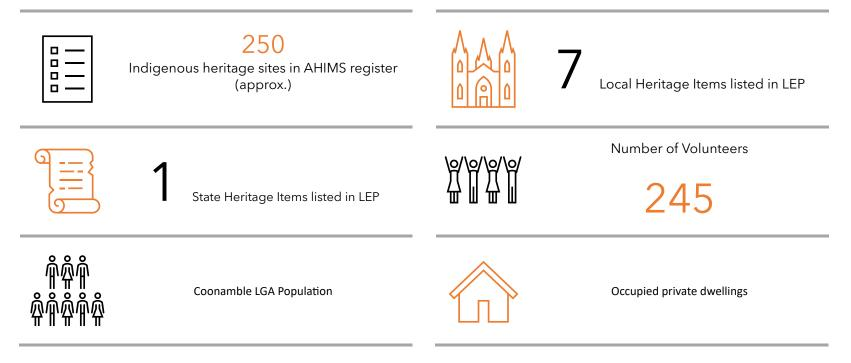
Biodiversity



Water and Water Ways



People and Communities



Towards Sustainability





Hudson Pear

Cylindropuntia pallida

Hudson pear is an invasive cactus species from Mexico that has become established in north-western New South Wales. First identified in the Lightning Ridge area in the late 1960s, it likely spread from a local cactus nursery, possibly aided by opal miners who used it for protection.

This cactus significantly degrades ecosystems and poses threats to agriculture, land values, and native wildlife. Its presence on floodplains is particularly concerning, as floods could further its spread into the Darling River system.

Named after Mr. Hudson, who alerted authorities to its spread, Hudson pear features sharp spines that can penetrate footwear and tires, causing injuries to humans and animals alike. These spines can remain embedded in wounds, complicating injuries. The cactus also threatens biodiversity by displacing native flora and has been linked to the deaths of animals like koalas.

Overall, Hudson pear represents a serious ecological challenge that requires attention to prevent further damage.

IN FOCUS HUDSON PEAR



In June 2024 Castlereagh Macquarie County Council staff conducted aerial surveillance over core infestations and outlying areas. Hudson pear sites were identified in Coonamble Shire. The sites were located in dense scrubland and would have remained undetected without aerial surveillance.

Australian Painted Snipe

Rostratula australis

The **Australian Painted Snipe** is a small freshwater wader characterized by its long, slightly drooping bill. The female has a chestnut-black hood with a white eye-patch and a cream crown stripe, while her back and wings are bronzy-greenish-grey with cream streaks. The male is smaller, with greyer patterns and large cream spots on his wings.

The Murray-Darling Basin is crucial for its population, providing essential wetland habitats.

The scattered records across northern Australia and historical sightings in places like Perth highlight how adaptable these birds can be, even if their numbers are limited. Wetlands like Lake Cowal and the **Macquarie Marshes** are vital for their breeding and feeding.

Conservation Status in NSW: ENDANGERED

Commonwealth Status: ENDANGERED

A full list of Endangered species is listed in Appendix C.



meats

- Drainage of Breeding Sites
- Reduced water quality from siltation and pollution
- Predation by foxes and feral cats
- Use of herbicides, insecticides and other chemicals near wetlands
- Grazing and associated frequent burning of wetlands
- Exotic weeds and invasive native plants degrading wetland habitat
- Poor understanding of the species' breeding ecology

IN FOCUS PAINTED SNIPE

Macquarie Marshes

The Macquarie Marshes are located on the western boundary of the Coonamble LGA, 30 kilometres from Quambone. The wetlands cover an area of 19,850 hectares and parts are listed as a Ramsar sites. Ramsar sites are wetlands that a considered to be of international importance.

The Macquarie Marshes is comprised of the Macquarie Marshes Nature Reserve, the privately owned Wilgara wetland and the privately owned U-Block.

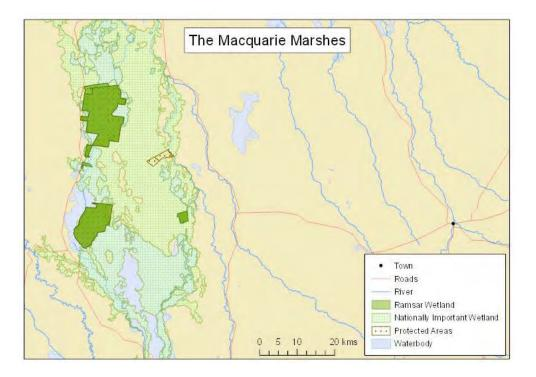
Comprising swamps, lagoons, channels and floodplain, the area obtains water from flooding of the lower Macquarie River and its streams. Floods can occur at any time of the year and are highly variable is size and duration. Most of the wetland is semi-permanent or ephemeral, depending on the distance from the main streams.

The wetland contain a wide range of vegetation types, determined by the frequency and duration of flooding. These include River Red Gum woodland, Water Couch grasslands, extensive beds of Common Reed, Coolibah, Black Box, Lignum, reed swamp, Cumbungi and River Cooba.

IN FOCUS MACQUARIE MARSHES

The Macquarie Marshes provides habitat for:

- 223 bird species
- 29 native mammal species
- 15 frog species
- 60 reptile species
- 11 native fish species



Ramsar sites must meet at least one of the nine internationally accepted criteria. The Macquarie Marshes meets six of the criteria:

Criteria 1: Representative or unique wetlands

The marshes are one of the largest remaining inland semi-permanent wetlands in southeastern Australia, showcasing a variety of wetland types.

Criteria 2: Species and Ecological Communities

The site is habitat for several species and ecological communities, including the endangered Australiasian Bittern and the Australian Painted Snipe.

Criteria 3: Populations of plants and/or animals important for maintaining biodiversity

The wetlands support a high diversity of species, including threatened and endangered species. The Macquarie Marshes supports one of only three extensive woodlands in the Murray-Darling Basin

Criteria 4: Supports species at critical life stage or provides refuge in adverse conditions

The site serves as an important habitat for native fish breeding, notably for the critically endangered Murray Cod. Additionally, the marshes offer key breeding and feeding areas for numerous water birds, including migratory species.

Criteria 5: Supports 20,000 or more Waterbirds

The Macquarie Marshes regularly support more than 20,000 waterbirds, and more than 500,000 birds during large floods. It supports breeding for 16 colonial nesting waterbirds species, including substantial numbers of comorants, herons, ibises and spoonbills.

Criteria 8: Food source, nursery or migration path for fish

The native fish community of the marshes is a blend of those found in the nearby main channel habitats. During flows, fish are likely to move into the marshes from these areas.




Priority Weeds for Coonamble LGA


Aaron's beard prickly pear	Cat's claw creeper
African boxthorn	Chicken dance cactus
Alligator weed	Chilean needle grass
Anchored water hyacinth	Chinese violet
Athel pine	Climbing asparagus
Bitou bush	Climbing asparagus fern
Black knapweed	Common pear
Black willow	Coolatai grass
Blackberry	Creeping pear
Blind cactus	East Indian hygrophila
Boneseed	Eurasian water milfoil
Boxing glove cactus	Eve's needle cactus
Bridal creeper	Fireweed
Bridal veil creeper	Flax-leaf broom
Broomrapes	Foxtail fern
Bunny ears cactus	Frogbit
Burr ragweed	Gamba grass
Cabomba	Giant reed
Cane cactus	Gorse
Cape broom	Green cestrum
Carrion flower	Grey sallow

Ground asparagus
Harrisia cactus
Hawkweeds-Hieraciums
Hawkweeds - Pilosellas
Honey locust
Hudson pear
Hydrocotyl
Hygrophila costata
Hymenachne
Johnson grass
Jumping cholla
Karoo acacia
Kidney-leaf mud plantain
King devil hawkweed
Kochia
Koster's curse
Lagarosiphon
Lantana
Ludwigia
Madeira vine
Mesquite

Mexican feather grass Miconia Mikania vine Mimosa Mouse-ear hawkweed Orange hawkweed Parkinsonia Parkinsonia Parthenium weed Pencil cactus Pond apple Prickly acacia Prickly Pears -Austrocylindropuntias Prickly Pears - Cylindropuntias Prickly Pears - Opuntias **Riverina** Pear Rope Pear Rubber vine Sagittaria Salvinia








Weeds of National Significance

Aaron's beard prickly pear	Climbing asparagus fern	Pencil cactus
African boxthorn	Common pear	Pond apple
Alligator weed	Eve's needle cactus	Prickly acacia
Athel pine	Fireweed	Prickly pears - Austrolcylindropuntias
Bellyache bush	Flax-leaf broom	Prickly pears - Cylindropuntias
Bitou bush	Foxtail fern	Prickly pears - Opuntias
Black willow	Gamba grass	Riverina pear
Blackberry	Gorse	Rope pear
Blind cactus	Grey sallow	Rubber vine
Boneseed	Ground asparagus	Sagittaria
Boxing glove cactus	Hawkweeds - Hieraciums	Salvinia
Bridal creeper	Hawkweeds - Pilosellas	Scotch broom
Bridal veil creeper	Hudson pear	Serrated tussock
Brown-spined Hudson pear	Hymenachne	Sliverleaf nightshade
Bunny ears cactus	Jumping cholla	Smooth tree pear
Cabomba	Lantana	Snake cactus
Cane cactus	Madeira vine	Tiger pear
Cape broom	Mesquite	Velvety tree pear
Cat's claw creeper	Mimosa	Water hyacinth
Chicken dance cactus	Orange hawkweed	Wheel cactus
Chilean needle grass	Parkinsonia	Willows
Climbing asparagus	Parthenium weed	



Endangered Species

Endangered Species - *Biodiversity Conservation Act 2016* (NSW)

Reptiles

•		
Five-clawed Worm-skink	Grey Snake	
Birds		
Malleefowl	Cotton Pygmy-goose	Flock Bronzewing
Black-necked Stork	Australasian Bittern	Australian Bustard
Bush Stone-curlew	Australian Painted Snipe	Swift Parrot
South-eastern Hooded Robin		
Mammals		
Kultarr	Koala	Black-striped Wallaby
Brush-tailed Rock-wallaby	Bristle-faced Free-tailed Bat	Large-eared Pied Bat
Plants		
White-flowered Wax Plant	Winged Peppercress	Bindweed
Cyperus conicus	Austral Pipewort	Bertya mollissima
Large-leafed Monotaxis	Creeping Tick-trefoil	Leafless Indigo
Small Purple-pea	Yetman Wattle	

Endangered Ecological Communities - Biodiversity Conservation Act 2016 (NSW)

- Brigalow within the Brigalow Belt South, Nandewar and Darling Riverine Plains Bioregions
- Brigalow-Gidgee woodland/shrubland in the Mulga Lands and Darling Riverine Plains Bioregions
- Carbeen Open Forest Community in the Darling Riverine Plains and Brigalow Belt South Bioregions
- Carex Sedgeland of the New England Tableland, Nandewar, Brigalow Belt South and NSW North Coast Bioregions
- Coolibah-Black Box Woodland in the Darling Riverine Plains, Brigalow Belt South, Cobar Peneplains and Mulga Lands Bioregions
- Fuzzy Box Woodland on alluvial soils of the NSW South Western Slopes, Darling Riverine Plains and Brigalow Belt South Bioregions
- Inland Grey Box Woodland in the Riverina, NSW South Western Slopes, Cobar Peneplain, Nadewar and Brigalow Belt South Bioregions
- Myall Woodland in the Darling Riverine Plains, Brigalow Belt South, Cobar Peneplain, Murray-Darling Depression, Riverina and NSW South Western Slopes Bioregions
- Pilliga Outwash Ephemeral Wetlands in the Brigalow Belt South Bioregion

Critically Endangered Species - Biodiversity Conservation Act 2016 (NSW)

Insects Pale Imperial Hairstreak Plants Myriophyllum implicatum

Critically Endangered Ecological Communities - Biodiversity Conservation Act 2016 (NSW)

- Artesian Springs Ecological Community in the Great Artesian Basin
- Marsh Club-rush sedgeland in the Darling Riverine Plains Bioregion
- White Box Yellow Box Blakely's Red Gum Grassy Woodland and Derived Native Grassland in the NSW North Coast, New England Tableland, Nandewar, Brigalow Belt South, Sydney Basin, South Eastern Highlands, NSW South Western Slopes, South East Corner and Riverina Bioregions

Extinct Species - Biodiversity Conservation Act 2016 (NSW)

• Thick-billed Grasswren (central NSW subspecies)

Endangered Species - Environmental Protection and Biodiversity Conservation Act 1999 (CTH)

Amphibians		
Sloane's Froglet		
Reptiles		
Grey Snake		
Birds		
Australasian Bittern	Australian Painted Snipe	Pink Cockatoo
South-eastern hooded Robin		
Mammals		
Spotted-tailed Quoll	Koala	Large-eared Pied Bat
Plants		
Winged Peppercress	Austral Pipewort	Bertya mollissima
Leafless Indigo	Small Purple-pea	Keith's Zieria

Endangered Communities - Environmental Protection and Biodiversity Conservation Act 1999 (CTH)

- Coolibah Black Box Woodlands of the Darling Riverine Plains and the Brigalow Belt South Bioregions
- Grey Box (Eucalyptus macrocarpa) Grassy Woodlands and Derived Native Grasslands of South-eastern Australia
- Poplar Box Grassy Woodland on Alluvial Plains
- Weeping Myall Woodlands

Critically Endangered Species Environmental Protection and Biodiversity Conservation Act 1999 (CTH)

Birds		
Curlew Sandpiper	Swift Parrot	Regent Honeyeater
Plants		
Lobelia claviflora	Prasophyllum sp. Wybong	

Critically Endangered Communities

Environmental Protection and Biodiversity Conservation Act 1999 (CTH)

- Natural grasslands on basalt and fine-textured alluvial plains of northern New South Wales and southern Queensland
- White Box Yellow Box Blakely's Red Gum Grassy Woodland and Derived Native Grassland

COONAMBLE SHIRE C©UNCIL

PLANNING PROPOSAL

Coonamble Artesian Bore Baths Project PP001/2024

Page 1 of 26

Contents

PRELIMINARY	3
Context	3
Current and Proposed Land Use Zoning	3
PART 1 – OBJECTIVES AND INTENDED OUTCOMES	9
PART 2 – EXPLANATION OF PROVISIONS	9
PART 3 – JUSTIFICATION	9
Section A – The Need for a Planning Proposal	9
Section B – Relationship to the Strategic Planning Framework	10
Section D – Infrastructure (Local, State and Commonwealth)	21
Section E – State and Commonwealth Interests	21
PART 4 – MAPS	22
PART 5 - COMMUNITY CONSULTATION	23
PART 6 – PROJECT TIMELINE	

Page 2 of 26

PRELIMINARY

Context

This document is a planning proposal that aims to support the rezoning of Council owned or managed land. The proposal is the rezoning of land to RE2 Private Recreation to facilitate a range of tourism activities that will complement the existing tourism-related infrastructure in the vicinity of the site. These include greyhound racing track, rodeo and camp draft arenas and showground. The site is also located near the existing caravan park.

It is also proposed to rezone the Coonamble Showground from R1 General Residential to RE2 Public Recreation as this best suit the current use of the land. The current and proposed zones are shown in Figures 1 and 2 below.

Current and Proposed Land Use Zoning

Table 1 below identifies the current zoning and proposed land zone of the subject land:

Table 1: Current and Proposed Zoning		
Coonamble Artesian and Cultural Experience Project		
Legal Description	Current Zone	Proposed Zone
Lot 1 DP132281	R1 General Residential	RE2 Private Recreation
Lot 2 DP132281	R1 General Residential	RE2 Private Recreation
Lot 118 DP754227	R1 General Residential	RE2 Private Recreation
Coonamble Showground Reserve		
Legal Description	Current Zone	Proposed Zone
Lot 238 DP40043	R1 General Residential	RE2 Private Recreation
Lot 7021 DP1061274	R1 General Residential	RE2 Private Recreation

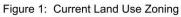
To ensure consistency with the existing RE2 Private Recreation zone that is applied to adjoining land, it is proposed to have no minimum lot size for subdivision applied to the subject land as listed in Table 2. The current and proposed minimum lot size for subdivision is show in Figures 3 and 4.

Page 3 of 26

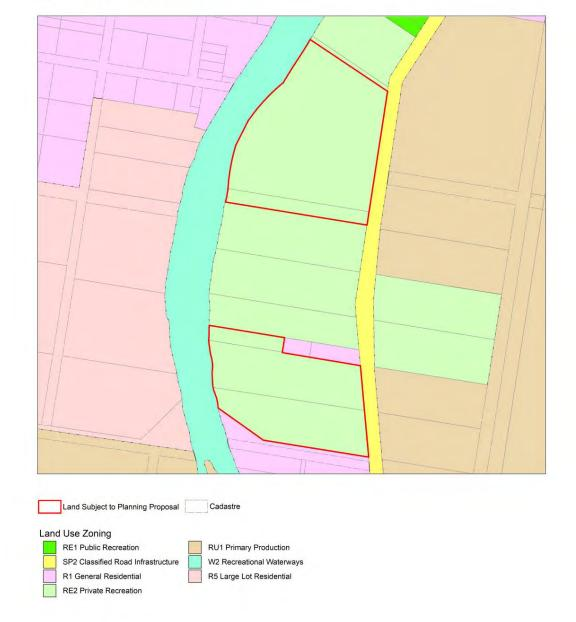
Table 2: Current and Proposed Minimum Lot Size for Subdivision		
Coonamble Artesian and Cultural Experience Project		
Legal Description	Current MLS	Proposed MLS
Lot 1 DP132281	2000 square metres	Nil
Lot 2 DP132281	2000 square metres	Nil
Lot 118 DP754227	2000 square metres	Nil
Coonamble Showground Reserve		
Legal Description	Current MLS	Proposed MLS
Lot 238 DP40043	750 square metres	Nil
Lot 7021 DP1061274	750 square metres	Nil

Page 4 of 26









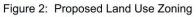






Figure 3: Current Minimum Lot Size



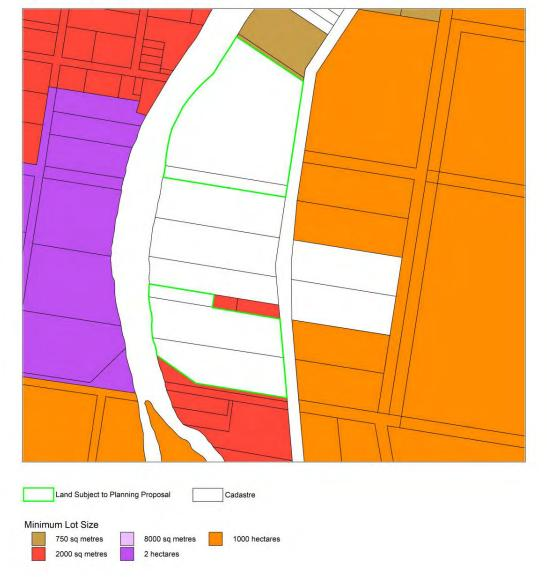


Figure 4: Proposed Minimum Lot Size



PART 1 – OBJECTIVES AND INTENDED OUTCOMES

The intended outcome of the instrument proposed by this Planning Proposal is to make amendments to the Coonamble Local Environmental Plan 2011 to facilitate tourism opportunities in Coonamble. The proposal will make amendments to schedules and maps.

PART 2 – EXPLANATION OF PROVISIONS

A description and explanation of each of the proposed changes to the Coonamble Local Environmental Plan 2011 is as follows:

Coonamble Artesian and Cultural Experience

 rezone land being Lot 1 DP132281, Lot 2 DP132281 and Lot 118 DP754227 to allow for Coonamble Artesian and Cultural Experience tourism project to proceed. The land is currently zoned R1 General Residential under which the project would be prohibited. It is proposed to rezone the land RE2 Private Recreation.

Coonamble Showground Reserve

 zone land being Lot 238 DP40043 and Lot 7021 DP1061274 from R1 General Residential to RE2 Private Recreation to reflect the current use of the land as a showground.

PART 3 – JUSTIFICATION

Section A – The Need for a Planning Proposal

Is the planning proposal a result of an endorsed LSPS, strategic study or report?

The Coonamble LSPS identified tourism as an opportunity for Coonamble Shire. The proposed rezoning will facilitate the development of two tourism opportunities. The proposed Coonamble Artesian and Cultural Experience will incorporate geothermal bathing with an opportunity for visitors to learn more about the areas Aboriginal heritage.

Is the planning proposal the best means of achieving the objectives or intended outcomes, or is there a better way?

An amendments proposed are the most reasonable means of achieving the intended outcome. Alternatives include amending the permitted land uses in the R1 General Residential zone or by utilising Schedule 1 Additional permitted uses. Consequently, is considered rezoning the land to RE2 Private Recreation is the best means of achieving the desired outcomes for the land.

Page 9 of 26

Section B – Relationship to the Strategic Planning Framework

Will the planning proposal give effect to the objectives and actions of the applicable regional or district plan or strategy (including any exhibited draft plans or strategies)?

The planning proposal is consistent with the Central West and Orana Regional Plan 2041 as the proposed future development of the Coonamble Artesian and Cultural Experience. The relevant objectives are:

Objective 5

Identify, protect and connect important environmental assets.

Objective 9

Ensure site selection and design embraces and respects the region's landscapes, character and cultural heritage.

Objective 22 Support a diverse visitor economy.

Coonamble Artesian and Cultural Experience

The proposed Coonamble Artesian and Cultural Experience development will incorporate the existing riparian vegetation along the banks of the Castlereagh River while allowing visitors to experience geothermal baths from the Great Artesian Basin.

Page 10 of 26

Is the planning proposal consistent with a council LSPS that has been endorsed by the Planning Secretary or GCC, or another endorsed local strategy or strategic plan?

The planning proposal aligns with Priority 7 – Leverage opportunities for increased tourism from surrounding natural landscapes.

Is the planning proposal consistent with any other applicable State and regional studies or strategies?

There are no further applicable State and regional studies or strategies, other than those addressed elsewhere within this planning proposal.

Page 11 of 26

Is the planning proposal consistent with applicable SEPPs?

SEPP Title	Planning Proposal Consistency
SEPP (Biodiversity and Conservation) 2021	Yes - The planning proposal will not prevent the application of the provisions this SEPP.
SEPP (Exempt and Complying Development Codes) 2008	Yes - The planning proposal will not prevent the application of the provisions this SEPP.
SEPP (Housing) 2021	Yes - The planning proposal will not prevent the application of the provisions this SEPP.
SEPP (Industry and Employment) 2021	Yes - Chapter 2 relates to the Western Sydney employment area. Chapter 3 provides development standards for advertising and signage provisions. The planning proposal will not prevent the application of the provisions this SEPP
SEPP (Planning Systems)	Yes – State significant development would not be impacted by the proposed rezoning.
SEPP (Precincts – Central River City) 2021	Yes – Not applicable to the Coonamble LGA.
SEPP (Precincts – Regional) 2021	Yes – Not applicable to the Coonamble LGA
SEPP (Precincts – Western Parkland City) 2021	Yes – Not applicable to the Coonamble LGA
SEPP (Primary Production) 2021	Yes – The planning proposal does affect state significant agricultural land.
SEPP (Resilience and Hazards) 2021	Yes – There is potential for the land being contaminated and a site investigation and report has been prepared to support this planning proposal.
SEPP (Resources and Energy) 2021	Yes - The planning proposal will not prevent the application of the provisions this SEPP.
SEPP (Sustainable Buildings) 2022	Yes - The planning proposal will not prevent the application of the provisions this SEPP.
SEPP (Transport and Infrastructure) 2021	Yes - The planning proposal will not prevent the application of the provisions this SEPP.

Page **12** of **26**

Is the planning proposal consistent with applicable Ministerial Directions?

Direc	tion	Planning Proposal Consistency
Focus Area 1: Planning Systems		
1.1	Implementation of Regional Plans	This direction applies to a relevant planning authority when preparing a planning proposal for land to which a Regional Plan has been released by the Minister for Planning. The planning proposal must be consistent with this regional plan. Coonamble falls under the Central West Orana Regional Plan 2041 Regional Plan. As outlined above in this section of the report, the planning proposal is consistent with the intent of the regional plan, the overall vision, goals, directions and actions.
1.2	Development of Aboriginal Land Council Land	This direction applies to all land identified on the Land Application Map in chapter 3 of the SEPP (Planning Systems) 2021. There are no areas in the Coonamble LGA mapped on the Aboriginal Cultural Significance Map.
1.3	Approval and Referral Requirements	This direction applies to planning proposals and aims to ensure LEP provisions encourage the efficient and appropriate assessment of development. The direction requires consent authorities minimise the requirement for concurrence, consultation or referral of development applications to a minister or public authority. The Planning Proposal will facilitate additional development along Quambone Road, which is a classified road. The anticipated impacts resulting from the Planning Proposal are considered to be of minor significance.
1.4	Site Specific Provisions	The aim of this Planning Proposal is to create additional tourism opportunities to encourage visitors to visit Coonamble Shire. This direction also requires that a planning proposal must not contain or refer to drawings that show details of the proposed development. It is considered that this planning proposal is consistent with this direction.
1.4A	Exclusion of Development Standards from Variation	The aim of this direction is to maintain flexibility in the application of development standards by ensuring that exclusions from

Page **13** of **26**

		the application Clause 4.6 of a Standard Instrument Local Environmental Plan.
		The Planning Proposal does not seek to introduce or alter an existing exclusion to Clause 4.6.
Focu	s Area 1: Planning Systems – Place-k	based
1.5	Parramatta Road Corridor Urban Transformation Strategy	Not applicable to Coonamble LGA.
1.6	Implementation of North West Priority Growth Area Land Use and Infrastructure Implementation Plan	Not applicable to Coonamble LGA.
1.7	Implementation of Greater Parramatta Priority Growth Area Interim Land Use and Infrastructure Implementation Plan	Not applicable to Coonamble LGA.
1.8	Implementation of Wilton Priority Growth Area Interim Land Use and Infrastructure Implementation Plan	Not applicable to Coonamble LGA.
1.9	Implementation of Glenfield to Macarthur Urban Renewal Corridor	Not applicable to Coonamble LGA.
1.10	Implementation of the Western Sydney Aerotropolis Plan	Not applicable to Coonamble LGA.
1.11	Implementation of Bayside West Precincts 2036 Plan	Not applicable to Coonamble LGA.
1.12	Implementation of planning principles for the Cooks Cove Precinct	Not applicable to Coonamble LGA.
1.13	Implementation of St Leonards and Crows Nest 2036 Plan	Not applicable to Coonamble LGA.
1.14	Implementation of Greater Macarthur 2040	Not applicable to Coonamble LGA.
1.15	Implementation of the Pyrmont Peninsula Place Strategy	Not applicable to Coonamble LGA.
1.16	North West Rail Link Corridor Strategy	Not applicable to Coonamble LGA.
1.17	Implementation of the Bays West Place Strategy	Not applicable to Coonamble LGA.
1.18	Implementation of the Macquarie Park Innovation Precinct	Not applicable to Coonamble LGA.
1.19	Implementation of the Westmead Place Strategy	Not applicable to Coonamble LGA.
1.20	Implementation of the Cameillia- Rosehill Place Strategy	Not applicable to Coonamble LGA.
1.21	Implementation of South West Growth Area Structure Plan	Not applicable to Coonamble LGA.
1.22	Implementation of the Cherrybrook Station Place Strategy	Not applicable to Coonamble LGA.

Page **14** of **26**

Focu	is Area 2: Design and Place	
At the	e time of writing this focus area was blan	k.
Focu	is Area 3: Biodiversity and Conservat	ion
3.1	Conservation Zones	The subject land is not located in an environmentally sensitive area or environmental protection zone and therefore this direction is not applicable to the planning proposal.
3.2	Heritage Conservation	This direction aims to conserve items, areas, objects and places of environmental or indigenous heritage. As outlined in this report there are no items of cultural heritage significance on the subject site or in the vicinity listed under the CLEP 2011 and there are no objects or places of Aboriginal heritage identified in an AHIMS search for the subject site. Accordingly, it is considered that it is unlikely that the planning proposal will impact on items, areas, objects, or places of environmental, cultural or Indigenous heritage. The proposal is consistent with this direction.
3.3	Sydney Drinking Water Catchments	This direction is not applicable to the Coonamble Shire Council LGA.
3.4	Application of C2 and C3 Zones and Environmental Overlays in Far North Coast LEPs	The subject site is not zoned C2 or C3 and therefore this direction is not applicable.
3.5	Recreation Vehicle Areas	The subject site is not located within a conservation area, near a beach or dune area. The planning proposal is to facilitate rezoning of land for tourism purposes and no recreational vehicle areas are proposed.
3.6	Strategic Conservation Planning	This direction applies to areas of high biodiversity value that are mapped as avoided land or land that is within a strategic conservation area in <i>State</i> <i>Environmental Planning Policy (Biodiversity</i> <i>and Conservation 2021.</i> The subject land is not mapped as avoided land and is not within a strategic conservation area. Therefore this direction is not applicable.
3.7	Public Bushland	This direction does not apply to the Coonamble LGA.
3.8	Willandra Lakes Region	This direction does not apply to the Coonamble LGA.
3.9	Sydney Harbour Foreshores and Waterways Area	This direction does not apply to the Coonamble LGA.

Page **15** of **26**

3.10	Water Catchment Protection	The subject site is not located in a drinking water catchment area, accordingly this direction does not apply.
Focu	s Area 4: Resilience and Hazards	
4.1	Flooding	The subject site is not mapped as flood prone land.
4.2	Coastal Management	The subject site is not in a coastal zone.
4.3	Planning for Bushfire Protection	Part of the land is mapped as bushfire prone land as shown in Figure 5. The NSW Rural Fire Service will be consulted as required in a gateway determination.
4.4	Remediation of Contaminated Land	As outlined under <i>State Environmental</i> <i>Planning Policy (Resilience and Hazards)</i> <i>2021,</i> agricultural activities are listed in table 1 as an activity which may cause contamination. Contamination and the SEPP (formally SEPP 55) has been addressed in a preliminary site investigation and it is concluded that the land is suitable for its intended use. The report is attached in Appendix A.
4.5	Acid Sulfate Soils	There are no Acid Sulfate Soils in the Coonamble LGA.
4.6	Mine Subsidence and Unstable Land	The subject land is not located in mine subsidence area within the meaning of the <i>Coal Mine Subsidence Compensation Act</i> 2017.
Focu	s Area 5: Transport and Infrastructur	6
5.1	Integrating Land Use and Transport	This direction requires all planning proposals which will create, alter or remove a provision relating to urban land including land zoned for employment uses. This direction requires consistency to the aims, objectives and principles of: (a) Improving Transport Choices – Guidelines for planning and development (b) The Right Place for Business and Services – Planning Policy Further commentary regarding consistency with these guidelines is provided below.
5.2	Reserving Land for Public Purpose	There is no public open space identified for the subject site nor is any proposed.
5.3	Development Near Regulated Airports and Defence Airfields	The subject site is located approximately 600 metres from the Coonamble airport and is not mapped as being in an airport buffer or zone.

Page **16** of **26**

5.4	Shooting Panges	There are no shooting ranges located in
5.4	Shooting Ranges	proximity to the subject land.
5.5	High Pressure Dangerous Goods Pipelines	The subject land is not located in the application area of a gasoline, ethane, jet fuel or natural gas pipeline. The direction is not applicable to this proposal.
Focu	s Area 6: Housing	
6.1	Residential Zones	The subject land is currently zoned R1 General Residential and it is proposed to rezone the land to RE2 Private Recreation to allow for tourism-related uses. The planning proposal seeks to rezone R1 General Residential land to RE2 Private Recreation. In consideration of the location of the land on the urban fringe of the township and the lack of infrastructure to the site as shown in Figure 7 it is considered that it is unlikely that the land would not be development for residential purposes. Alternative R1 zoned land has been identified to be development for future housing requirements. The anticipated impacts resulting from the Planning Proposal are considered to be of
6.2	Caravan Parks and Manufactured Home Estates	minor significance. The proposal does seek to amend provisions relating to caravan parks or manufactured home estates (MHEs). Caravan Parks and MHEs are permissible in the proposed RE2 Private Recreation zone.
Focu	s Area 7: Industry and Employment	
7.1	Employment Zones	This direction requires all planning proposals which will affect land within and existing or proposed employment zone. This planning seeks to rezone land RE2 Private Recreation, therefore this direction is not applicable.
7.2	Reduction in non-hosted short-term rental accommodation period	This direction is only applicable to Byron Shire Council.
7.3	Commercial and Retail Development along the Pacific Highway, North Coast	This direction applies to land within North Coast LGAs that are traversed by the Pacific Highway.
Focu	s Area 8: Resources and Energy	
8.1	Mining, Petroleum Production and Extractive Industries	Mining, petroleum production and extractive industries are prohibited in the current R1 General Residential zone as well as the proposed RE2 Private

Page **17** of **26**

		Recreation zone of the Coonamble LEP. The planning proposal is consistent with this direction.
Focu	s Area 9: Primary Production	
9.1	Rural Zones	The planning proposal does seek to rezone rural land. The direction is not relevant to this proposal.
9.2	Rural Lands	The planning proposal does seek to rezone rural land. The direction is not relevant to this proposal.
9.3	Oyster Aquaculture	The Coonamble LGA is not located within a 'Priority Oyster Aquaculture Area'.
9.4	Farmland of State and Regional Significance on the NSW Far North Coast	This direction is not applicable to the Coonamble LGA.

Commentary

Direction 5.1 – Integrated Land Use and Transport

Improving Transport Choices – Guidelines for Planning and Development (DUAP 2001)

The guideline embodies the critical objectives of:

- Reducing the growth in vehicle kilometres travelled (VKT);
- Improving air quality and reducing greenhouse gas emissions;
- Building more compact cities; and
- Promoting economic development and creating jobs.

The guidelines set out 10 principles of accessible development, which encourage and support development that is highly accessible by walking, cycling and public transport.

The guideline focuses on improved modes of transport which do not involve the use of private motor vehicles but, given the Coonamble population and settlement pattern it is not considered that this guideline is relevant to this proposal.

The Right Place for Business and Services (DUAP 2001)

The aims of this guideline are to ensure that:

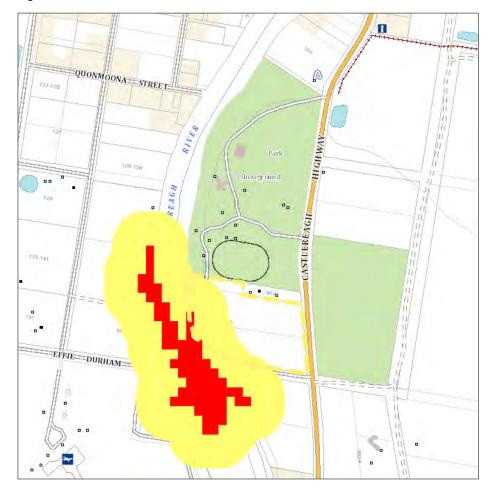
- There are development opportunities in centres for businesses and services;
- · Community investment in infrastructure is protected;
- Investor confidence in centres in maintained.

The guideline aims to reduce the need for trip generating development by grouping services and businesses in the one area and having available public transport. The subject land is located in proximity to other similar land uses, however, there are no public transport

Page 18 of 26

services available in Coonamble. Given the small population this is unlikely to change in the immediate future.

Figure 5: Bushfire Prone Land



Page 19 of 26

Is there any likelihood that critical habitat or threatened species, populations or ecological communities, or their habitats, will be adversely affected because of the proposal?

The planning proposal is unlikely to result in any significant impact to critical habitat or threatened species, populations or ecological communities or their habitats. The subject area is cleared of significant vegetation and the lands previous use for as sheep yards has left the land is a disturbed state.

There have been no endangered or critically endangered species know to occur on the land. The figure 6 identifies flora and fauna sightings on and near the site.



Figure 6: Bionet Species Sightings

Are there any other likely environmental effects of the planning proposal and how are they proposed to be managed?

The planning proposal is unlikely to result in any negative environmental effects.

Has the planning proposal adequately addressed any social and economic effects?

There will be a positive social and economic effect for the Coonamble community from the planning proposal through the provision of recreational land that has the potential to increase employment opportunities by encouraging tourism to Coonamble. This will result in an increase in both community and commercial services for Coonamble as well as increased investment in the local community through increased visitor numbers.

Page 20 of 26

Section D – Infrastructure (Local, State and Commonwealth)

Is there adequate public infrastructure for the planning proposal?

There is water infrastructure is available in the vicinity of the site as shown in figure 7. However, the reticulated sewerage system does not extend to the site. Subsequent development of the subject site will include the installation of the adequate infrastructure to service the use and development of the land for recreational development.

Figure 7: Infrastructure



Section E – State and Commonwealth Interests

What are the views of state and federal public authorities and government agencies consulted in order to inform the Gateway determination?

It is not considered that the amendments proposed via this planning proposal would conflict with any State or Commonwealth interests. The formal views of the State and Commonwealth public authorities would be ascertained following the Gateway determination.

Page 21 of 26

PART 4 – MAPS

The planning proposal seeks to amend the following maps:

Land Zoning Map: LZN_006B

Lot Size Map: LSZ_006B

The current maps have been attached to this planning proposal in Appendix B.

Page 22 of 26

PART 5 – COMMUNITY CONSULTATION

In accordance with Section 3.33(2)(e) of the *Environmental Planning and Assessment Act* 1979, community consultation will be required to be undertaken.

The proposed consultation strategy for this planning proposal will include:

- Written notification to adjoining landowners
- Notification of the proposal on Council's website
- Notification of the proposal on the Planning Portal
- Consultation will relevant Government departments and agencies, service providers and other key stakeholders as determined in the Gateway determination
- Static displays of the Planning Proposal and supporting material in Council's administration building.

At the conclusion of the public exhibition period Council staff will consider submissions made with respect to the Planning Proposal and prepare a report to Council.

It is considered unlikely, at this stage, that any public hearing would be required under the relevant provisions of the *Environmental Planning and Assessment Act 1979*.

Page 23 of 26

PART 6 – PROJECT TIMELINE

MILESTONE	TIME FRAME
Consideration by council	December 2025
Council decision	December 2025
Gateway determination	January 2025
Pre-exhibition	February 2025
Commencement and completion of public exhibition period	March 2025
Consideration of submissions	April 2025
Post-exhibition review and additional studies	May 2025
Submission to the department for finalisation	June 2025
Gazettal of LEP amendment	July 2025

Page **24** of **26**

APPENDIX A Preliminary Site Investigation

Page **25** of **26**

SMK consultants

surveying – irrigation – environmental – planning ABN 63 061 919 003 39 Frome Street PO Box 774 Moree NSW 2400 Ph 02 6752 1021 Fax 02 6752 5070 ptaylor@smk.com.au



Coonamble Artesian & Cultural Experience Site 36 River Road, Coonamble NSW 2829

Preliminary Site Investigation

Conseth Solutions Unit 4/72 River Street, Dubbo NSW 2830

May 2024

Copyright © 2024 SMK Consultants Pty Ltd. All rights reserved.

This document has been prepared by SMK Consultants Pty Ltd and is protected under copyright law. No part of this publication may be reproduced, stored in a retrieval system, or transmitted in any form or by any means, electronic, mechanical, photocopying, recording, or otherwise, without prior written permission from SMK Consultants Pty Ltd.

All images and diagrams contained herein remain the exclusive property of SMK Consultants Pty Ltd and may not be used or reproduced without permission.

SMK CONSULTANTS surveying – irrigation – environmental – planning ABN 63 061 919 003

ii

DOCUMENT CONTROL		
Project Name	Preliminary Site Investigation	
	Coonamble Artesian & Cultural Experience Site	
Proponent	36 River Road	
	Coonamble NSW 2829	
Project Reference	24-167	
Report Number	24-167PSI	
Prepared for	Conseth Solutions, Unit 4/72 River St, Dubbo NSW 2830. Contact: Jack Browne Email: jack@conseth.com.au Tel: +61 458 687 622	
Prepared by	SMK Consultants 39 Frome Street Moree, NSW 2400	
Contact	Peter Taylor ptaylor@smk.com.au 02 6752 1021	
	Author	
	Bruno Necokolo	
Name	Bruno Nwokolo BSC., MSC. LAA	
Position	Environmental Consultant - Licenced Asbestos Assessor	
Company	SMK Consultants	
	Reviewed by:	
	Peter Taylor	
Name	Peter Taylor BSC. MEIANZ CIAg LAA	
Position	Environmental Scientist- Licenced Asbestos Assessor	
Company	SMK Consultants	

DOCUMENT CONTROL

Revision History				
Version Number Date Authority Details				
May 2024	P. Taylor	Issued to Client		
	Date	Date Authority		

36 River Roa	d Coonamble NSW Preliminar CONTENTS	y Site Invest
1 Intro	duction	
	Objective	
	Scope of work	
2 The	Site	
2.1	Site Details	
2.2	Land Use	
2.3	Site Condition	
2.4	Site History	
2.4.1	Areas of Environmental Concern	
	rded Contamination Issues	
	Contaminated Land Record	
	Protection of the Environment Operations Act (POEO) Public Register	
	Acid Sulfate soil	
	eptual Site Model Contaminants of Concern	
	Migration Pathways	
	Human and Ecological Receptors	
-	bling and Analysis and Plan	
	Sample Program	
5.2	Quality Assurance and Quality Control	
6 Adop	oted Assessment Criteria	
	and Analytical results	
	Field Results	
	Laboratory Results and Analysis	
	ussion lusions	
	ations	
	ography	
	1 – Standard Sampling Procedure2 – Certificate of Analysis for Soil Samples	
Appendix	2 – Certificate of Analysis for Son Samples	
	1961 Historic Aerial Photo of the property	
	1996 Aerial Photo of the property.	
Figure 4:	Investigation Plan.	
Table 1: F	Risk Assessment Table	
Table 2: S	Sample identification and description	
Table 3: S	Summary of soil analysis with NEPM 2013 HSL A - Residential A Threshold	Criteria
SMK Con	sultants Page 4 of 20	

Preliminary Site Investigation

36 River Road Coonamble NSW

1 Introduction

Conseth Solutions engaged SMK Consultants to undertake a preliminary site investigation for the proposed development site at 36 River Road Coonamble. The property is located on Lots 1 and 2 in Deposited Plan 132281, and Lot 118 in Deposited Plan 754227.

The property is zoned R1: General Residential under the Coonamble Local Environmental Plan 2011.

The proponent intends to use the property to develop an Artesian & Cultural Experience site. Part of this development would include ancillary infrastructure such as roads, kerb and guttering, electricity installation and water main installation to service the proposed development at the subject site.

As part of the Council's requirement to obtain development consent for the proposal, a preliminary site investigation is required to identify any contamination constraint present at the site.

SMK Consultants inspected the site on the 30th of April 2024 to visually identify any contaminants present at the site and to collect samples for laboratory analysis. The site assessment and laboratory results will aid in determining the presence of any contamination constraints that may impact the proposed development of residential buildings on the immediate property.

This report presents the field and laboratory results, analysis, and recommendations of this investigation.

1.1 Objective

The objective of the preliminary site investigation is to determine whether the site has any contamination constraints that could affect the development and use of the land.

1.2 Scope of work

The scope of works adopted for this investigation follows the NSW EPA Guideline for Consultants Reporting on Contaminated Sites (2020).

The primary scope of work involved the following steps:

- > Desktop assessment of available information about the site;
- > Review of historical aerial photographs of the property and surrounds;
- ➤ Onsite assessment of visible landscape to identify any potential contamination concerning historical activity on site;
- ➤ Risk assessment of the previous land use;
- Sampling of soils to determine whether contamination is present;
- ➤ Analysis of samples by a NATA accredited Laboratory;
- ➤ Review of results to compare relevant threshold levels for analytes;
- > Preparation of a Preliminary Site Investigation Report to outline the investigation.

The activities undertaken to achieve the above objectives are reported and discussed in the following sections.

2 The Site

2.1 Site Details

The site is located on Lots 1 and 2 in Deposited Plan 132281, and Lot 118 in Deposited Plan 754227. The property address is 36 River Road in Coonamble.

The land is in the southern section of Coonamble town. The property has frontage to Castlereagh Highway to the east. The land is zoned R1: General Residential under the Coonamble Local Environmental Plan 2011.

The subject site includes an area of approximately 7 hectares. The proposal is expected to disturb mostly the northern, eastern, and southern parts of the site as a result of the development proposal.

SMK Consultants

Page 5 of 20

Preliminary Site Investigation

36 River Road Coonamble NSW

2.2 Land Use

The northern, eastern, and southern sections of the site are currently undeveloped, and covered by grass. The majority of the property may have been cultivated and used for grazing of stock at some stage.

The western edge of the property has supported a range of sheds, a residence, various stock facilities and cultivation. Some of the structures remain in place along with various pieces of discarded machinery and parts.

2.3 Site Condition

The site is located on the eastern side of the Castlereagh River in the southern sector of Coonamble. The area is surrounded by mainly small Lot rural blocks used for a range of grazing purpose. The land is opposite a range of rural residential type development on the western side of the Castlereagh River.

Most of the land area is used for grazing on a range of pastures. The pastures appear to include a mix of native and introduced grass species.

The site gradient is flat.

The property has boundaries with Castlereagh River on the west, Castlereagh Highway on the east, a residential property (9549 Castlereagh Highway Coonamble) and Coonamble Showground on the north, and other undeveloped properties to the south.

2.4 Site History

An aerial photograph search was conducted for the site and the local area. The aerial photographs of the location on the NSW historical imagery website and publicly available Google Earth images include images from 1961, 1970,1990, 1995, 1996, 2006, 2010, 2014, 2016, 2018, 2020, 2021, 2023, and 2024.


The NSW historic aerial imagery did not show any other aerial photo of the site before 1961.


The 1961 historical imagery revealed some buildings and other developments within the suburb of the subject site which appears to be the date of the subdivision and development of this part of Coonamble. The 1961 to 2024 Historic Aerial Photos and Google Earth images revealed no development on the northern, eastern, and southern sections of the site, some buildings and other developments were present on the western side of the property. The aerial imagery established that the entire property was used for agricultural purposes including pasture production, which is considered unlikely to have any significant soil contamination implications on the site.

No dip sites or other structures were evident in the historic photos. No areas of bare soil are present in the images, other than an occasional cultivation of the paddock. No areas of active use such as a cattle or sheep yards are evident.

SMK Consultants

Page 6 of 20







SMK Consultants

Page 9 of 20

Preliminary Site Investigation

2.4.1 Areas of Environmental Concern

The following describes potential contamination risks that could be present on the site due to site history and risks associated with land use on and off the property.

Table 1. Risk Assessment Table

Table 1. Risk Assessment Table				
Location	Material Status	Potential Concern	Risk Class	Comment
	Residual contamination risk	Heavy metals	Low	There is a possibility of surface contamination due to past activities on the property
Vacant Land	I Surface contamination	Asbestos	Low	Asbestos waste can be stored/dumped on vacant land before disposal at a landfill and is often left on site due to the cost of disposal
		Contaminated soil	Low	Vacant land is often used to store fill material which may contain other waste

3 Recorded Contamination Issues

3.1 Contaminated Land Record

A search on the NSW EPA contaminated land register was conducted at the time of preparing this report and no contamination record for the site was found in the register.

3.2 Protection of the Environment Operations Act (POEO) Public Register

A search on the POEO public register was conducted for environmental protection licences, applications, notices, audits, pollution studies, and reduction programs. No result was found for this site. The site does not require an environmental protection licence.

3.3 Acid Sulfate soil

There are no acid sulphate soils in the Coonamble region and the subject site is not considered to have any existing salinity issues.

4 Conceptual Site Model

A Conceptual Site Model (CSM) aims to provide a concept for the planning of a site contamination investigation based on site history, risk assessment, and location of the land. The concept includes potential sources of contamination and potential pathways for this contamination to cause an environmental problem.

The following provides an assessment of the risk of activities on the subject site.

4.1 Contaminants of Concern

Contaminants of potential concern for the site include heavy metals associated with agricultural land, vacant land, and rural activities. These would include lead from paints and batteries, copper from a range of treatments, cadmium from paints, and other common metals. These would be key indicators of potential contamination.

4.2 Migration Pathways

The primary health risks for contaminants from this site are dermal contact, cross-contamination, inhalation, and ingestion of particulates when in contact with surface soil. This would be critical for development if there is access to the natural ground surface. The secondary migration pathways from this site would be via leaching into groundwater and stormwater runoff from the site.

Preliminary Site Investigation

4.3 Human and Ecological Receptors

Receptors include workers, site visitors, trespassers, future owners/occupiers, and adjacent properties. Ecological receptors exposed to runoff from this site into Castlereagh River would include swamps, fish, and other aquatic lives in the river.

5 Sampling and Analysis and Plan

5.1 Sample Program

A Preliminary Site Investigation was undertaken on the 30th of April 2024. The subject site was visually assessed for visible topsoil contamination and other potential contaminants. The purpose of the inspection was to identify any material or object of environmental concern present on the site. If materials of concern or unexplained bare ground or dead vegetation were present, the inspection was to involve sampling of the soil and further investigation of the source of the material and the potential extent of the contamination.

The pattern and number of samples to be obtained would be determined by the presence of contamination at the site. If minor contamination is suspected, judgmental sampling patterns would be used to target the contamination. If extensive contamination were identified, this would trigger a Detailed site investigation (DSI) and a pattern of sampling would be adopted from *NSW EPA Sampling Design part 1 - application, Contaminated Land Guidelines (2022)* which determines the number of samples, depth of samples, and requirements for re-sampling.

Based on the condition of the site, a judgmental sampling pattern was adopted. Figure 4 shows the locations chosen for sampling. Table 2 describes the soil sampling sites. The selection of the sampled locations was based on site observations, surface water runoff, which moves toward the east of the property, and locations with no or little vegetation.

The two soil samples were taken from the south (24-167-1) and west (24-167-2) of the site using a combination of hand tools. The soil samples were taken as discrete samples from the sampling locations. All the soil samples were taken using nitrile gloves to avoid cross-contamination of the sample by the sampler. The samples were labelled and placed in prepared sample bottles.

The test parameters chosen for the soils obtained from the site include common heavy metals (As, Cd, Cr, Cu, Ni, Pb, Zn, Hg), pH, and EC.

Two soil sample sites were identified (see Figure 4).

The samples were sent to a NATA Accredited Laboratory for analysis. A description of the samples is presented in the following table.

SMK Sample Number	Sample Description	Assessed parameters
24-167-1	South- top and subsoil	Heavy metals, pH, and EC.
24-167-2	West- top and subsoil	Heavy metals, pH, and EC.

Table 2: Sample identification and description

5.2 Quality Assurance and Quality Control

The sampling was undertaken following SMK Consultants' standard protocol as presented in Appendix 1. This ensures thorough decontamination of all field equipment before and during sampling.

Quality control of sample analysis is achieved by using a NATA-accredited laboratory. These laboratories follow ASTM standard methods which are supported by internal duplicates and blanks, surrogate spikes, and matrix spikes. ALS Laboratories provides the details of surrogates and spikes, percentage recoveries of surrogates and spikes used, as well as instrument detection limits within the certificate of analysis.

Preliminary Site Investigation

Field observations are also compared with laboratory results. If inconsistencies are detected, resampling and re-analysis of a sample is undertaken.

6 Adopted Assessment Criteria

The National Environmental Protection Measure 2013 (NEPM) provides a nationally consistent approach for the assessment of site contamination. NEPM presents parameters for a range of soil parameters and contaminants thresholds in the soil before they have the potential to affect health or the environment. The guideline values or site criteria are referred to as Health-Based Screening Levels (HSL's) and Groundwater Investigation Levels (GIL's). NSW EPA and National Authorities have prepared other similar documents to provide additional threshold levels for contaminants.

Schedule B (1) – Guidelines on Investigation Levels for Soil and Groundwater (NEPC 2011) were used to establish the appropriate threshold levels for contamination on this site.

The proposed development on the site is characterised to have an intended land use of Level C – Recreational¹C (HIL-C). This includes public open space such as parks, playgrounds, playing fields, secondary schools and footpaths. This does not include undeveloped public open space where the potential for exposure is lower and where a site-specific assessment may be more appropriate. At this HIL, the risk of contact with the soil is accounted for. This is more specific where children may interact with natural soils on the site.

HIL criteria adopted for this site are based on this classification of Recreational C.

7 Field and Analytical results

7.1 Field Results

The assessed part of the site includes only the portions within the green-marked boundary as outlined in Figure 4 and its boundaries with the surrounding properties.

The site shares boundaries with residential property and Coonamble showground on the north, Castlereagh River on the west, Castlereagh Highway on the east, River Road, and other undeveloped properties to the south.

Most of these adjoining properties consist of small Lots, recreational areas, and agricultural lands, and do not include any light industries. No potential offsite sources of contamination were observed during the site inspection.

The site is relatively flat with no specific drainage lines that may have created a concentration of surface contamination.

A site walkover of the subject site identified some household waste randomly scattered across the property. Some abandoned farm machines were present at the northern boundary of the site. No building waste or stockpiled material was identified at the site. Other materials present at the site include discarded used tyres, and scrap metals.

No hazardous material or hydrocarbon was stored on the site.

In general, no activity or physical indication of any significant pollution or contamination was visually identified on the site.

Based on field inspections, two representative soil samples were obtained from the site for laboratory analysis. Sample 1 was taken from the southern section of the site. Sample 2 was taken from the northwestern section of the property. Both samples were collected to assess contaminants from runoff originating from the proposed development site and neighbouring properties.

7.2 Laboratory Results and Analysis

A summary of the laboratory analysis is presented in the following Table. The HIL contaminant threshold levels for the criteria adopted for this site are included in the table. The locations identified are shown in Figure 4.

Preliminary Site Investigation

The selected Health Based Investigation level adopted for this site is Level C – Recreational¹C (HIL-C). Land use under this classification includes public open spaces such as parks, playgrounds, playing fields (e.g., ovals), secondary schools, and footpaths. This HIL-C is more stringent than HIL-D, for Commercial Industrial Land Use. The published HIL levels are included in Table 4 to compare the results for the two soil samples.

The Certificate of Analysis for these results is presented in Appendix 2.

Table 3: Summary of soil analysis with NEPM 2013 HSL A - Residential A Threshold Criteria

Analyte	Unit	LOR ¹	HIL C- Recreational ¹ C	24-167-1	24-167-2
Depth	mm		-	00-300mm	00-300mm
EA002: pH 1:5 (Soils)					
pH Value	pH Unit	0.1	-	7.5	8.8
EA010: Conductivity (1:5)					
Electrical Conductivity @ 25°C	μS/cm			499	663
EA055: Moisture Content (Dried @ 105-110°C)					
Moisture Content	%			7.8	10.4
EG005(ED093) T: Total Metals by ICP-AES					
Arsenic	mg/kg	5	300	<5	<5
Cadmium	mg/kg	1	90	<1	<1
Chromium	mg/kg	2	300	26	24
Copper	mg/kg	5	17,000	16	15
Lead	mg/kg	5	600	10	10
Nickel	mg/kg	2	1200	27	27
Zinc	mg/kg	5	30,000	61	50
EG035T: Total Recoverable Mercury by FIMS					
Mercury	mg/kg	0.1	80	<0.1	< 0.1

Notes:

(1) LOR = Limit of Reporting

(2) HSL for arsenic assumes 70% oral bioavailability. Site-specific bioavailability may be important and should be considered were proper.

SMK Consultants

Page 13 of 20

Preliminary Site Investigation

36 River Road Coonamble NSW

8 Discussion

The two soil samples (24-167-1, and 24-167-2) were obtained from the subject site during this investigation and were assessed for a range of standard heavy metals, pH, and Electrical conductivity.

The standard range of metals provides an initial indicator of contamination as these metals are common to many products. The pH provides an indication of contamination concerning a specific contaminant that may lower or raise the pH outside acceptable standards.

Electrical conductivity provides an overall indicator as to whether some form of contamination or saline product is present in the soil to indicate some pollution.

The analytical results of the two soil samples returned levels of 7.5 and 8.8 pH, respectively. This is considered normal.

Electrical conductivity levels of 499 and 663μ S/cm were recorded in the two soil samples respectively. This is considered slightly saline. This would be considered normal for the area.

The results for metals show normal background levels for Arsenic, Cadmium, Chromium, Copper, Lead, Nickel, Zinc, and Mercury. Some of the parameters were recorded at the limit of recording and therefore it is suspected that no such contaminant was contained within the samples.

9 Conclusions

The preliminary site investigation at the proposed development site at 36 River Road in Coonamble identified no area or material of concern on the subject site.

All analytical results for the soil sampled were below Health Investigation Levels C (Recreational¹ C) Threshold Criteria, which was adopted for the site on the basis that it will be used for the development of an artesian water and cultural experience site.

The site condition, past, and current site activities described in this PSI indicate a low potential for any contamination that may impact the intended use of this property for recreational purposes.

Based on the desktop search, laboratory results, and the inspection of the environmental condition of the proposed development site at 36 River Road in Coonamble, the site is considered suitable for the proposed development of a recreational property as no contamination constraint was identified in the subject site.

Signatures :

Brano Nwokolo

Bruno Nwokolo B.Sc., M.Sc. LAA Environmental Consultant

Peter Taylor BSC. MEIANZ CIAG LAA

Environment and Resource Consultant

SMK Consultants

Page 14 of 20

10 Limitations

Preliminary Site Investigation

This report is based on observation at the time of the investigation and the history of the site available to the authors. The conclusions and recommendations are based on the scope of works adopted, the method presented in this report, and the results of laboratory analysis undertaken for this investigation.

36 River Road (oonamble NSW	

Preliminary Site Investigation

11 Bibliography

- Ambient water quality criteria for ammonia—1984. EPA-440/5-85-001. Criteria and Standard Division, US Environmental Protection Agency, Washington D.C. 1986.
- Australian Standard (AS 4482.1) Guide to the Investigation and Sampling of Sites with Potentially Contaminated Soil, Part 2: Non-volatile and Semi-volatile compounds (2005).
- Australian Standard (AS 4964) Method for the Qualitative Identification of Asbestos in Bulk Samples (2004).
- Australian Standard 4482.2, (1999) Guide to the sampling and investigation of potentially contaminated soil Part 2: Volatile substances.
- Australian Water Quality Guidelines for Fresh and Marine Waters: National Water Quality Management Strategy November 1992.
- Contaminated Sites Guidelines for the NSW Site Auditor Scheme NSW EPA 1998
- Department of Urban Affairs and Planning, NSW Environmental Protection Authority, Managing Land Contamination – Planning Guidelines – SEPP 55 – Remediation of Land, 1998.
- Environment Protection Authority Sampling design part 1 Application: Contaminated Land Guidelines 2022
- Environment Protection Authority Sampling design part 2 Interpretation Contaminated Land Guidelines 2022
- Health based soil investigation levels, National Environmental Health Forum (NEHF), 1999
- National Environmental Protection Council (NEPC) National Environment Protection (Assessment of Site Contamination) Amendment Measure (NEPM), (2013).
- NEPM Appendix 1 The Derivation of S for Metals and Inorganics, 2013.
- NEPM Schedule B1 Guideline on Investigation Levels for Soil and Groundwater, 2013.
- NEPM Schedule B2 Guideline on Site Characterisation, 2013.
- NEPM Schedule B7 Guideline on Derivation of Health Based Investigation Levels, 2013.
- NSW EPA, Contaminated Land Management, Guidelines for the NSW Site Auditor Scheme, 2017 (4th Edition).
- NSW EPA, Guidelines for Consultants Reporting on Contaminated Sites, 2020.
- NSW EPA, Guidelines on the Duty to Report Contamination under Contaminated Land Management Act, 1997.
- NSW EPA, Sampling Design Guidelines, 1995.
- NSW EPA, Waste Classification Guidelines Part 1: Classifying Waste, 2014.
- Protection of the Environment Operations (Waste) Regulation (NSW EPA 2014)
- Protection of the Environment Operations (Waste) Regulations, 2005.
- SafeWork NSW Code of Practice, How to Manage and Control Asbestos in the Workplace, 2016.
- SafeWork NSW Code of Practice, How to Safely Remove Asbestos, 2016.
- SafeWork NSW, Managing Asbestos in or On Soil, 2014
- Standards Australia (2005) AS4482.1 2nd Edition: Guide to the Investigation and Sampling of Sites with Potentially Contaminated Soil – Part 1: Non-Volatile and Semi-Volatile Compounds.
- Waste Classification Guidelines, Part 1 Classifying Waste (NSW EPA, 2014)
- Work Health and Safety Act, 2011; and
- Work Health and Safety Regulation, 2011.

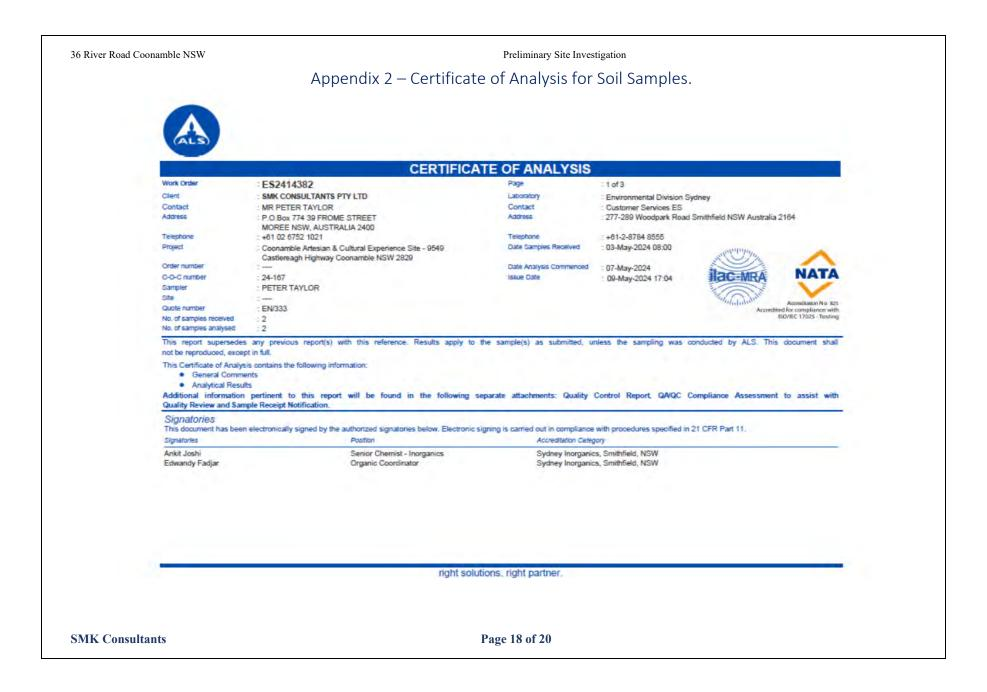
SMK Consultants

Page 16 of 20

36 River Road Coonamble NSW	Preliminary Site Investig
Appendix 1 – Standard Sampling Procedure	
SMK Consultants - Soil Sampling, Storage, Transport	
1. Field sampling	
 Preparation of Equipment - All equipment to be utilised for the samples is to be cleaned before entering the investigation site. 	he excavation, collection and storage of field
• Onsite Sampling – All equipment used for sample collection and actions. Cleaning is to be done using clean water and cleaning e action to ensure that all soil and water are removed from the same same same same same same same sam	equipment to be dried before the next sampling npling implement.
 Field Observations – The sampler is to record the date of samp (weather), observation of the condition of soil, odours, potential Sampling Order – Where it is envisaged that parts of the inves parts, the less contaminated areas are to be sampled before cont 	l contamination, level, and type of contamination stigation area are more contaminated than other
2. Sample Storage	
 All samples are to be placed in cold storage (esky, fridge) and c practicable. 	
 All samples are to be documented and forwarded to the selected Transport of Samples 	i laboratory as soon as practicable.
• Chain of Custody forms are to be prepared for inclusion with sa reference, Client, date of sampling, a listing of laboratory testin description, date of transport, and condition of samples at the times of the samples of the	g to be done on each sample, sample container
• Laboratory to be advised by fax/email of pending arrival date for Forward a copy of the COC form)	or samples and type of testing to be done. (E.g.
• Samples are to be securely packed in an esky with sufficient ice level until received by the Laboratory.	
• Courier to be contacted for pick-up of samples at the latest poss 4. Laboratory Analysis	tible time.
• The laboratory is to prepare a response COC to indicate that sar maintain the integrity of samples, a list of testing required was r	received and the expected date for issue of result
 The Laboratory is to undertake the required and documented QG Association of Testing Authorities (NATA) Where the Laboratory has its proceedings, these proceedings on the second s	
 Where the Laboratory has its procedures, these procedures are t Laboratory to maintain their appropriate system of internal chec comparisons. 	
5. Correlation of Field Observations and Laboratory Results	
Field observations are to be correlated with laboratory results.Where a laboratory result does not correlate with a field observation.	ation the investigation must consider re-complia
the site to provide additional evidence to determine whether the	
 6. Laboratory Duplication Requirements Laboratory duplications are required during a detailed site investigation 	stigation where the risk of contamination and the
potential consequences of contamination are considered as sign where the laboratory operates this procedure as part of standardDuplications are to be in two forms when it is determined that d	quality assurance management practices.
• Field duplications are to be undertaken at a rate of one sample p involves obtaining sufficient sample material from the randomly	per 10 field samples. The field duplicate preparaty selected point to prepare two samples. The
duplicate is to be identified with a reference known to the samp field duplicate identification or reference. The duplicate sample original sample and then results are to be compared once labora then required to assess the results for the duplicated sample to d	is to be evaluated for the same parameters as the tory results are provided. The scientist/sampler letermine variations in laboratory results. If a
significant variation is noted, the laboratory should be advised t whether the results are correct or whether procedural errors hav	e occurred in the laboratory.
• Laboratory duplicates and external duplicates to be determined be advised of duplicate requirements before submission of sample	

SMK Consultants

Page 17 of 20

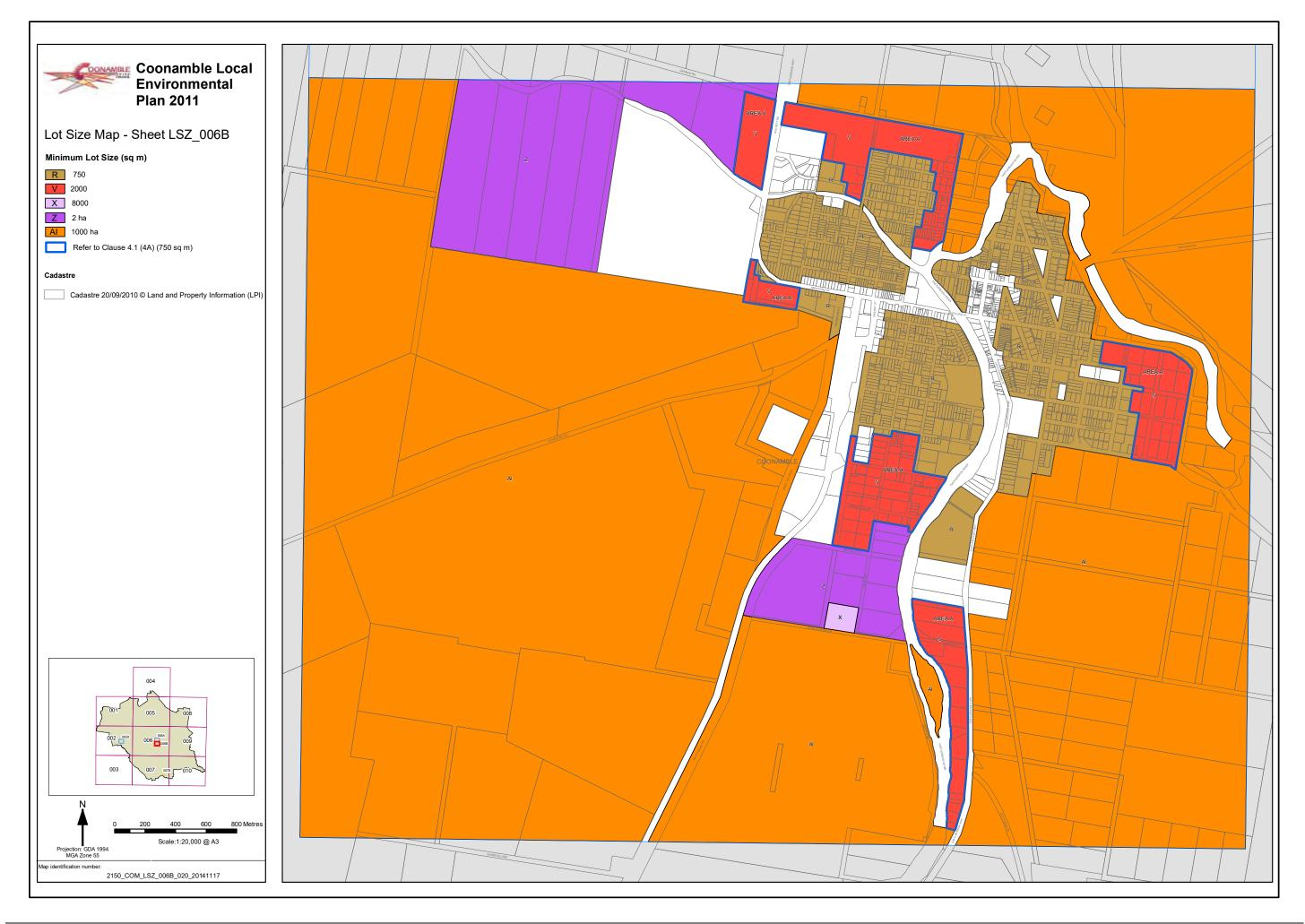


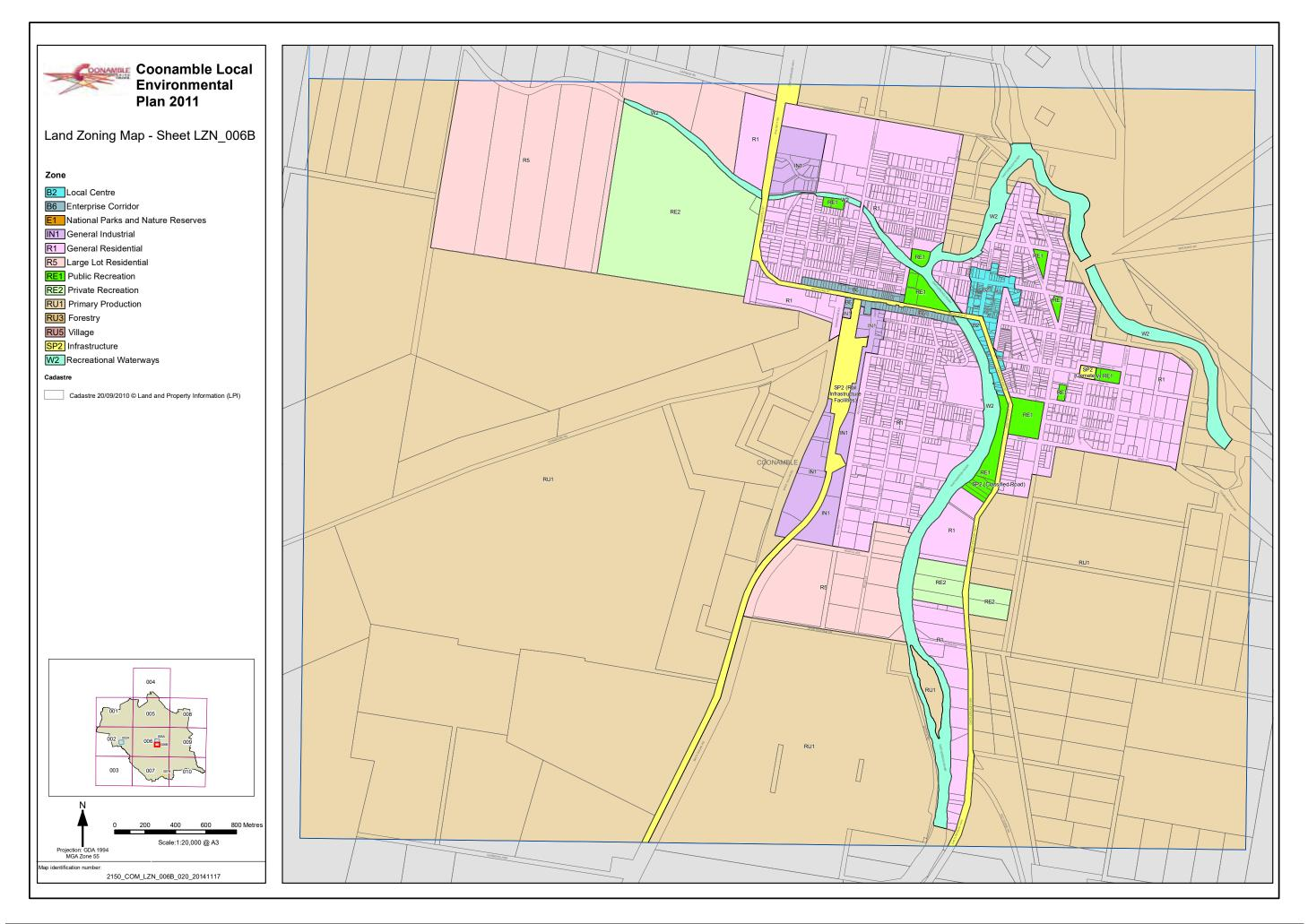
Page Work C Client Project	rder	: 2 of 3 : ES2414382 : SMK CONSULTANTS PTY LTD : Coonamble Artesian & Cultural Exper	ience Site	- 9549 Castlerea	adh Hidhway Coonamble NSW	2829			ALS
Gen	eral Commen								
		used by ALS have been develop	ed from	established int	emationally recognised proc	edures such as those pub	lished by the USEPA API	HA AS and NEPM in I	ouse developed procedures
		ften at the client request.			ennadonany recognised proc				
Where	moisture determinat	ion has been performed, results are repo	orted on a	dry weight basis					
Where	a reported less than	(<) result is higher than the LOR, this m	ay be due	to primary samp	le extract/digestate dilution and	d/or insufficient sample for ana	lysis.		
Where	the LOR of a reporte	d result differs from standard LOR, this	may be du	ie to high moistu	re content, insufficient sample	(reduced weight employed) or	matrix interference.		
When s		ation is not provided by the client, samp	pling dates are shown without a time component. In these instances, the time component has been assumed by the laboratory for processing						
Where	a result is required to	o meet compliance limits the associated	uncertaint	y must be consid	dered. Refer to the ALS Contra	ect for details.			
Key :	LOR = Limit ^ = This res ø = ALS is r	er = CAS registry number from database of reporting ult is computed from individual analyte o tot NATA accredited for these tests. s an estimated value.		-		cal Abstracts Service is a divisi	ion of the American Chemical :	Society.	
Ana	ytical Result	5							
	atrix: SOIL k: SOIL)			Sample ID	24-167-1 South-top and subsoil	24-167-2 West-top and subsoil			
				ling date / time	30-Apr-2024 00:00	30-Apr-2024 00:00			
Com	ound	CAS Number	LOR	Unit	E\$2414382-001	E\$2414382-002			
5.000	211 4.5 (0-3-)				Result	Result			
	2: pH 1:5 (Soils) Value		0.1	pH Unit	7.5	8.8			
	0: Conductivity (1	•5)							
	ctrical Conductivity		1	µS/cm	499	663			
EAO	5. Moisture Conte	ent (Dried @ 105-110°C)							
	isture Content		1.0	%	7.8	10.4			
EG00	5(ED093)T: Total	Metals by ICP-AES							
	enic	7440-38-2	5	mg/kg	<5	<5			
Ca	dmium	7440-43-9	1	mg/kg	<1	<1			
Ch	romium	7440-47-3	2	mg/kg	26	24			
Co	pper	7440-50-8	5	mg/kg	16	15			
Le	ad	7439-92-1	5	mg/kg	10	10			
Nic	kel	7440-02-0	2	mg/kg	27	27			
Zir	c	7440-66-6	5	mg/kg	61	50			
EG03	5T: Total Recove	erable Mercury by FIMS							
2.0.0.	rcury	7439-97-6	0.1	mg/kg	<0.1	<0.1			

36 River Road Coonamble NSW	Preliminary Site Investigation
Page Work Order Client Project	: 3 of 3 : ES2414382 : SMK CONSULTANTS PTY LTD : Coonamble Artesian & Cultural Experience Site - 9549 Castlereagh Highway Coonamble NSW 2829
SMK Consultants	Page 20 of 20

Appendix B Current Maps

Page **26** of **26**





COONAMBLE SHIRE C©UNCIL

PLANNING PROPOSAL Industrial Land PP002/2024

Contents

PRELIMINARY	2
Context	2
Current Zoning and Use	2
PART 1 – OBJECTIVES AND INTENDED OUTCOMES	6
PART 2 – EXPLANATION OF PROVISIONS	6
PART 3 – JUSTIFICATION	6
Section A – The Need for a Planning Proposal	6
Section B – Relationship to the Strategic Planning Framework	7
Section C – Environmental, Social and Economic Impact	16
Section D – Infrastructure (Local, State and Commonwealth)	17
Section E – State and Commonwealth Interests	18
PART 4 – MAPS	19
PART 5 – COMMUNITY CONSULTATION	20
PART 6 – PROJECT TIMELINE	21
APPENDIX A	22
Preliminary Site Investigation	22
Appendix B	23
Current Maps	23

PRELIMINARY

Context

This document is a planning proposal that aims to support the rezoning of Council owned land that is currently zoned RU1 Primary Production but is not currently utilised for agricultural uses. The land is adjacent to existing industrial land and the rail corridor. The primary aim of the planning proposal is to facilitate a joint venture to establish a manufacturing facility in Coonamble to produce U panels, catering to the JV housing project and other commercial endeavours within Coonamble, as well as meeting the demands of neighbouring towns within a 300 to 400km radius.

This strategic collaboration aims to bolster local economic development whilst ensuring the creation of up to 30+ full-time and part-time positions within the factory. In parallel, a comprehensive training program would be implemented, encompassing essential certifications and courses such as forklift operation, working at heights, confined space training, factory management and supervision, Certificate II in Construction and Civil, among others.

Current Zoning and Use

The land is currently zoned RU1 Primary Production. Located on the land is the former Council sheep yards that are no longer in use. To the east of the site is the council depot, GrainCorp silos and rail corridor. To the west is an area of Travelling Stock Route and Crown land. The current and proposed zoning are shown in Figures 2 and 3.

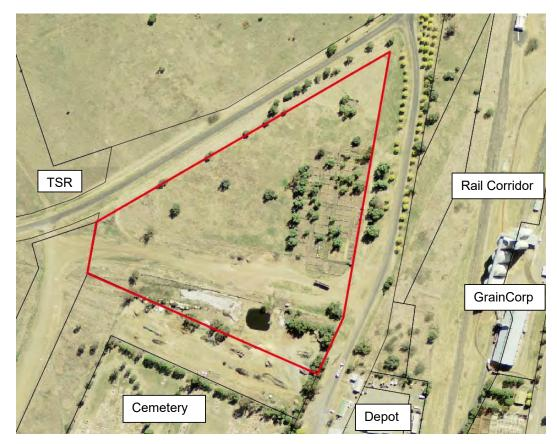


Figure 1: Context Map

Figure 2: Current Land Use Zoning

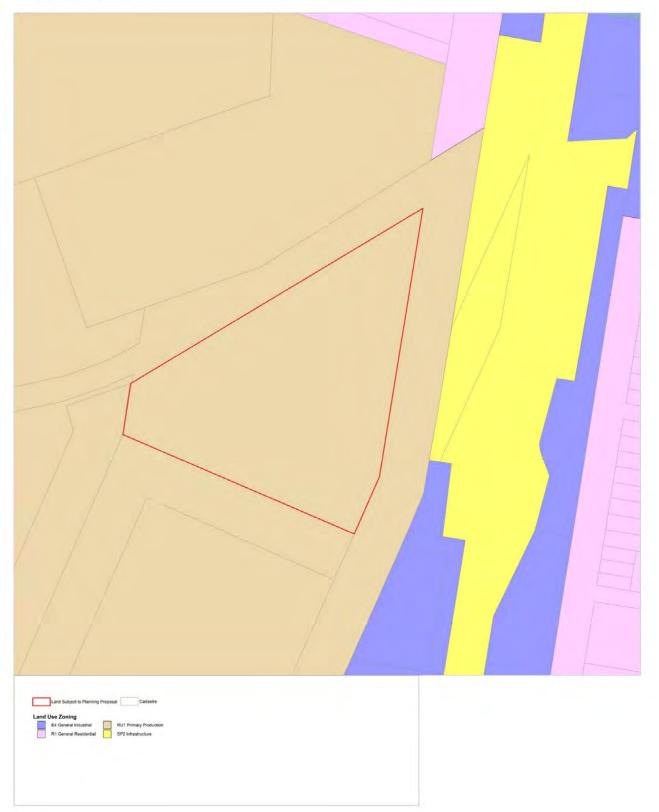
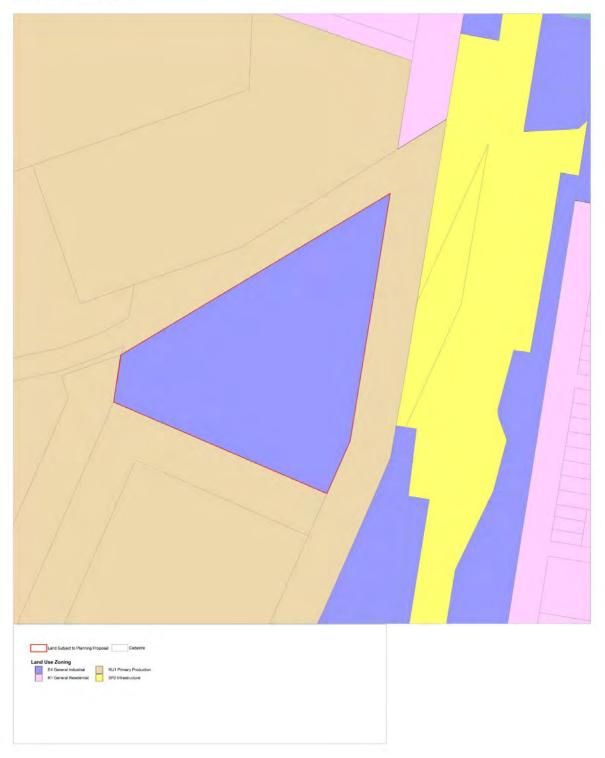


Figure 3: Proposed Land Use Zoning



PART 1 – OBJECTIVES AND INTENDED OUTCOMES

The intended outcome of the instrument proposed by this Planning Proposal is to make amendments to the Coonamble Local Environmental Plan 2011 to facilitate employment opportunities in Coonamble. The proposal will make amendments to map sheet LZN_006B and LSZ_006B.

PART 2 – EXPLANATION OF PROVISIONS

A description and explanation of each of the proposed changes to the Coonamble Local Environmental Plan 2011 is as follows:

- Rezone land being Lot 240 DP754199 from RU1 Primary Production to E4 General Industrial.
- Amend the minimum lot size for subdivision on the land being Lot 240 DP754199 from 1000 hectares to nil.

PART 3 – JUSTIFICATION

Section A – The Need for a Planning Proposal

Is the planning proposal a result of an endorsed LSPS, strategic study or report? The planning proposal is not the result of a LSPS, strategic study or report.

Is the planning proposal the best means of achieving the objectives or intended outcomes, or is there a better way?

An amendment to the LEP is the only reasonable means of achieving the intended outcome. Coonamble Shire Council is endeavouring to attract manufacturing to the town and requires fully-serviced industrial zoned land to facilitate this.

The availability of industrial land is critical for industry and businesses to locate activities and expand their operations. Industrial land plays a crucial role in economic development and serves as the primary location for manufacturing facilities, warehouses, and other industrial operations.

Getting more land will support the growth of various industries, making it a driving force for economic development. Unlike residential or commercial land, industrial land has specific zoning regulations and permits that allow for industrial activities. These regulations ensure efficient use of space and proper infrastructure for industrial operations.

Investing in industrial land will improve economic growth and contribute to the Shire's socioeconomic stability. Industrial land is a fundamental component of urban areas, driving economic progress and supporting various industries. Its strategic use and development are essential for our sustainable growth.

Section B – Relationship to the Strategic Planning Framework

Will the planning proposal give effect to the objectives and actions of the applicable regional or district plan or strategy (including any exhibited draft plans or strategies)? The planning proposal is consistent with the Central West and Orana Regional Plan 2041, in particular, the following objective:

Objective 18

Leverage existing industries and employment areas and support new and innovative economic enterprises.

The town of Coonamble has a limited supply of industrial land available for new economic enterprises. There is no industrial land currently available for sale in Coonamble. Council has been working steadily toward attracting a new and innovative employment opportunities to the local government area that will provide benefit to the town of Coonamble as well as across the region.

Is the planning proposal consistent with a council LSPS that has been endorsed by the Planning Secretary or GCC, or another endorsed local strategy or strategic plan?

Local Strategic Planning Statement

The planning proposal aligns with:

Priority 8 – Promote business and development opportunities.

Action 5 – Work with Government agencies and key stakeholders to develop actions and to oversee and coordinate activities relating to employment opportunities.

To implement this action Council has been working with Government agencies and industry stakeholders to undertake a joint venture to establish a manufacturing facility in Coonamble.

Community Strategic Plan

The planning proposal is consistent with:

Goal 6 of the Community Strategic Plan – Our economy is sustainable, prosperous and diversified – and in particular strategy ED1.1 (8) – Grow our reputation as an LGA of choice to live, work and invest.

Is the planning proposal consistent with any other applicable State and regional studies or strategies?

There are no further applicable State and regional studies or strategies, other than those addressed elsewhere within this planning proposal.

Is the planning proposal consistent with applicable SEPPs?

SEPP Title	Planning Proposal Consistency
SEPP (Biodiversity and Conservation) 2021	Yes - The planning proposal will not prevent the application of the provisions this SEPP.
SEPP (Exempt and Complying Development Codes) 2008	Yes - The planning proposal will not prevent the application of the provisions this SEPP.
SEPP (Housing) 2021	Yes - The planning proposal will not prevent the application of the provisions this SEPP.
SEPP (Industry and Employment) 2021	Yes - Chapter 2 relates to the Western Sydney employment area. Chapter 3 provides development standards for advertising and signage provisions. The planning proposal will not prevent the application of the provisions this SEPP
SEPP (Planning Systems)	Yes – State significant development would not be impacted by the proposed rezoning.
SEPP (Precincts – Central River City) 2021	Yes – Not applicable to the Coonamble LGA.
SEPP (Precincts – Regional) 2021	Yes – Not applicable to the Coonamble LGA
SEPP (Precincts – Western Parkland City) 2021	Yes – Not applicable to the Coonamble LGA
SEPP (Primary Production) 2021	Yes – The planning proposal does affect state significant agricultural land.
SEPP (Resilience and Hazards) 2021	Yes - The potential for the land being contaminated and a site investigation and report has been prepared to support this planning proposal.
SEPP (Resources and Energy) 2021	Yes - The planning proposal will not prevent the application of the provisions this SEPP.
SEPP (Sustainable Buildings) 2022	Yes - The planning proposal will not prevent the application of the provisions this SEPP.
SEPP (Transport and Infrastructure) 2021	Yes - The planning proposal will not prevent the application of the provisions this SEPP.

Is the planning proposal consistent with applicable Ministerial Directions?

Direc	tion	Planning Proposal Consistency			
Focu	Focus Area 1: Planning Systems				
1.1	Implementation of Regional Plans	This direction applies to a relevant planning authority when preparing a planning proposal for land to which a Regional Plan has been released by the Minister for Planning. The planning proposal must be consistent with this regional plan. Coonamble falls under the Central West			
		Orana Regional Plan 2041 Regional Plan. As outlined above in this section of the report, the planning proposal is consistent with the intent of the regional plan, the overall vision, goals, directions and actions.			
1.2	Development of Aboriginal Land Council Land	This direction applies to all land identified on the Land Application Map in chapter 3 of the SEPP (Planning Systems) 2021. There are no areas in the Coonamble LGA mapped on the Aboriginal Cultural Significance Map.			
1.3	Approval and Referral Requirements	This direction applies to planning proposals and aims to ensure LEP provisions encourage the efficient and appropriate assessment of development. The direction requires consent authorities minimise the requirement for concurrence, consultation or referral of development applications to a minister or public authority. The Planning Proposal will facilitate additional development along Quambone Road, which is a classified road. The anticipated impacts resulting from the Planning Proposal are considered to be of minor significance.			
1.4	Site Specific Provisions	The aim of this Planning Proposal is to create additional industrial land to allow for future industrial development to take advantage of emerging stakeholder relationships to generate employment in Coonamble. This direction also requires that a planning proposal must not contain or refer to drawings that show details of the proposed development. It is considered that this planning proposal is consistent with this direction.			
1.4A	Exclusion of Development Standards from Variation	The aim of this direction is to maintain flexibility in the application of development standards by ensuring that exclusions from			

	the application Clause 4.6 of a Standard Instrument Local Environmental Plan.			
	The Planning Proposal does not seek to introduce or alter an existing exclusion to Clause 4.6.			
Focus Area 1: Planning Systems – Place-based				
Parramatta Road Corridor Urban Transformation Strategy	Not applicable to Coonamble LGA.			
Implementation of North West Priority Growth Area Land Use and Infrastructure Implementation Plan	Not applicable to Coonamble LGA.			
Implementation of Greater Parramatta Priority Growth Area Interim Land Use and Infrastructure Implementation Plan	Not applicable to Coonamble LGA.			
Implementation of Wilton Priority Growth Area Interim Land Use and Infrastructure Implementation Plan	Not applicable to Coonamble LGA.			
Implementation of Glenfield to Macarthur Urban Renewal Corridor	Not applicable to Coonamble LGA.			
Implementation of the Western Sydney Aerotropolis Plan	Not applicable to Coonamble LGA.			
Implementation of Bayside West Precincts 2036 Plan	Not applicable to Coonamble LGA.			
Implementation of planning principles for the Cooks Cove Precinct	Not applicable to Coonamble LGA.			
Implementation of St Leonards and Crows Nest 2036 Plan	Not applicable to Coonamble LGA.			
Implementation of Greater Macarthur 2040	Not applicable to Coonamble LGA.			
Implementation of the Pyrmont Peninsula Place Strategy	Not applicable to Coonamble LGA.			
North West Rail Link Corridor Strategy	Not applicable to Coonamble LGA.			
Implementation of the Bays West Place Strategy	Not applicable to Coonamble LGA.			
Implementation of the Macquarie Park Innovation Precinct	Not applicable to Coonamble LGA.			
Implementation of the Westmead Place Strategy	Not applicable to Coonamble LGA.			
Implementation of the Cameillia- Rosehill Place Strategy	Not applicable to Coonamble LGA.			
Implementation of South West Growth Area Structure Plan	Not applicable to Coonamble LGA.			
Implementation of the Cherrybrook Station Place Strategy	Not applicable to Coonamble LGA.			
	Parramatta Road Corridor Urban Transformation Strategy Implementation of North West Priority Growth Area Land Use and Infrastructure Implementation Plan Implementation of Greater Parramatta Priority Growth Area Interim Land Use and Infrastructure Implementation Plan Implementation of Wilton Priority Growth Area Interim Land Use and Infrastructure Implementation Plan Implementation of Glenfield to Macarthur Urban Renewal Corridor Implementation of the Western Sydney Aerotropolis Plan Implementation of Bayside West Precincts 2036 Plan Implementation of planning principles for the Cooks Cove Precinct Implementation of St Leonards and Crows Nest 2036 Plan Implementation of Greater Macarthur 2040 Implementation of Greater Macarthur 2040 Implementation of the Pyrmont Peninsula Place Strategy North West Rail Link Corridor Strategy Implementation of the Bays West Place Strategy Implementation of the Macquarie Park Innovation Precinct Implementation of the Macquarie Park Innovation Precinct Implementation of the Cameillia- Rosehill Place Strategy Implementation of South West Growth Area Structure Plan Implementation of the Cherrybrook			

Focu	Focus Area 2: Design and Place				
At the	At the time of writing this focus area was blank.				
Focu	s Area 3: Biodiversity and Conservat	ion			
3.1	Conservation Zones	The subject land is not located in an environmentally sensitive area or environmental protection zone and therefore this direction is not applicable to the planning proposal.			
3.2	Heritage Conservation	This direction aims to conserve items, areas, objects and places of environmental or indigenous heritage. As outlined in this report there are no items of cultural heritage significance on the subject site or in the vicinity listed under the CLEP 2011 and there are no objects or places of Aboriginal heritage identified in an AHIMS search for the subject site. Accordingly, it is considered that it is unlikely that the planning proposal will impact on items, areas, objects, or places of environmental, cultural or Indigenous heritage. The proposal is consistent with this direction.			
3.3	Sydney Drinking Water Catchments	This direction is not applicable to the Coonamble Shire Council LGA.			
3.4	Application of C2 and C3 Zones and Environmental Overlays in Far North Coast LEPs	The subject site is not zoned C2 or C3 and therefore this direction is not applicable.			
3.5	Recreation Vehicle Areas	The subject site is not located within a conservation area, near a beach or dune area. The planning proposal is to facilitate rezoning of land for industrial purposes and no recreational vehicle areas are proposed.			
3.6	Strategic Conservation Planning	This direction applies to areas of high biodiversity value that are mapped as avoided land or land that is within a strategic conservation area in <i>State</i> <i>Environmental Planning Policy (Biodiversity</i> <i>and Conservation 2021.</i> The subject land is not mapped as avoided land and is not within a strategic conservation area. Therefore this direction is not applicable.			
3.7	Public Bushland	This direction does not apply to the Coonamble LGA.			
3.8	Willandra Lakes Region	This direction does not apply to the Coonamble LGA.			
3.9	Sydney Harbour Foreshores and Waterways Area	This direction does not apply to the Coonamble LGA.			

3.10	Water Catchment Protection	The subject site is not located in a drinking water catchment area, accordingly this direction does not apply.				
Focu	Focus Area 4: Resilience and Hazards					
4.1	Flooding	The subject site is not mapped as flood prone land.				
4.2	Coastal Management	The subject site is not in a coastal zone.				
4.3	Planning for Bushfire Protection	The subject site is not mapped as bushfire prone land in the Coonamble Shire.				
4.4	Remediation of Contaminated Land	As outlined under <i>State Environmental</i> <i>Planning Policy (Resilience and Hazards)</i> <i>2021,</i> agricultural activities are listed in table 1 as an activity which may cause contamination. Contamination and the SEPP (formally SEPP 55) has been addressed in a preliminary site investigation and it is concluded that the land is suitable for its intended use. The report is attached in Appendix A.				
4.5	Acid Sulfate Soils	There are no Acid Sulfate Soils in the Coonamble LGA.				
4.6	Mine Subsidence and Unstable Land	The subject land is not located in mine subsidence area within the meaning of the <i>Coal Mine Subsidence Compensation Act</i> 2017.				
Focu	s Area 5: Transport and Infrastructure	e				
5.1	Integrating Land Use and Transport	This direction requires all planning proposals which will create, alter or remove a provision relating to urban land including land zoned for employment uses. This direction requires consistency to the aims, objectives and principles of: (a) Improving Transport Choices – Guidelines for planning and development (b) The Right Place for Business and Services – Planning Policy Further commentary regarding consistency with these guidelines is provided below.				
5.2	Reserving Land for Public Purpose	There is no public open space identified for the subject site nor is any proposed.				
5.3	Development Near Regulated Airports and Defence Airfields	The subject site is located approximately 2 kilometres from the Coonamble airport and is not mapped as being in an airport buffer or zone.				
5.4	Shooting Ranges	There are no shooting ranges located in proximity to the subject land.				

Focu	s Area 6: Housing		
6.1	Residential Zones	The subject land is currently zoned RU1 Primary Production and it is not proposed to rezone the land for residential uses. This direction is not applicable.	
6.2	Caravan Parks and Manufactured Home Estates	The proposal does seek to amend provisions relating to caravan parks or manufactured home estates (MHEs). Caravan Parks and MHEs are prohibited in the E4 General Industrial zone.	
Focu	s Area 7: Industry and Employment		
7.1	Employment Zones	This direction requires all planning proposals which will affect land within and existing or proposed employment zone. This planning seeks to rezone land E4 General Industrial, therefore this direction is applicable. The objectives of the direction are discussed below.	
7.2	Reduction in non-hosted short-term rental accommodation period	This direction is only applicable to Byron Shire Council.	
7.3	Commercial and Retail Development along the Pacific Highway, North Coast	This direction applies to land within North Coast LGAs that are traversed by the Pacific Highway.	
Focu	s Area 8: Resources and Energy		
8.1	Mining, Petroleum Production and Extractive Industries	Mining, petroleum production and extractive industries are permissible in the E4 zone of the Coonamble LEP. The planning proposal is consistent with this direction.	
Focu	s Area 9: Primary Production		
9.1	Rural Zones	The planning proposal seeks to rezone land from RU1 Primary Production to E4 General Residential. The area land proposed to be rezoned is approximately 7.8 hectares and is located adjacent to SP2 Rail Infrastructure facilities and existing E4 zoned land. The land is owned by Coonamble Shire Council and is not used for the purposes of agriculture. There is currently a truck wash facility and disused sheep saleyards on land. While the planning proposal is inconsistent with this direction the inconsistency is considered to be of minor significance.	
9.2	Rural Lands	The planning proposal seeks to rezone land from RU1 Primary Production to E4 General Residential. The area land	

		proposed to be rezoned is approximately 7.8 hectares and is located adjacent to SP2 Rail Infrastructure facilities and existing E4 zoned land. The land is owned by Coonamble Shire Council and is not used for the purposes of agriculture. There is currently a truck wash facility and disused sheep saleyards on land. While the planning proposal is inconsistent with this direction the inconsistency is considered to be of minor significance.
9.3	Oyster Aquaculture	The Coonamble LGA is not located within a 'Priority Oyster Aquaculture Area'.
9.4	Farmland of State and Regional Significance on the NSW Far North Coast	This direction is not applicable to the Coonamble LGA.

Commentary

Direction 5.1 – Integrated Land Use and Transport

Improving Transport Choices – Guidelines for Planning and Development (DUAP 2001)

The guideline embodies the critical objectives of:

- Reducing the growth in vehicle kilometres travelled (VKT);
- Improving air quality and reducing greenhouse gas emissions;
- Building more compact cities; and
- Promoting economic development and creating jobs.

The guidelines set out 10 principles of accessible development, which encourage and support development that is highly accessible by walking, cycling and public transport.

The guideline focuses on improved modes of transport which do not involve the use of private motor vehicles but, given the Coonamble population and settlement pattern it is not considered that this guideline is relevant to this proposal.

The Right Place for Business and Services (DUAP 2001)

The aims of this guideline are to ensure that:

- There are development opportunities in centres for businesses and services;
- Community investment in infrastructure is protected;
- Investor confidence in centres in maintained.

The guideline aims to reduce the need for trip generating development by grouping services and businesses in the one area and having available public transport. The subject land is located in proximity to other industrial land uses, however, there are no public transport services available in Coonamble. Given the small population this is unlikely to change in the immediate future.

Direction 7.1 Employment Zones

The objectives of Direction 7.1 Employment Zones are:

- (a) Encourage employment growth in suitable locations
- (b) Protect employment land in employment zones, and
- (c) Support the viability of identified centres.

The planning proposal will provide additional industrial land to enable Coonamble Shire Council to attract industrial and manufacturing opportunities to the town of Coonamble. There is insufficient suitably zoned land available to facilitate future development.

Section C – Environmental, Social and Economic Impact

Is there any likelihood that critical habitat or threatened species, populations or ecological communities, or their habitats, will be adversely affected because of the proposal?

The planning proposal is unlikely to result in any significant impact to critical habitat or threatened species, populations or ecological communities or their habitats. The subject area is cleared of significant vegetation and the lands previous use for as sheep yards has left the land is a disturbed state.

There have been no endangered or critically endangered species know to occur on the land. The figure 4 identifies flora and fauna sightings on and near the site.

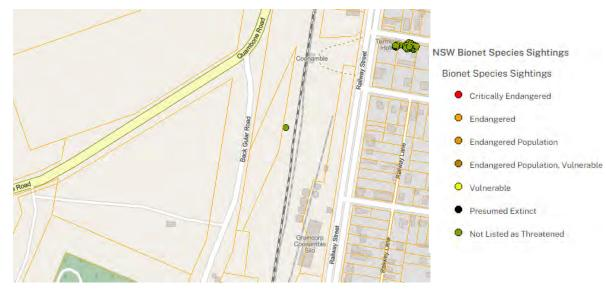


Figure 4: NSW Bionet Species Sightings

Are there any other likely environmental effects of the planning proposal and how are they proposed to be managed?

The planning proposal is unlikely to result in any environmental effects.

Has the planning proposal adequately addressed any social and economic effects?

There will be a positive social and economical effect for the Coonamble community from the planning proposal through the provision of industrial land that has the potential to increase employment opportunities and subsequently lead to population growth. This will result in an increase in both community and commercial services for Coonamble as well as increased investment in the local community through subdivision and industrial development.

Section D – Infrastructure (Local, State and Commonwealth)

Is there adequate public infrastructure for the planning proposal?

Water and sewer infrastructure is available in the vicinity of the site as shown in Figure 5. Subsequent development of the subject site will include the extension of the existing infrastructure to service the use and development of the land for industrial development.



Figure 5: Location of Instructure

Section E – State and Commonwealth Interests

What are the views of state and federal public authorities and government agencies consulted in order to inform the Gateway determination?

It is not considered that the amendments proposed via this planning proposal would conflict with any State or Commonwealth interests. The formal views of the State and Commonwealth public authorities would be ascertained following the Gateway determination.

PART 4 – MAPS

The planning proposal seeks to amend the following maps:

Land Zoning Map: LZN_006B

Lot Size Map: LSZ_006B

The current maps have been attached to this planning proposal in Appendix B.

PART 5 – COMMUNITY CONSULTATION

In accordance with Section 3.33(2)(e) of the *Environmental Planning and Assessment Act* 1979, community consultation will be required to be undertaken.

The proposed consultation strategy for this planning proposal will include:

- Written notification to adjoining landowners
- Notification of the proposal on Council's website
- Notification of the proposal on the Planning Portal
- Consultation will relevant Government departments and agencies, service providers and other key stakeholders as determined in the Gateway determination
- Static displays of the Planning Proposal and supporting material in Council's administration building.

At the conclusion of the public exhibition period Council staff will consider submissions made with respect to the Planning Proposal and prepare a report to Council.

It is considered unlikely, at this stage, that any public hearing would be required under the relevant provisions of the *Environmental Planning and Assessment Act 1979*.

PART 6 – PROJECT TIMELINE

MILESTONE	TIME FRAME
Consideration by council	December 2025
Council decision	December 2025
Gateway determination	January 2025
Pre-exhibition	February 2025
Commencement and completion of public exhibition period	March 2025
Consideration of submissions	April 2025
Post-exhibition review and additional studies	May 2025
Submission to the department for finalisation	June 2025
Gazettal of LEP amendment	July 2025

APPENDIX A Preliminary Site Investigation SMK consultants

surveying – irrigation – environmental – planning ABN 63 061 919 003 39 Frome Street PO Box 774 Moree NSW 2400 Ph 02 6752 1021 Fax 02 6752 5070 ptaylor@smk.com.au



Old Sheep Yards 54 Back Gular Road Coonamble NSW 2829

Preliminary Site Investigation

Conseth Solutions Unit 4/72 River Street, Dubbo NSW 2830

May 2024

Copyright © 2024 SMK Consultants Pty Ltd. All rights reserved.

This document has been prepared by SMK Consultants Pty Ltd and is protected under copyright law. No part of this publication may be reproduced, stored in a retrieval system, or transmitted in any form or by any means, electronic, mechanical, photocopying, recording, or otherwise, without prior written permission from SMK Consultants Pty Ltd.

All images and diagrams contained herein remain the exclusive property of SMK Consultants Pty Ltd and may not be used or reproduced without permission.

SMK CONSULTANTS surveying – irrigation – environmental – planning ABN 63 061 919 003

ii

DOCUMENT CONTROL			
Project Name	Preliminary Site Investigation		
	Old Sheep Yards		
Proponent	54 Back Gular Road,		
	Coonamble NSW 2829		
Project Reference	24-166		
Report Number	24-166PSI		
Prepared for	Conseth Solutions, Unit 4/72 River St, Dubbo NSW 2830. Contact: Jack Browne Email: jack@conseth.com.au Tel: +61 458 687 622		
Prepared by	SMK Consultants 39 Frome Street Moree, NSW 2400		
Contact	Peter Taylor ptaylor@smk.com.au 02 6752 1021		
	Author		
	Bruno Nevekolo		
Name	Bruno Nwokolo BSc., MSc. LAA		
Position	Environmental Consultant - Licenced Asbestos Assessor		
Company	SMK Consultants		
	Reviewed by:		
	Peter Taylor		
Name	Peter Taylor BSC. MEIANZ CIAG LAA		
Position	Environmental Scientist- Licenced Asbestos Assessor		
Company	SMK Consultants		

Revision History				
Version Number	Date	Authority	Details	
0	May 2024	P. Taylor	Issued to Client	

iii

Item 10.10 - Annexure 2

		liminary Site Investig
	CONTENTS	
1 Int 1.1	roduction	
	Objective	
1.2	Scope of work	
2 The 2.1	e Site Site Details	
2.2	Land Use	
2.3	Site Condition	
2.4	Site History	
2.4	-	
3 Re	corded Contamination Issues	
3.1	Contaminated Land Record	
3.2	Protection of the Environment Operations Act (POEO) Public Register.	
3.3	Acid Sulfate soil	
4 Co	nceptual Site Model	
4.1	Contaminants of Concern	
4.2	Migration Pathways	
4.3	Human and Ecological Receptors	
	npling and Analysis and Plan	
5.1	Sample Program	
5.2	Quality Assurance and Quality Control	
	opted Assessment Criteria Id and Analytical results	
7.1	Field Results	
7.2	Laboratory Results and Analysis	
8 Dis	cussion	
	nclusions	
	nitations	
	liography ix 1 – Standard Sampling Procedure	
	ix 2 – Certificate of Analysis for Soil Samples	
Figure	1: 1961 Historic Aerial Photo of the property	
	1990 Historic Aerial Photo of the property	
0	: 1996 Aerial Photo of the property	
	: Investigation Plan : Suspected sheep dip	
	: Leaking stock watering trough.	
TT 1 1 - 1		
Table 1:	Risk Assessment Table	
Table 2: Table 3	: Summary of soil analysis with NEPM 2013 HIL D - Commercial/Ind	

54 Back Gular Road Coonamble NSW

Preliminary Site Investigation

1 Introduction

Conseth Solutions engaged SMK Consultants to undertake a preliminary site investigation for the proposed development and subdivision of the land at the Old Sheep Yard. The land is located at 54 Back Gular Road Coonamble. The property is located on Lot 240 Deposited Plan 754199.

The property is zoned RU1: Primary Production under the Coonamble Local Environmental Plan 2011.

As part of the Council's requirement to obtain development consent for the proposal, a preliminary site investigation is required to identify any contamination constraint present at the site.

SMK consultants inspected the site on the 30th of April 2024 to visually identify any contaminants present at the site and to collect samples for laboratory analysis. The site assessment and laboratory results will aid in determining the presence of any contamination constraints that may impact the proposed development of residential buildings on the immediate property.

This report presents the field and laboratory results, analysis, and recommendations of this investigation.

1.1 Objective

The preliminary site investigation aims to determine whether the site has any contamination constraints that could affect the proposed development and subdivision of the land.

1.2 Scope of work

The scope of works adopted for this investigation follows the NSW EPA Guideline for Consultants Reporting on Contaminated Sites (2020).

The primary scope of work involved the following steps:

- ➤ Desktop assessment of available information about the site;
- ➤ Review of historical aerial photographs of the property and surrounds;
- Onsite assessment of visible landscape to identify any potential contamination concerning historical activity on site;
- ➤ Risk assessment of the previous land use;
- > Sampling of soils to determine whether contamination is present;
- ➤ Analysis of samples by a NATA accredited Laboratory;
- ➤ Review of results to compare relevant threshold levels for analytes;
- > Preparation of a Preliminary Site Investigation Report to outline the investigation.

The activities undertaken to achieve the above objectives are reported and discussed in the following sections.

2 The Site

2.1 Site Details

The site is located on Lot 240 Deposited Plan 754199. The property address is 54 Back Gular Road Coonamble. The land is in the western part of Coonamble town. The land is zoned RU1: Primary Production under the Coonamble Local Environmental Plan 2011.

The subject site includes an area of approximately 7.99 hectares. The proposal is expected to disturb mostly the centre and western parts of the site measuring about 1.29 hectares as outlined in Figure 4. The proposed development site is bounded by the old sheep yards along Gular Road on the east, Quambone Road on the north and west, and a gravel road linking Gular Road and Quambone Road on the south.

SMK Consultants

Page 5 of 25

54 Back Gular Road Coonamble NSW

Preliminary Site Investigation

2.2 Land Use

Part of the site supports the abandoned sheep yards along Back Gular Road. The site has historically supported Coonamble Shire's sheep yards. Local history indicates that the yards had not been used since about 2005 and in 2022, Council accepted a proposal to dismantle the yards. The majority of the sheep yard structures were removed as a result of this decision.

Use of the sheep yards involved trucking of sheep to the facility for sale through the sheep pens. Large open paddocks were included in the facility which allowed sheep to be fed outside of the sale pens or held for a short period prior to trucking from the site.

2.3 Site Condition

The land is currently used for grazing of horses. The pastures within the site appear to include a mix of native and introduced grass species. All sections of the site are currently heavily grazed or slashed to keep the grass short. The site gradient is flat.

A leaking stock watering trough was identified on the northeastern part of the site. A minor amount of the original infrastructure remains onsite.

2.4 Site History

An aerial photograph search was conducted for the site and the local area. The aerial photographs of the location on the NSW historical imagery website and publicly available Google Earth images include images from 1961, 1970,1990, 1995, 1996, 2006, 2010, 2014, 2016, 2018, 2020, 2021, 2023, and 2024.

The NSW historic aerial imagery did not show any other aerial photo of the site before 1961.

The 1961 historical imagery revealed some buildings and other developments within the suburb of the subject site which appears to be the date of the subdivision and development of this part of Coonamble. The 1961 to 2024 Historic Aerial Photos and Google Earth images revealed no development on the subject site except for the old sheep yard which shares boundaries with the eastern part of the site. The aerial imagery established that the entire property was used for agricultural purposes including pasture production, which is considered unlikely to have any significant soil contamination implications on the site.

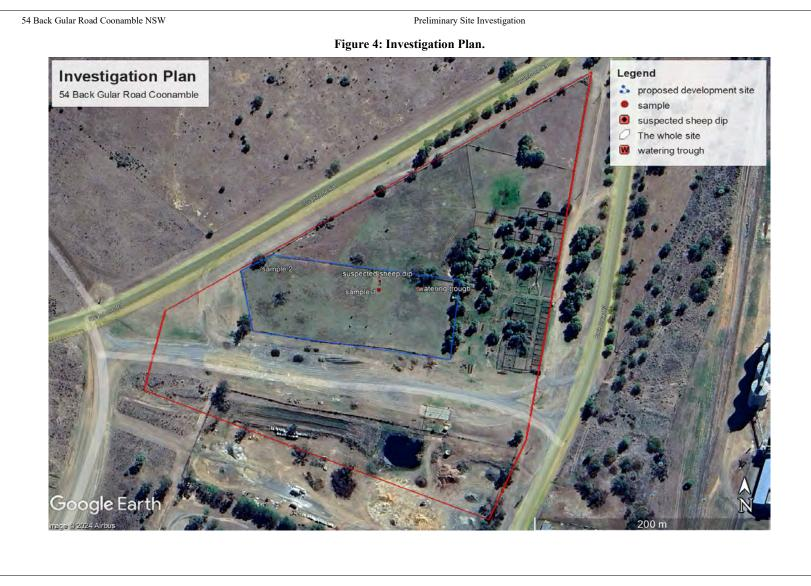
No dip sites or other structures were evident in the historic photos. No areas of bare soil are present in the images, other than an occasional cultivation of the paddock. No areas of active use such as a horse or sheep yard are evident.

SMK Consultants

Page 6 of 25







SMK Consultants

Page 9 of 25

Preliminary Site Investigation

2.4.1 Areas of Environmental Concern

The following describes potential contamination risks that could be present on the site due to site history and risks associated with land use on and off the property.

Table 1. Risk Assessment Table

		Table 1, Kisi	11350551	
Location	Material Status	Potential Concern	Risk Class	Comment
	Residual contamination risk	Heavy metals	Low	There is a possibility of surface contamination due to past activities on the property or runoff from nearby property
Vacant Land	Surface contamination	Asbestos	Low	Asbestos waste can be stored/dumped on vacant land before disposal at a landfill and is often left on site due to the cost of disposal
		Contaminated soil	Low	Vacant land is often used to store fill material which may contain other waste

3 Recorded Contamination Issues

3.1 Contaminated Land Record

A search on the NSW EPA contaminated land register was conducted at the time of preparing this report and no contamination record for the site was found in the register.

3.2 Protection of the Environment Operations Act (POEO) Public Register

A search on the POEO public register was conducted for environmental protection licences, applications, notices, audits, pollution studies, and reduction programs. No result was found for this site. The site does not require an environmental protection licence.

3.3 Acid Sulfate soil

There are no acid sulphate soils in the Coonamble region and the subject site is not considered to have any existing salinity issues.

4 Conceptual Site Model

A Conceptual Site Model (CSM) aims to provide a concept for the planning of a site contamination investigation based on site history, risk assessment, and location of the land. The concept includes potential sources of contamination and potential pathways for this contamination to cause an environmental problem.

The following provides an assessment of the risk of activities on the subject site.

4.1 Contaminants of Concern

Contaminants of potential concern for the site include heavy metals and pesticides associated with agricultural land, vacant land, and rural activities. These would include lead from paints and batteries, copper from a range of treatments, cadmium from paints, and other common metals. These would be key indicators of potential contamination.

4.2 Migration Pathways

The primary health risks for contaminants from this site are dermal contact, cross-contamination, inhalation, and ingestion of particulates when in contact with surface soil. This would be critical for development if there is access to the natural ground surface. The secondary migration pathways from this site would be via leaching into groundwater and stormwater runoff from the site.

Preliminary Site Investigation

4.3 Human and Ecological Receptors

Receptors include workers, site visitors, trespassers, future owners/occupiers, and adjacent properties. Ecological receptors exposed to runoff from this site into Castlereagh River would include swamps, fish, and other aquatic lives in the river.

5 Sampling and Analysis and Plan

5.1 Sample Program

A Preliminary Site Investigation was undertaken on the 30th of April 2024. The subject site was visually assessed for visible topsoil contamination and other potential contaminants. The purpose of the inspection was to identify any material or objects of environmental concern present on the site. If materials of concern or unexplained bare ground or dead vegetation were present, the inspection was to involve sampling of the soil and further investigation of the source of the material and the potential extent of the contamination.

The pattern and number of samples to be obtained would be determined by the presence of contamination at the site. If minor contamination is suspected, judgmental sampling patterns would be used to target the contamination. If extensive contamination were identified, this would trigger a Detailed site investigation (DSI) and a pattern of sampling would be adopted from *NSW EPA Sampling Design part 1 - application, Contaminated Land Guidelines (2022)* which determines the number of samples, depth of samples, and requirements for re-sampling.

Based on the condition of the site, a judgmental sampling pattern was adopted. Figure 4 shows the locations chosen for sampling. Table 2 describes the soil sampling sites. The selection of the sampled locations was based on site observations, surface water runoff, which moves toward the east of the property, and locations with no or little vegetation.

The two soil samples were taken from the centre of the site (24-166-1) and west edge (24-166-2) of the site using a combination of hand tools and a hand-drill. The soil samples were taken as discrete samples from the sampling locations. All the soil samples were taken using nitrile gloves to avoid cross-contamination of the sample by the sampler. The samples were labelled and placed in prepared sample bottles.

The test parameters chosen for the soils obtained from the site include common heavy metals (As, Cd, Cr, Cu, Ni, Pb, Zn, Hg), Pesticides, pH, and EC.

Two soil sample sites were identified (see Figure 4).

The samples were sent to a NATA Accredited Laboratory for analysis. A description of the samples is presented in the following table.

SMK Sample Number	Sample Description	Assessed parameters
24-166-1	Centre - top and subsoil	Heavy metals, Pesticides, pH, and EC.
24-166-2	West - top and subsoil	Heavy metals, Pesticides, pH, and EC.

Table 2: Sample identification and description

5.2 Quality Assurance and Quality Control

The sampling was undertaken following SMK Consultants' standard protocol as presented in Appendix 1. This ensures thorough decontamination of all field equipment before and during sampling.

Quality control of sample analysis is achieved by using a NATA-accredited laboratory. These laboratories follow ASTM standard methods which are supported by internal duplicates and blanks, surrogate spikes, and matrix spikes. ALS Laboratories provides the details of surrogates and spikes,

Preliminary Site Investigation

percentage recoveries of surrogates and spikes used, as well as instrument detection limits within the certificate of analysis.

Field observations are also compared with laboratory results. If inconsistencies are detected, resampling and re-analysis of a sample is undertaken.

6 Adopted Assessment Criteria

The National Environmental Protection Measure 2013 (NEPM) provides a nationally consistent approach for the assessment of site contamination. NEPM presents parameters for a range of soil parameters and contaminants thresholds in the soil before they have the potential to affect health or the environment. The guideline values or site criteria are referred to as Health-Based Screening Levels (HSL's) and Groundwater Investigation Levels (GIL's). NSW EPA and National Authorities have prepared other similar documents to provide additional threshold levels for contaminants.

Schedule B (1) – Guidelines on Investigation Levels for Soil and Groundwater (NEPC 2011) were used to establish the appropriate threshold levels for contamination on this site.

The proposed development on the site is characterised to have an intended land use of Commercial/ industrial D (HIL D) by Table 1A (1) Health Investigation levels for soil contaminants. The HIL D -'Commercial/industrial D, criteria are for premises such as shops, offices, factories, and industrial sites.

This is the least stringent classification for a site when compared to other classifications such as Residential A, Residential B, and Recreational¹ C Health-based investigation levels.

7 Field and Analytical results

7.1 Field Results

The assessed part of the site includes only the portions within the blue-marked area as outlined in Figure 4 and its boundaries with the surrounding properties.

The site shares boundaries with commercial property with the old sheep yard on the east along Back Gular Road, Quambone Road on the west, and a truck wash on the south.

Most of these adjoining properties involve agricultural land use and do not include any light industries. No potential offsite sources of contamination were observed during the site inspection.


This site slopes from northeast to southwest. The slope is not significant and property could be defined as relatively flat.

A site walkover of the subject site identified a structure which may have been a sheep dip on the north of the site as shown in Figure 4. A soil sample was taken for laboratory analysis from the surrounds of this sheep dip area.

SMK Consultants

Page 12 of 25

Preliminary Site Investigation



The inspection of the northeastern part of the site identified an old toilet block adjacent to the eastern boundary and a leaking watering trough on the northern boundary of the site. The soil around the leaking watering trough area was waterlogged due to the continuous overflow of water from the watering system. No issues of contamination were identified in the area other than soil saturation.



Figure 6: Leaking stock watering trough.

No building waste or stockpiled material was identified at the site. Other materials present at the site include discarded used tyres and scrap metals.

No hazardous material or hydrocarbon was stored on the site.

In general, no activity or physical indication of any significant pollution or contamination was visually identified on the site.

Based on field inspections, two representative soil samples were obtained from the site for laboratory analysis. Sample 1 was taken from the northern section of the site close to the suspected sheep dip. Sample 2 was taken from the western section of the property to assess contaminants from runoff originating from the sheep yard site and neighbouring properties.

Preliminary Site Investigation

7.2 Laboratory Results and Analysis

A summary of the laboratory analysis is presented in the following Table. The HIL contaminant threshold levels for the criteria adopted for this site are included in the table. The locations identified are shown in Figure 4.

The selected Health Based Investigation level adopted for this site is Level D – Commercial/industrial D (HIL-D). Land use under this classification includes premises such as shops, offices, factories, and industrial sites.

This HIL-D is less stringent than HIL A, B, and C for Residential and Recreational land use respectively. The published HIL levels are included in Table 4 to compare the results for the two soil samples.

The Certificates of Analysis for these results are presented in Appendix 2.

Table 3: Summary of soil analysis with NEPM 2013 HIL D - Commercial/Industrial D Threshold Criteria

			HIL D-		
	TT . •4	LODI	Commercial/	24.177.1	24.1/(2
Analyte	Unit	LOR ¹		24-166-1	24-166-2
			Industrial D		
Depth	mm		-	00-300mm	00-300mm
EA055: Moisture Content (Dried @					
105-110°C)					
Moisture Content		1.0	-	5.8	7.7
EA002: pH 1:5 (Soils)					
pH Value		0.1	-	7.2	7.8
EA010: Conductivity (1:5)					
Electrical Conductivity @ 25°C		1	-	58	91
EG005(ED093) T: Total Metals by ICP-					
AES					
Arsenic	mg/kg	5	3000	<5	<5
Cadmium	mg/kg	1	800	<1	<1
Chromium	mg/kg	2	3000	9	15
Copper	mg/kg	5	250000	7	10
Lead	mg/kg	5	1500	<5	<5
Nickel	mg/kg	2	4000	11	17
Zinc	mg/kg	5	400000	25	33
EG035T: Total Recoverable Mercury					
by FIMS					
Mercury	mg/kg	0.1	4000	< 0.1	< 0.1
EP068A: Organochlorine Pesticides (OC)					
alpha-BHC	mg/kg	0.05	NL	< 0.05	< 0.05
Hexachlorobenzene (HCB)	mg/kg	0.05	NL	< 0.05	< 0.05
beta-BHC	mg/kg	0.05	NL	< 0.05	< 0.05
gamma-BHC	mg/kg	0.05	NL	< 0.05	< 0.05
delta-BHC	mg/kg	0.05	NL	< 0.05	< 0.05
Heptachlor	mg/kg	0.05	50	< 0.05	< 0.05
Aldrin	mg/kg	0.05	NL	< 0.05	< 0.05
Heptachlor epoxide	mg/kg	0.05	50	< 0.05	< 0.05
Total Chlordane (sum)	mg/kg	0.05	560	< 0.05	< 0.05
trans-Chlordane	mg/kg	0.05	NL	< 0.05	< 0.05
alpha-Endosulfan	mg/kg	0.05	NL	< 0.05	< 0.05
cis-Chlordane	mg/kg	0.05	NL	< 0.05	< 0.05
Dieldrin	mg/kg	0.05	NL	< 0.05	< 0.05
4.4`-DDE	mg/kg	0.05	NL	< 0.05	< 0.05

SMK Consultants

Page 14 of 25

54 Back Gular Road Coonamble NSW				Preim	ninary Site Inves
Analyte	Unit	LOR ¹	HIL D- Commercial/ Industrial D	24-166-1	24-166-2
Endrin	mg/kg	0.05	100	< 0.05	< 0.05
Endosulfan (sum)	mg/kg	0.05	2000	< 0.05	< 0.05
beta-Endosulfan	mg/kg	0.05	NL	< 0.05	< 0.05
4.4`-DDD	mg/kg	0.05	NL	< 0.05	< 0.05
Endrin aldehyde	mg/kg	0.05	NL	< 0.05	< 0.05
Endosulfan sulfate	mg/kg	0.05	NL	< 0.05	< 0.05
EP068B: Organophosphorus Pesticides (OP)					
Dichlorvos	mg/kg	0.05	NL	< 0.05	< 0.05
Demeton-S-methyl	mg/kg	0.05	NL	< 0.05	< 0.05
Monocrotophos	mg/kg	0.2	NL	<0.2	< 0.2
Dimethoate	mg/kg	0.05	NL	< 0.05	< 0.05
Diazinon	mg/kg	0.05	NL	< 0.05	< 0.05
Chlorpyrifos-methyl	mg/kg	0.05	170	< 0.05	< 0.05
Parathion-methyl	mg/kg	0.2	NL	<0.2	< 0.2
Malathion	mg/kg	0.05	NL	< 0.05	< 0.05
Fenthion	mg/kg	0.05	NL	< 0.05	< 0.05
Chlorpyrifos	mg/kg	0.05	NL	< 0.05	< 0.05
Parathion	mg/kg	0.2	NL	<0.2	< 0.2
Pirimphos-ethyl	mg/kg	0.05	NL	< 0.05	< 0.05
Chlorfenvinphos	mg/kg	0.05	NL	< 0.05	< 0.05
Bromophos-ethyl	mg/kg	0.05	NL	< 0.05	< 0.05
Fenamiphos	mg/kg	0.05	NL	< 0.05	< 0.05
Prothiofos	mg/kg	0.05	NL	< 0.05	< 0.05
Ethion	mg/kg	0.05	NL	< 0.05	< 0.05
Carbophenothion	mg/kg	0.05	NL	< 0.05	< 0.05
Azinphos Methyl	mg/kg	0.05	NL	< 0.05	< 0.05

Notes:

 LOR = Limit of Reporting
 HSL for arsenic assumes 70% oral bioavailability. Site-specific bioavailability may be important and should be considered were proper.

Page 15 of 25

Preliminary Site Investigation

8 Discussion

The two soil samples (24-166-1 and 24-166-2) were obtained from the subject site during this investigation and were assessed for a range of standard heavy metals, pH, pesticides and Electrical conductivity.

The standard range of metals provides an initial indicator of contamination as these metals are common to many products. The pH provides an indication of contamination concerning a specific contaminant that may lower or raise the pH outside acceptable standards. Electrical conductivity provides an overall indicator as to whether some form of contamination or saline product is present in the soil to indicate some pollution.

The analytical results of the two soil samples returned a record of 7.2 and 7.8 pH levels respectively. This is considered normal.

Electrical conductivity levels of 58 and 91μ S/cm were recorded in the two soil samples respectively. This is considered normal and therefore the soils can be considered as non-saline. The results suggest that no significant contaminants are present in the soil.

The results for metals show normal background levels for Arsenic, Cadmium, Chromium, Copper, Lead, Nickel Zinc, and Mercury. Some of the parameters were recorded at the limit of recording and therefore it is suspected that no such contaminant was contained within the samples.

The metals included arsenic which was a common ingredient in sheep dip products. The level of arsenic in the samples was not elevated above normal background levels.

The results for pesticides were recorded at the limit of recording. No spikes of chemical product associated with pesticides were present. As a result, it is presumed that the samples did not have any such contaminants.

9 Conclusions

The preliminary site investigation at 54 Back Gular Road in Coonamble identified no area or material of concern on the subject site.

All analytical results for the soils sampled were below Health Investigation Levels D (Commercial/Industrial D) Threshold Criteria, which was adopted for the site based on the proposed subdivision of the land and the use of the land for commercial/Industrial development.

The site condition, past, and current site activities described in this PSI indicate a low potential for any contamination that may impact the intended subdivision of the land and the use of this property for commercial/Industrial l purposes.

Based on the desktop search, laboratory results, and the inspection of the environmental condition of 54 Back Gular Road Coonamble, the site is considered suitable for the proposed subdivision and the development of a commercial/Industrial property as no contamination constraint was identified in the subject site.

Signatures :

Brano Nwokolo

Bruno Nwokolo B.Sc., M.Sc. LAA Environmental Consultant

Peter Taylor BSC. MEIANZ CIAG LAA Environment and Resource Consultant

SMK Consultants

Page 16 of 25

Preliminary Site Investigation

10 Limitations

This report is based on observation at the time of the investigation and the history of the site available to the authors. The conclusions and recommendations are based on the scope of works adopted, the method presented in this report, and the results of laboratory analysis undertaken for this investigation.

Council Meeting Annexures	11 December 2
4 Back Gular Road Coonamble NSW	Preliminary Site Investigation
11 Bibliography	
 Bibliography Ambient water quality criteria for ammonia—1984. EPA-44 Standard Division, US Environmental Protection Agency, Wa Australian Standard (AS 4482.1) – Guide to the Investigation Potentially Contaminated Soil, Part 2: Non-volatile and Sem Australian Standard (AS 4964) Method for the Qualitative Io Samples (2004). Australian Standard 4482.2, (1999) Guide to the sampling a contaminated soil Part 2: Volatile substances. Australian Water Quality Guidelines for Fresh and Marine V Management Strategy November 1992. Contaminated Sites – Guidelines for the NSW Site Auditor S Department of Urban Affairs and Planning, NSW Environme Managing Land Contamination – Planning Guidelines – SEPI 1998. Environment Protection Authority Sampling design part 1 – Guidelines 2022 Environment Protection Authority Sampling design part 2 – Land Guidelines 2022 Health based soil investigation levels, National Environment National Environmental Protection Council (NEPC) – Nation (Assessment of Site Contamination) Amendment Measure (NEPM Appendix 1 – The Derivation of S for Metals and Inor NEPM Schedule B1 – Guideline on Investigation Levels for S NEPM Schedule B2 – Guideline on Site Characterisation, 20 NEPM Schedule B7 – Guideline on Derivation of Health – Ba NSW EPA, Guidelines for Consultants Reporting on Contamin Management Act, 1997. NSW EPA, Sampling Design Guidelines, 1995. NSW EPA, Sampling Design Guidelines Part 1: Classifying Protection of the Environment Operations (Waste) Regulati Protection of the Environment Operations (Waste) Regulati SafeWork NSW Code of Practice, How to Safely Remove Asl SafeWork NSW Code of Practice, How to Safely Remove Asl SafeWork NSW Code of Practice, How to Safely Remove Asl SafeWork NSW Code of Practice, How to Safely Remove Asl SafeWork NSW Code of Practice, How to Safely Remove Asl SafeWork NSW, Managing Asbestos in o	ashington D.C. 1986. n and Sampling of Sites with ni-volatile compounds (2005). dentification of Asbestos in Bulk nd investigation of potentially Vaters: National Water Quality Scheme – NSW EPA 1998 ental Protection Authority, P 55 – Remediation of Land, <i>Application: Contaminated Land</i> <i>Interpretation Contaminated</i> tal Health Forum (NEHF), 1999 al Environment Protection (NEPM), (2013). ganics, 2013. ioil and Groundwater, 2013. 13. ased Investigation Levels, 2013. ' the NSW Site Auditor Scheme, inated Sites, 2020. under Contaminated Land g Waste, 2014. ion (NSW EPA 2014) ions, 2005. rol Asbestos in the Workplace, bestos, 2016. the Investigation and Sampling of tile and Semi-Volatile

SMK Consultants

Page 18 of 25

54	Back Gular Road Coonamble NSW Preliminary Site Investigation
A	ppendix 1 – Standard Sampling Procedure
SN	MK Consultants - Soil Sampling, Storage, Transport and Laboratory Procedures
1.	 Preparation of Equipment - All equipment to be utilised for the excavation, collection and storage of field samples is to be cleaned before entering the investigation site. Onsite Sampling – All equipment used for sample collection and excavation is to be cleaned between sampling actions. Cleaning is to be done using clean water and cleaning equipment to be dried before the next sampling action to ensure that all soil and water are removed from the sampling implement. Field Observations – The sampler is to record the date of sampling, location of sampling, conditions of sampling (weather), observation of the condition of soil, odours, potential contamination, level, and type of contamination. Sampling Order – Where it is envisaged that parts of the investigation area are more contaminated than other parts, the less contaminated areas are to be sampled before contaminated areas.
2.	 Sample Storage All samples are to be placed in cold storage (esky, fridge) and chilled to approximately 3-4 C⁰ as soon as practicable.
3.	• All samples are to be documented and forwarded to the selected laboratory as soon as practicable.
5.	 Chain of Custody forms are to be prepared for inclusion with samples for Transport. Forms are to include project reference, Client, date of sampling, a listing of laboratory testing to be done on each sample, sample container description, date of transport, and condition of samples at the time of despatch.
	• Laboratory to be advised by fax/email of pending arrival date for samples and type of testing to be done. (E.g. Forward a copy of the COC form)
	• Samples are to be securely packed in an esky with sufficient ice to maintain the sample temperature at the required level until received by the Laboratory.
	• Courier to be contacted for pick-up of samples at the latest possible time.
	 Laboratory Analysis The laboratory is to prepare a response COC to indicate that samples were delivered in suitable condition to maintain the integrity of samples, a list of testing required was received and the expected date for issue of results. The Laboratory is to undertake the required and documented QC/QA procedures as set out by the National Association of Testing Authorities (NATA) Where the Laboratory has its procedures, these procedures are to be documented and noted on the test results. Laboratory to maintain their appropriate system of internal check samples, duplicates, and external laboratory comparisons.
5.	1
	 Field observations are to be correlated with laboratory results. Where a laboratory result does not correlate with a field observation, the investigation must consider re-sampling the site to provide additional evidence to determine whether the contamination is present.
6.	 Laboratory Duplication Requirements Laboratory duplications are required during a detailed site investigation where the risk of contamination and the potential consequences of contamination are considered as significant to human health or the environment, or where the laboratory operates this procedure as part of standard quality assurance management practices. Duplications are to be in two forms when it is determined that duplications are required. Field duplications are to be undertaken at a rate of one sample per 10 field samples. The field duplicate preparation involves obtaining sufficient sample material from the randomly selected point to prepare two samples. The duplicate is to be identified with a reference known to the sampler to ensure that the laboratory is unaware of the field duplicate identification or reference. The duplicate sample is to be evaluated for the same parameters as the original sample and then results are to be compared once laboratory results are provided. The scientist/sampler is then required to assess the results for the duplicated sample to determine variations in laboratory results. If a significant variation is noted, the laboratory should be advised to enable retesting of the sample to determine whether the results are correct or whether procedural errors have occurred in the laboratory. Laboratory duplicates and external duplicates to be determined by the Laboratories QC/QA system. Laboratory to the duplicate is the interval duplicates of the duplicates to be determined by the Laboratories QC/QA system. Laboratory to the duplicate is duplicates to be determined by the Laboratories QC/QA system. Laboratory to the duplicates to be determined by the Laboratories QC/QA system. Laboratory to the duplicates to be determined by the Laboratories QC/QA system. Laboratory to the duplicates and external duplicates to be determined by the Laboratories QC/QA system.
	be advised of duplicate requirements before submission of samples.

SMK Consultants

Page 19 of 25



lar Road Coonambl	e NSW Preliminary Site Investigation
Page Work Order Client Project	2 of 6 ES2414383 SMK CONSULTANTS PTY LTD Old Sheep Yards-54 Back Gutar Road Coonamble NSW 2829
General Com	ments
	edures used by ALS have been developed from established internationally recognised procedures such as those published by the USEPA, APHA, AS and NEPM. In house developed procedures are often at the dient request.
	mination has been performed, results are reported on a dry weight basis.
Where a reported les	s than (<) result is higher than the LOR, this may be due to primary sample extractidigestate dilution and/or insufficient sample for analysis.
Where the LOR of a	eported result differs from standard LOR, this may be due to high moisture content, insufficient sample (reduced weight employed) or matrix interference.
purposes.	nformation is not provided by the client, sampling dates are shown without a time component. In these instances, the time component has been assumed by the laboratory for processing
	ired to meet compliance limits the associated uncertainty must be considered. Refer to the ALS Contract for details.
LOR A-T	Number - CAS registry number from database maintained by Chemical Abstracts Services. The Chemical Abstracts Service is a division of the American Chemical Society Limit of reporting is result is computed from individual analyte detections at or above the level of reporting LS is not NATA accredited for these tests.
	dicates an estimated value. ported, Total Chloridane (sum) is the sum of the reported concentrations of cis-Chloridane and trans-Chloridane at or above the LOR.
	ported, Total OCP is the sum of the reported concentrations of all Organochiorine Pesticides at or above LOR.

Work Order o	3 of 6 ES2414383 SMK CONSULTANTS PTY LTD Old Sheep Yards-54 Back Gular Road	I Coonamb	ole NSW 2829					ALS
Analytical Results				A 14.40		_		
Sub-Matrix: SOIL (Matrix: SOIL)		_	Sample ID	24-166-1 North-top and subsoil	24-166-2 West-top and subsoil	-45		-
Compound	CAS Number	Sampl. LOR	ing date / time Unit	30-Apr-2024 00:00 ES2414383-001	30-Apr-2024 00:00 ES2414383-002			
EA002: pH 1:5 (Soils)		_		Result	Result	-		-
pH Value		0.1	pH Unit	7.2	7.8			
EA010: Conductivity (1:	5)				a second as a second as			
Electrical Conductivity		1	µS/cm	58	91	-	-	-
EA055: Moisture Conten	t (Dried @ 105-110°C)							
Moisture Content		1.0	%	5.8	7.7	×	-	
EG005(ED093)T: Total M	etals by ICP-AES							-
Arsenic	7440-38-2	5	mg/kg	<5	<5	-	-	-
Cadmium	7440-43-9	t,	mg/kg	<1	<1	-		-
Chromium	7440-47-3	2	mg/kg	9	15	-	-	
Copper	7440-50-8	5	mg/kg	7	10			()
Lead	7439-92-1	5	mg/kg	<5	<5			*++
Nickel	7440-02-0	2	mg/kg	11	17	- -	-	200
Zinc	7440-86-8	5	mg/kg	25	33		-	
EG035T: Total Recovera								-
Mercury	7439-97-6	0.1	mg/kg	<0.1	<0.1	-		
EP068A: Organochloring								
alpha-BHC	319-84-6	0.05	mg/kg	<0.05	<0.05			
Hexachlorobenzene (HC		0.05	mg/kg	<0.05	<0.05	-	-	
beta-BHC	319-85-7	D.05	mg/kg	<0.05	<0.05	-	-	-
gamma-BHC	58-89-9	0.05	mg/kg	<0.05	<0.05	-		-
delta-BHC	319-86-8	D.05	mg/kg	<0.05	<0.05		-	
Heptachlor	76-44-8	0.05	mg/kg	<0.05	<0.05			
Aldrin	309-00-2	0.05	mg/kg	<0.05	<0.05	-	-	-
Heptachlor epoxide	1024-57-3	0.05	mg/kg	<0.05	<0.05	- -)
* Total Chlordane (sum)		0.05	mg/kg	<0.05	<0.05	-		-
trans-Chlordane	5103-74-2	0.05	mg/kg	<0.05	<0.05			1
alpha-Endosulfan	959-98-8	0.05	mg/kg	<0.05	<0.05		-	

		Coonamb	le NSW 2829				ALS
Analytical Results							
Sub-Matrix: SOIL (Matrix: SOIL)			Sample ID	24-166-1 North-top and subsoil	24-166-2 West-top and subsoil	 	
(Sampli	ng date / time	30-Apr-2024 00:00	30-Apr-2024 00:00	 	
Compound	CAS Number	LOR	Unit	ES2414383-001	E\$2414383-002	 	
				Result	Result	 	
EP068A: Organochlorine Pest cis-Chlordane		0.05	mg/kg	<0.05	<0.05		
	5103-71-9	0.05		<0.05	<0.05	 	
Dieldrin 4.4`-DDE	60-57-1	0.05	mg/kg	<0.05	<0.05	 	
4.4 -DDE Endrin	72-55-9		mg/kg	<0.05	<0.05	 	
	72-20-8	0.05	mg/kg	<0.05	<0.05	 	
beta-Endosulfan	33213-65-9	0.05	mg/kg	<0.05	<0.05		
Endosulfan (sum)	115-29-7		mg/kg			 	
4.4`-DDD	72-54-8	0.05	mg/kg	<0.05	<0.05	 	
Endrin aldehyde	7421-93-4	0.05	mg/kg	<0.05	<0.05	 	
Endosulfan sulfate	1031-07-8	0.05	mg/kg	<0.05	<0.05	 	
4.4`-DDT	50-29-3	0.2	mg/kg	<0.2	<0.2	 	
Endrin ketone	53494-70-5	0.05	mg/kg	<0.05	<0.05	 	
Methoxychlor	72-43-5	0.2	mg/kg	<0.2	<0.2	 	
Sum of Aldrin + Dieldrin	309-00-2/60-57-1	0.05	mg/kg	<0.05	<0.05	 	
^ Sum of DDD + DDE + DDT	72-54-8/72-55-9/5 0-2	0.05	mg/kg	<0.05	<0.05	 	
EP068B: Organophosphorus	Pesticides (OP)						
Dichlorvos	62-73-7	0.05	mg/kg	<0.05	<0.05	 	
Demeton-S-methyl	919-86-8	0.05	mg/kg	<0.05	<0.05	 	
Monocrotophos	6923-22-4	0.2	mg/kg	<0.2	<0.2	 	
Dimethoate	60-51-5	0.05	mg/kg	<0.05	<0.05	 	
Diazinon	333-41-5	0.05	mg/kg	<0.05	<0.05	 	
Chlorpyrifos-methyl	5598-13-0	0.05	mg/kg	<0.05	<0.05	 	
Parathion-methyl	298-00-0	0.2	mg/kg	<0.2	<0.2	 	
Malathion	121-75-5	0.05	mg/kg	<0.05	<0.05	 	
Fenthion	55-38-9	0.05	mg/kg	<0.05	<0.05	 	
Chlorpyrifos	2921-88-2	0.05	mg/kg	<0.05	<0.05	 	
Parathion	56-38-2	0.2	mg/kg	<0.2	<0.2	 	

Sub-Matrix: SOIL (Matrix: SOIL)			Sample ID	24-166-1 North-top and subsoil	24-166-2 West-top and subsoil	***		
A COLOR MALE		Sampli	ng date / time	30-Apr-2024 00:00	30-Apr-2024 00:00	-		
Compound	CAS Number	LOR	Unit	ES2414383-001	E\$2414383-002			
ED409D O		_	_	Result	Result	<u> </u>	-	(H)
EP068B: Organophosphorus I Pirimphos-ethyl	Pesticides (OP) - Continued 23505-41-1	0.05	mg/kg	<0.05	<0.05			
Chlorfenvinphos	470-90-6	0.05	mg/kg	<0.05	<0.05		-	_
Bromophos-ethyl	4824-78-6	0.05	mg/kg	<0.05	<0.05			_
Fenamiphos	22224-92-8	0.05	mg/kg	<0.05	<0.05			- 1
Prothiofos	34643-46-4	0.05	mg/kg	<0.05	<0.05			
Ethion	563-12-2	0.05	mg/kg	<0.05	<0.05	-		-
Carbophenothion	786-19-6	0.05	mg/kg	<0.05	<0.05			-
Azinphos Methyl	86-50-0	0.05	mg/kg	<0.05	<0.05			2 40
EP068S: Organochlorine Pest	icide Surrogate							
Dibromo-DDE	21655-73-2	0.05	96	115	109	-		
EP068T: Organophosphorus F				i ba				
DEF	78-48-8	0.05	96	102	89.0		-	

Back Gular Road Coonami	ole NSW				Preliminary Site Investigation	
Page Work Order Cilent Project	6 of 6 E02414383 SMK CONSULTANTS PTY Old Sheep Yards-54 Back Guia		e NSW 2829			
Surrogate (Control Limits					
Sub-Matrix: SOIL			Recovery L			
Compound EP058S: Organ	nochlorine Pesticide Surrogate	CAS Number	Low	High	1	
Dibromo-DDE		21655-73-2	49	147		
EP068T: Organ DEF	iophosphorus Pesticide Surrogate	76-48-8	35	143		
UL I		10-40-0		145		

Appendix B Current Maps

